

This work is on a Creative Commons Attribution 4.0 International (CC BY 4.0) International license, <https://creativecommons.org/licenses/by/4.0/>. Access to this work was provided by the University of Maryland, Baltimore County (UMBC) ScholarWorks@UMBC digital repository on the Maryland Shared Open Access (MD-SOAR) platform.

Please provide feedback

Please support the ScholarWorks@UMBC repository by emailing scholarworks-group@umbc.edu and telling us

what having access to this work means to you and why it's important to you. Thank you.

A VIRTUAL EVENT

5 DAYS OF STEM CELLS

Connect. Discover. Advance.

Join us for the world's leading virtual stem cell event.

gibco

Stay on the leading edge of stem cell research

The Gibco™ 5 Days of Stem Cells virtual event connects you to the latest stem cell techniques, research breakthroughs, and esteemed scientists from around the world—all from the comfort of anywhere

We'll share developments, discoveries, and cutting-edge content connected to a wide variety of stem cell applications, including disease modeling, cell and gene therapy, 3D modeling, and much more.

The 5-day virtual agenda is packed full of incredible insights in the form of:


- Leading scientific presentations from thought leaders around the world
- Behind-the-scenes virtual training demos
- Scientific poster sessions
- Hundreds of key stem cell tools and resources
- A global network of researchers including our stem cell experts and technical support

It's all happening October 12–16, 2020.



Register for free at thermofisher.com/5daysofstemcells

ThermoFisher
SCIENTIFIC



COMMUNICATION TO THE EDITOR

Analytical solution for a hybrid Logistic-Monod cell growth model in batch and continuous stirred tank reactor culture

Peng Xu

Department of Chemical, Biochemical, and Environmental Engineering, University of Maryland, Baltimore, Maryland

Correspondence

Peng Xu, Department of Chemical, Biochemical, and Environmental Engineering, University of Maryland, Baltimore, MD 21250.
Email: pengxu@umbc.edu

Funding information

National Science Foundation,
Grant/Award Number: 1805139; Bill and Melinda Gates Foundation,
Grant/Award Number: OPP1188443

Abstract

Monod and Logistic growth models have been widely used as basic equations to describe cell growth in bioprocess engineering. In the case of the Monod equation, the specific growth rate is governed by a limiting nutrient, with the mathematical form similar to the Michaelis–Menten equation. In the case of the Logistic equation, the specific growth rate is determined by the carrying capacity of the system, which could be growth-inhibiting factors (i.e., toxic chemical accumulation) other than the nutrient level. Both equations have been found valuable to guide us build unstructured kinetic models to analyze the fermentation process and understand cell physiology. In this work, we present a hybrid Logistic-Monod growth model, which accounts for multiple growth-dependent factors including both the limiting nutrient and the carrying capacity of the system. Coupled with substrate consumption and yield coefficient, we present the analytical solutions for this hybrid Logistic-Monod model in both batch and continuous stirred tank reactor (CSTR) culture. Under high biomass yield ($Y_{x/s}$) conditions, the analytical solution for this hybrid model is approaching to the Logistic equation; under low biomass yield condition, the analytical solution for this hybrid model converges to the Monod equation. This hybrid Logistic-Monod equation represents the cell growth transition from substrate-limiting condition to growth-inhibiting condition, which could be adopted to accurately describe the multi-phases of cell growth and may facilitate kinetic model construction, bioprocess optimization, and scale-up in industrial biotechnology.

KEYWORDS

analytical solution, batch and CSTR culture, cell growth, logistic growth, monod equation, hybrid model

1 | INTRODUCTION

In 1949, French microbiologist Dr. Jacques Monod (who was also a Nobel Laureate in 1965, best known for his discovery of Lac operon), provided a quantitative description between bacterial growth rate and the concentration of a limiting substrate (glucose; Monod, 1949).

This equation (Equation (1)) takes the mathematical form of Michaelis–Menten equation, where the substrate saturation constant (K_s) and the maximal specific cell growth rate (μ_{\max}) could be graphically determined by the Lineweaver–Burk double-reciprocal plot (Lineweaver & Burk, 1934). Under limiting nutrient conditions, ($S \ll K_s$), cell growth follows first order kinetics and the specific growth

This is an open access article under the terms of the Creative Commons Attribution License, which permits use, distribution and reproduction in any medium, provided the original work is properly cited.

© 2019 The Authors. *Biotechnology and Bioengineering* published by Wiley Periodicals, Inc.

rate is proportional to the nutrient level. Under unlimited nutrient conditions ($S \rightarrow +\infty$), cells could reach their maximal growth potential (the cell is therefore saturated by the substrate) and follow zeroth-order kinetics. The specific growth rate follows a monotonically increasing pattern as we increase the concentration of the limiting nutrient (S).

The Logistic equation (Equation (2)), was first introduced by the UK sociologist Thomas Malthus to describe the “the law of population growth” at the end of 18th century. This model later was formulated and derived by the Belgian mathematician Pierre François Verhulst to describe the self-limiting growth of a biological population in 1838. With little self-limiting factor ($X \rightarrow 0$), the population attains the maximal growth rate (μ_{\max}). As the cell growth, the population starts inhibiting themselves (could be considered as a negative auto-regulation loop). With sufficient self-limiting factors ($X \rightarrow X_m$), the population reaches the carrying capacity of the system and the growth rate approaches to zero. The specific growth rate follows a linearly decreasing pattern as the cell population (X) increases.

Both Monod and Logistic model have been used extensively to analyze the fermentation process and study microbial consortia interactions. For example, an expanded form of the Monod equation was proposed to account for product, cell, and substrate inhibitions (Han & Levenspiel, 1988; Levenspiel, 1980; Luong, 1987). When the Monod equation was coupled with the Luedeking–Piret equation (Robert Luedeking, 1959), analytical solutions for cell growth, substrate consumption, and product formation could be derived (Garnier & Gaillet, 2015). A square-root boundary between cell growth rate and biomass yield has been proposed (Wong, Tran, & Liao, 2009). Coupled Monod equations were applied to describe the complicated predator-prey (oscillatory) relationship between *Dictyostelium discoideum* and *Escherichia coli* in Chemostat (Tsuchiya, Drake, Jost, & Fredrickson, 1972). Much earlier than the Monod equation, the

Logistic growth was used by the American biophysicist Alfred J. Lotka and the Italian mathematician Vito Volterra to describe the famous Lotka–Volterra predator-prey ecological model (Lotka, 1926; Volterra, 1926). More interestingly, the solutions of the discrete Logistic growth model were elegantly analyzed by the Australian ecologist Robert May (Baron May of Oxford) in the early 1970s. It was discovered that complex dynamic behaviors could arise from this simple Logistic equation, ranging from stable points to bifurcating stable cycles, to chaotic fluctuations, all depending on the initial parameter conditions (May, 1976). Both models benefit us to analyze the microbial process and explore unknown biological phenomena.

To account for both substrate-limiting and self-inhibiting factors, herein we propose a hybrid Logistic-Monod model (Equation (3)) by simply multiplying the Monod equation with the self-inhibiting factor ($1 - X/X_m$). We believe this model could better describe the transition of cell growth from substrate-limiting phases to self-inhibiting phases. Analytical solutions for this hybrid model will be derived for both batch and continuous stirred tank reactor (CSTR) cultivation mode in the following section.

We will first look at the analytical solution for the Monod equation. By coupling Monod equation (Equation (1)) with substrate consumption rate (Equation (4)) and yield coefficient ($Y_{x/s}$), the implicit form of the analytical solution for cell growth (X , Equation (5)) and substrate (S , Equation (6)) could be easily solved by separation of variables or Laplace transformation. A typical Monod-type kinetics was plotted for batch culture (Figure 1a). It should be noted that the initial conditions are prescribed as $S = S_0$ and $X = X_0$ at the beginning of cultivation ($t = 0$).

In the case for Logistic model, we could also arrive the analytical solutions for cell growth (X , Equation (7)) and substrate (S , Equation (8)) by separation of variables or Laplace transformation, when the Logistic equation (Equation (2)) is coupled with

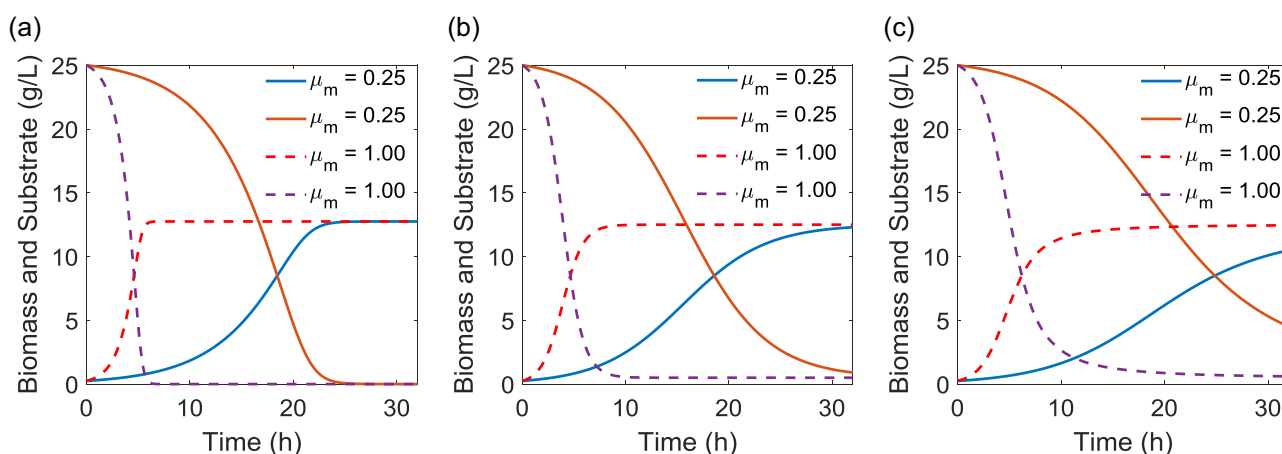


FIGURE 1 Analytical solutions for three growth models in batch culture. (a) Monod growth model; (b) Logistic growth model; and (c) the hybrid Logistic-Monod growth model. All the three models have the same parameter settings ($X_m = 12.5$ g/L; $Y_{x/s} = 0.5$ g/g; $K_S = 4$ g/L; $S_0 = 25$ g/L; and $X_0 = 0.25$ g/L) except for μ_m . The dotted line represents high growth potential (μ_m); and the solid line represents low growth potential (μ_m) [Color figure can be viewed at wileyonlinelibrary.com]

substrate consumption kinetics (Equation (4)). It should be noted that cell growth is independent of substrate consumption in the Logistic model, but the substrate will deplete proportionally with cell growth (Figure 1b). Due to the simplicity of the Logistic equation, we could arrive at the explicit solution for cell growth (X) and substrate (S).

Similarly, by coupling Equations (3) with (4), the implicit solutions for the hybrid Logistic-Monod equations (Equation (3)) could be derived analytically with the aid of the symbolic computation package of MATLAB. This hybrid Logistic-Monod model (Equation (3)) retains the elementary differential equation norm and should be solved analytically by either separation of variables or Laplace transformation, despite the derivation process will be trivial. The exact solution for cell growth (X , Equation (9)) and substrate (S , Equation (10)) takes a much-complicated form, due to the fact that this hybrid model accounts for both nutrient-limiting factors (K_s) and self-inhibiting factors (X_m). Cell growth and substrate consumption take the sigmoidal pattern (Figure 1c), and the biomass formation and substrate depletion are approaching to the Monod model in the short-time regime (which is a nutrient-limiting phase), but shift toward the Logistic model in the long-time regime (which is a self-inhibiting phase).

We next will explore the steady-state solutions of three growth models in CSTR culture. Based on mass balance and the substrate concentration in the feeding stream (S_F), we could list the mass balance for cell growth (Equation (11)) and substrate consumption (Equation (12)). When the CSTR mass balance equations (Equations (11) and (12)) are coupled with the Monod growth kinetics (Equation (1)), it is easy to arrive the steady-state substrate and cell concentration in the CSTR (Equations (13) and (14)), which has been widely taught in Biochemical engineering or Bioprocess engineering textbooks. As the dilution rate increases, the substrate concentration increases with decreasing cell

concentration at the outlet flow of the CSTR (Figure 2a). Similarly, when the mass balance equations (Equations (11) and (12)) are coupled with the Logistic growth kinetics (Equation (2)), the steady-state solutions for substrate and biomass could be derived analytically (Equations (15) and (16)). As the dilution rate increases, the substrate concentration linearly increases accompanying with proportionally decreased cell concentration at the outlet flow of the CSTR (Figure 2b). Finally, for the hybrid Logistic-Monod model, we could also derive the steady-state solutions for the substrate and biomass concentration (Equations (17) and (18), Figure 2c), when the CSTR mass balance equations (Equations (11) and (12)) are coupled with the hybrid Logistic-Monod model (Equation (3)). Plotting all three models together (Figure 2), it is clear that the solution for the hybrid Logistic-Monod model (Figure 2c) is approaching to the Monod model (Figure 2a) under low-biomass-yield ($Y_{x/s} = 0.3$ g/g) regime, indicating a nutrient-limiting condition; and the steady-state solution (Figure 2c) will shift toward the Logistic model (Figure 2b) under high-biomass-yield ($Y_{x/s} = 0.8$ g/g) regime, indicating a self-inhibiting condition. In practical, the maximal cell density X_m should take a value below $S_0 Y_{x/s}$ ($X_m \leq S_0 Y_{x/s}$ or $X_m \leq S_F Y_{x/s}$) for both the batch and CSTR culture, assuming that all the substrate could be converted to biomass. When biomass is the only product, the optimal dilution rate (D_{opt}) and the washout dilution rate (D_w) could also be analytically derived. Operation under D_{opt} will maximize biomass productivity ($P = DX$), and D_w is the maximal dilution rate that engineer could possibly run the CSTR system (biomass will be washed out under D_w).

Taken together, this hybrid Logistic-Monod model represents cellular physiology transition from nutrient-limiting conditions to self-inhibiting conditions. It expands the classical Monod and Logistic growth model, and should find broad applications to analyze the fermentation process (Xu, Qiao, & Stephanopoulos, 2017) and study

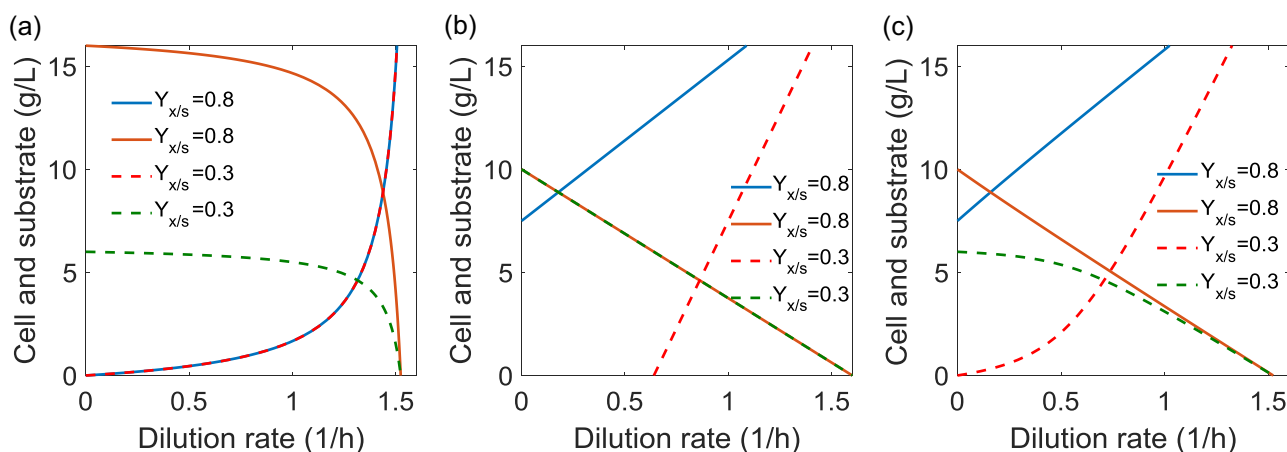


FIGURE 2 Analytical solutions for three growth models in CSTR culture. (a) Monod growth model; (b) Logistic growth model; and (c) the hybrid Logistic-Monod growth model. All the three models have the same parameter settings ($\mu_m = 1.6 \text{ hr}^{-1}$; $X_m = 10 \text{ g/L}$; $K_s = 1 \text{ g/L}$; and $S_F = 20 \text{ g/L}$) except for $Y_{x/s}$. The dotted line represents the low-biomass-yield ($Y_{x/s}$) regime, and the solid line represents a high-biomass-yield regime. In Figure 2c, the hybrid Logistic-Monod model captures the feature for both nutrient-limited conditions (qualitatively similar to the dotted lines that represent a typical Monod growth as shown in Figure 2a) and growth-inhibited conditions (qualitatively similar to the solid lines that represent a typical Logistic growth as shown in Figure 2b) [Color figure can be viewed at wileyonlinelibrary.com]

TABLE 1 List of equations and solutions for Logistic-Monod growth in batch culture

Equations and solutions for Logistic-Monod growth in batch culture

$$\frac{1}{X} \frac{dX}{dt} = \mu = \frac{\mu_m S}{K_S + S} \quad (1)$$

$$\frac{1}{X} \frac{dX}{dt} = \mu = \mu_m \left(1 - \frac{X}{X_m}\right) \quad (2)$$

$$\frac{1}{X} \frac{dX}{dt} = \mu = \mu_m \left(\frac{S}{K_S + S}\right) \left(1 - \frac{X}{X_m}\right) \quad (3)$$

$$\frac{dS}{dt} = -\frac{1}{Y_{X/S}} \frac{dX}{dt} = -\frac{\mu X}{Y_{X/S}} \quad (4)$$

$$\ln\left(\frac{X}{X_0}\right) = \mu_m t + \frac{K_S Y_{X/S}}{X_0 + S_0 Y_{X/S}} \ln\left(\frac{X_0(X_0 - X + S_0 Y_{X/S})}{S_0 X Y_{X/S}}\right) \quad (5)$$

$$S = \left\{ S_0 + \frac{X_0 - z}{Y_{X/S}} \mid z \in \text{solve} \left(\ln\left(\frac{X}{X_0}\right) = \mu_m t + \frac{K_S Y_{X/S}}{X_0 + S_0 Y_{X/S}} \ln\left(\frac{X_0(X_0 - X + S_0 Y_{X/S})}{S_0 X Y_{X/S}}\right), X \right) \right\} \quad (6)$$

$$X = \frac{X_0 X_m e^{\mu_m t}}{X_m - X_0 + X_0 e^{\mu_m t}} \quad (7)$$

$$S = \frac{X_0 X_m - X_0^2 + X_0^2 e^{\mu_m t} - S_0 X_0 Y_{X/S} + S_0 X_m Y_{X/S} - X_0 X_m e^{\mu_m t} + S_0 X_0 Y_{X/S} e^{\mu_m t}}{Y_{X/S} (X_m - X_0 + X_0 e^{\mu_m t})} \quad (8)$$

$$\begin{aligned} & \ln\left(\frac{X}{X_0}\right) \left(\frac{1}{X_m} + \frac{K_S Y_{X/S}}{X_0 X_m + S_0 X_m Y_{X/S}} \right) + \ln\left(\frac{X_0 - X_m}{X - X_m}\right) \left(\frac{1}{X_m} + \frac{K_S Y_{X/S}}{X_0 X_m - X_m^2 + S_0 X_m Y_{X/S}} \right) \\ & + \frac{K_S Y_{X/S} \ln\left(\frac{X - X_0 - S_0 Y_{X/S}}{-S_0 Y_{X/S}}\right)}{S_0^2 Y_{X/S}^2 + 2 S_0 X_0 Y_{X/S} - X_m S_0 Y_{X/S} + X_0^2 - X_m X_0} = \frac{\mu_m t}{X_m} \end{aligned} \quad (9)$$

$$\begin{aligned} & \frac{K_S \ln\left(\frac{S}{S_0}\right)}{S_0^2 Y_{X/S}^2 + 2 S_0 X_0 Y_{X/S} - X_m S_0 Y_{X/S} + X_0^2 - X_m X_0} + \frac{(X_0 - X_m + Y_{X/S}(K_S + S_0))}{-X_m^2 Y_{X/S} + S_0 X_m Y_{X/S}^2 + X_0 X_m Y_{X/S}} \ln\left(\frac{X_0 - X_m}{X_0 - X_m - S Y_{X/S} + S_0 Y_{X/S}}\right) \\ & + \frac{(X_0 + Y_{X/S}(K_S + S_0))}{S_0 X_m Y_{X/S}^2 + X_0 X_m Y_{X/S}} \ln\left(\frac{X_0 - S Y_{X/S} + S_0 Y_{X/S}}{X_0}\right) = \frac{\mu_m t}{X_m Y_{X/S}} \end{aligned} \quad (10)$$

TABLE 2 List of equations and solutions for Logistic-Monod growth in CSTR culture

Equations and steady state solutions for Logistic-Monod growth in CSTR culture

$$\frac{dX}{dt} = \mu X - D X = 0 \quad (11)$$

$$\frac{dS}{dt} = D(S_F - S) - \frac{\mu X}{Y_{X/S}} = 0 \quad (12)$$

$$S = \frac{K_S D}{\mu_m - D} \quad (13)$$

$$X = Y_{X/S} \left(S_F - \frac{K_S D}{\mu_m - D} \right) \quad (14)$$

$$S = \frac{D X_m - X_m \mu_m + S_F Y_{X/S} \mu_m}{Y_{X/S} \mu_m} \quad (15)$$

$$X = \frac{X_m \mu_m - D X_m}{\mu_m} \quad (16)$$

$$S = \frac{\sqrt{\left((D - \mu_m) X_m + S_F Y_{X/S} \mu_m \right)^2 + 4 K_S D X_m Y_{X/S} \mu_m} - X_m \mu_m + D X_m + S_F Y_{X/S} \mu_m}{2 Y_{X/S} \mu_m} \quad (17)$$

$$X = - \frac{\sqrt{\left((D - \mu_m) X_m + S_F Y_{X/S} \mu_m \right)^2 + 4 K_S D X_m Y_{X/S} \mu_m} - X_m \mu_m + D X_m - S_F Y_{X/S} \mu_m}{2 \mu_m} \quad (18)$$

Abbreviation: CSTR, continuous stirred tank reactor.

microbial consortia interactions. With the proposed Logistic-Monod equation, the product formation kinetics could also be solved, when the above models are coupled with the Gaden equation (Gaden, 1959). By introducing the carrying capacity concept into the classical Monod equation, this hybrid Logistic-Monod Model should also find applications in gene circuits engineering to study growth-dependent gene expression pattern (Aris et al., 2019) or burden effects that are related with gene overexpression (Ceroni, Algar, Stan, & Ellis, 2015; Ceroni et al., 2018). More important, we present the analytical solutions for this hybrid Logistic-Monod growth model in both batch and CSTR culture. These analytical solutions may be integrated with process control software (Shirsat et al., 2015; Zhang, Del Rio-Chanona, Petsagkourakis, & Wagner, 2019) to improve our prediction accuracy for both the bench-top or pilot-scale bioreactors and facilitate us to design more efficient microbial process for various industrial applications.

2 | COMPUTATIONAL METHODS

Matlab R2017b was used as the computational platform on a Windows 7 professional operation system. The CPU processor is Intel Core i3-6100 with 3.70 GHz. The installed memory (RAM) is 4.0 GHz. Matlab symbolic language package coupled with LaTeX makeup language were used to derive and output the solution. Matlab implicit function fplot was used to draw most of the solutions for Figure 1 and Figure 2. Matlab code has been compiled into a supplementary file, has been uploaded to the journal website (Table 1 and 2).

ACKNOWLEDGMENTS

Peng Xu would like to acknowledge the Bill and Melinda Gates Foundation (OPP1188443) and National Science Foundation under grant number 1805139 for financially supporting this project. Peng Xu would also like to thank the previous mentors that may allow himself to dive into the classical biochemical engineering arena.

CONFLICT OF INTEREST

The author declare that there are no conflict of interest.

ORCID

Peng Xu  <http://orcid.org/0000-0002-0999-8546>

REFERENCES

- Aris, H., Borhani, S., Cahn, D., O'Donnell, C., Tan, E., & Xu, P. (2019). Modeling transcriptional factor cross-talk to understand parabolic kinetics, bimodal gene expression and retroactivity in biosensor design. *Biochemical Engineering Journal*, 144, 209–216. <https://doi.org/10.1016/j.bej.2019.02.005>
- Ceroni, F., Algar, R., Stan, G. -B., & Ellis, T. (2015). Quantifying cellular capacity identifies gene expression designs with reduced burden. *Nature Methods*, 12(5), 415–418. <https://doi.org/10.1038/nmeth.3339>
- Ceroni, F., Boo, A., Furini, S., Gorochowski, T. E., Borkowski, O., Ladak, Y. N., ... Ellis, T. (2018). Burden-driven feedback control of gene expression. *Nature Methods*, 15(5), 387–393. <https://doi.org/10.1038/nmeth.4635>
- Gaden, E. L., Jr (1959). Fermentation process kinetics. *Journal of Biochemical and Microbiological Technology and Engineering*, 1(4), 413–429. <https://doi.org/10.1002/jbmt.390010407>
- Garnier, A., & Gaillot, B. (2015). Analytical solution of Luedeking–Piret equation for a batch fermentation obeying Monod growth kinetics. *Biotechnology and Bioengineering*, 112(12), 2468–2474. <https://doi.org/10.1002/bit.25669>
- Han, K., & Levenspiel, O. (1988). Extended monod kinetics for substrate, product, and cell inhibition. *Biotechnology and Bioengineering*, 32(4), 430–447. <https://doi.org/10.1002/bit.260320404>
- Levenspiel, O. (1980). The monod equation: A revisit and a generalization to product inhibition situations. *Biotechnology and Bioengineering*, 22(8), 1671–1687. <https://doi.org/10.1002/bit.260220810>

- Lineweaver, H., & Burk, D. (1934). The determination of enzyme dissociation constants. *Journal of the American Chemical Society*, 56(3), 658–666. <https://doi.org/10.1021/ja01318a036>
- Lotka, A. J. (1926). Elements of physical biology. *Science Progress in the Twentieth Century (1919-1933)*, 21(82), 341–343.
- Luong, J. H. (1987). Generalization of monod kinetics for analysis of growth data with substrate inhibition. *Biotechnology and Bioengineering*, 29(2), 242–248. <https://doi.org/10.1002/bit.260290215>
- May, R. M. (1976). Simple mathematical models with very complicated dynamics. *Nature*, 261(5560), 459–467. <https://doi.org/10.1038/261459a0>
- Monod, J. (1949). The growth of bacterial cultures. *Annual Review of Microbiology*, 3(1), 371–394. <https://doi.org/10.1146/annurev.mi.03.100149.002103>
- Robert Luedeking, E. L. P. (1959). A kinetic study of the lactic acid fermentation. *Journal of Biochemical and Microbiological Technology and Engineering*, 1(4), 393–412. <https://doi.org/10.1002/jbmt.390010406>
- Shirsat, N., Mohd, A., Whelan, J., English, N. J., Glennon, B., & Al-Rubeai, M. (2015). Revisiting Verhulst and Monod models: Analysis of batch and fed-batch cultures. *Cytotechnology*, 67(3), 515–530. <https://doi.org/10.1007/s10616-014-9712-5>
- Tsuchiya, H. M., Drake, J. F., Jost, J. L., & Fredrickson, A. G. (1972). Predator-prey interactions of *Dictyostelium discoideum* and *Escherichia coli* in continuous culture. *Journal of Bacteriology*, 110(3), 1147–1153.
- Volterra, V. (1926). Fluctuations in the abundance of a species considered mathematically¹. *Nature*, 118, 558–560. <https://doi.org/10.1038/118558a>
- Wong, W. W., Tran, L. M., & Liao, J. C. (2009). A hidden square-root boundary between growth rate and biomass yield. *Biotechnology and Bioengineering*, 102(1), 73–80. <https://doi.org/10.1002/bit.22046>
- Xu, P., Qiao, K., & Stephanopoulos, G. (2017). Engineering oxidative stress defense pathways to build a robust lipid production platform in *Yarrowia lipolytica*. *Biotechnology and Bioengineering*, 114(7), 1521–1530. <https://doi.org/10.1002/bit.26285>
- Zhang, D., Del Rio-Chanona, E. A., Petsagkourakis, P., & Wagner, J. (2019). Hybrid physics-based and data-driven modeling for bioprocess online simulation and optimization. *Biotechnology and Bioengineering*, 0(0), 2919–2930. <https://doi.org/10.1002/bit.27120>

SUPPORTING INFORMATION

Additional supporting information may be found online in the Supporting Information section.

How to cite this article: Xu P. Analytical solution for a hybrid Logistic-Monod cell growth model in batch and continuous stirred tank reactor culture. *Biotechnology and Bioengineering*. 2020;117:873–878. <https://doi.org/10.1002/bit.27230>