

This is the peer reviewed version of the following article: Ghosh, Indrajeet, Sreenivasan Ramasamy Ramamurthy, Avijoy Chakma, and Nirmalya Roy. "Sports Analytics Review: Artificial Intelligence Applications, Emerging Technologies, and Algorithmic Perspective." *WIREs Data Mining and Knowledge Discovery* 13, no. 5 (2023): e1496. <https://doi.org/10.1002/widm.1496>., which has been published in final form at <https://doi.org/10.1002/widm.1496>. This article may be used for non-commercial purposes in accordance with Wiley Terms and Conditions for Use of Self-Archived Versions. This article may not be enhanced, enriched or otherwise transformed into a derivative work, without express permission from Wiley or by statutory rights under applicable legislation. Copyright notices must not be removed, obscured or modified. The article must be linked to Wiley's version of record on Wiley Online Library and any embedding, framing or otherwise making available the article or pages thereof by third parties from platforms, services and websites other than Wiley Online Library must be prohibited.

Access to this work was provided by the University of Maryland, Baltimore County (UMBC) ScholarWorks@UMBC digital repository on the Maryland Shared Open Access (MD-SOAR) platform.

Please provide feedback

Please support the ScholarWorks@UMBC repository by emailing scholarworks-group@umbc.edu and telling us what having access to this work means to you and why it's important to you. Thank you.

Sports Analytics Review: AI Applications, Emerging Technologies and Algorithmic Perspective

Indrajeet Ghosh^{‡*1} | Sreenivasan Ramasamy
Ramamurthy² | Avijoy Chakma¹ | Nirmalya Roy^{*1}

¹Mobile Pervasive & Sensor Computing Lab
and Department of Information Systems,
University of Maryland Baltimore
County (UMBC), Baltimore, Maryland,
21250, USA

^{*}Center for Real-time Distributed Sensing
and Autonomy (CARDS), Baltimore,
Maryland, 21250, USA

²Department of Computer Science, Bowie
State University, Bowie, Maryland, 20715,
USA

Correspondence

[‡]Indrajeet Ghosh,
Mobile Pervasive & Sensor Computing Lab
and Department of Information Systems
University of Maryland Baltimore County
(UMBC), Baltimore, Maryland, 21250, USA
Email: indrajeetghosh@umbc.edu

Present address

Mobile Pervasive & Sensor Computing Lab
and Department of Information Systems,
University of Maryland Baltimore County
(UMBC), Baltimore, Maryland, 21250, USA

Funding information

NSF CAREER grant # 1750936, NSF REU
grant # 2050999 and U.S. Army grant #
W911NF2120076

The rapid and impromptu interest in the coupling of machine learning algorithms with wearable and contactless sensors aimed at tackling real-world problems warrants a pedagogical study to understand all the aspects of this research direction. Considering this aspect, this survey aims to review the state-of-the-art literature on machine learning algorithms, methodologies, and hypotheses adopted to solve the research problems & challenges in the domain of sports. First, we categorize this study into three main research fields: **sensors, computer vision, and wireless & mobile-based applications**. Then, for each of these fields, we thoroughly analyze the systems that are deployable for real-time sports analytics. Next, we meticulously discuss the learning algorithms (e.g., statistical learning, deep learning, reinforcement learning) that power those deployable systems while also comparing and contrasting the benefits of those learning methodologies. Finally, we highlight the possible future open-research opportunities and emerging technologies that could contribute to the domain of sports analytics.

KEYWORDS

Survey, Sports Analytics, Machine Learning, Data Mining, Reinforcement Learning, Augmented and Virtual Reality, Meta Learning, Zero-shot Learning

1 | INTRODUCTION

The sports analytics domain is evolving, and researchers are exploring novel applications and research problems. Recently, a study¹ shows that the global sports analytics market size was valued at USD 885 million in 2020 and also shows that it will increase at 22.3 % of the compound annual growth rate (CAGR) between 2021-2028 years. The article discusses that the management of the teams and players realized the significance of on/off-field data-streaming related to players' performance, game plan, injuries, training sessions, etc., which became a necessary part of the players' betterment and team management. **Sports analytics (SA)** is the training, collecting and investigation of analytical data and employing state-of-the-art data mining techniques to predict and determine the players' performance to determine their weaknesses and strengths in their game. Sports analytics has opened a vast spectrum of research problems and challenges, mainly covering real-time players'/team performance assessment Ghosh et al. (2022), 3D pose estimation Cai et al. (2019), game dynamics Ghosh et al. (2018), tactics, behavioral and psychological study of the players in the competitive environments Sheehan et al. (2022), etc. In Gerrard et al. (2014), the authors introduce and present an overall sports analytics framework which is comprised of four main components: analytic models, data management, information systems, and the decision maker. Data management includes procedures associated with verifying, acquiring and storing data. Analytic models include applying statistical and data mining techniques to acquired data. Information systems' aim is to extract and present the data and model inference results effectively, and decision-makers aim is to extract relevant and insightful information from the data and present it to the coaches, players, etc.

Sports can be defined as a collection of activities performed by an individual or a team that involves physical exertion and skills to compete against opponents. In a broad spectrum, sports can be classified into two categories: **indoor recreational sports** (badminton, snooker, chess, table tennis) and **outdoor recreational sports** (cricket, soccer, surfing). Many sports are similar in body pose, objective (to outplay their opponents) and style of play, such as tennis, badminton, etc. For instance, a badminton game requires more players' forearm strength, whereas a tennis game requires more arm strength. Furthermore, every sport has its unique game speed, requirements, dynamics, outcome, players' power exertion, etc. The uniqueness of each sport makes it difficult for researchers to capture and analyze those actions to develop generalized and robust data and knowledge-driven applications in the sports domain. In paper Shih (2017), the authors comprehensively discuss and highlight studies related to content-aware video analysis, which covers topics related to objects, context-oriented groups, actions, and events in sports. The authors provide a deeper interpretation of content-aware sports video and focus on video content analysis techniques applied in sportscasts from the perspectives of fundamentals. In contrast, we provide a holistic review of the sports analytics domain in this study. We provide application-specific fields along with applied ML techniques. We also discuss the recent trends, challenges and future directions in the sports analytics domain. Furthermore, in study Claudino et al. (2019) provides and enumerates a review of applied machine learning techniques in sports analytics. The motivation of the study is to provide a holistic review of the current state of the application-specific of applied AI/ML techniques in assessing the injury risk and predicting performance in team sports athletes. In another study Sheehan et al. (2022), discuss and enumerate a holistic analysis on quantifying technical, tactical, and physical characteristics by employing structural equation modelling (SEM). The study conducted a longitudinal case study design where teams' cooperative passing network, skill counts, spatiotemporal behaviours and physical loads are considered during Australian Football League seasons from 2016 to 2019.

Hypothetical development in AI/ML fields has contributed to information reasoning and knowledge-driven dependent algorithms to build scalable and robust decision-making systems. Integrating wearable and computer vision-

¹<https://www.grandviewresearch.com/industry-analysis/sports-analytics-market>

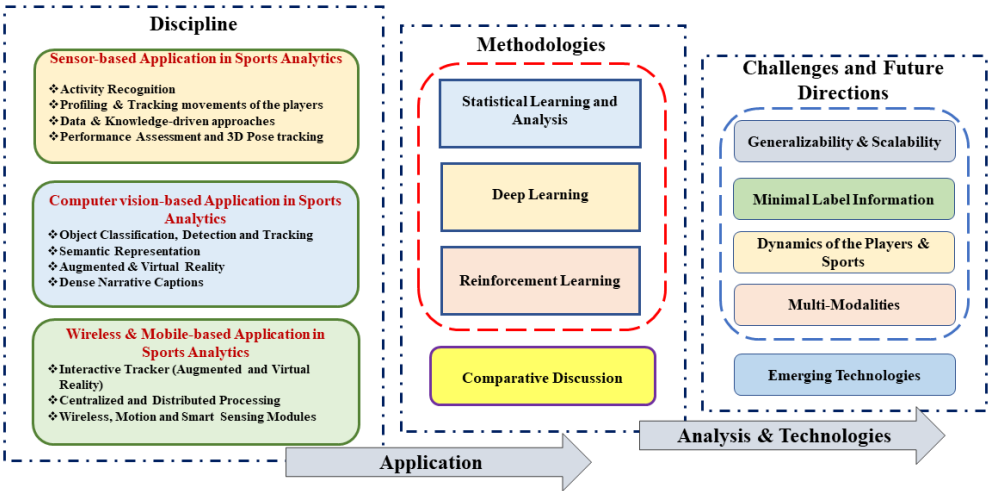


FIGURE 1 Scope and Taxonomies of the study

driven applications with data mining techniques contribute enormously to studying the players' performance, behaviour insights, posture, dynamics of the game, etc. Various state-of-the-art machine learning (ML) techniques have been applied to sensory and computer vision-based datasets to solve real-time sports analytics inference. Deep learning, reinforcement learning approaches, etc., have proven to be more effective than the classical statistical learning techniques in extracting knowledge and discovering, learning, and inferring data activities enumerate in Ghosh et al. (2020a); Chakma et al. (2020). The activities/shots can be defined as the player's micro-complex and non-periodicity limb movements, which eventually increases the complexity for real-time tracking models. *Sports analytics* covers a vast spectrum of diversified topics such as tracking & analyzing physical actions, performance, gameplay, physics dynamic-motions theories (initial/final momentum, circular motions, velocity), etc.

The motivation of this study is to meticulously explore the recent trends in AI-related applications for the sports analytics domain. We incorporated recent research advancements in sports analytics and covered about 10+ years of related works and progress in this field. The major contribution of this study is to enumerate and provide a holistic review of applied ML techniques along and recent trends along with the challenges in the sports analytics domain. Our study is one of the few studies covering three different application-specific disciplines and applied ML techniques and summarizes challenges and future directions across the sports analytics domain. Figure 1 provides a comprehensive pictorial view of the scope of taxonomies of this study. In addition, we enumerate recent research in application-specific disciplines such as sensor-based, computer-vision-based, and wireless & mobile-based applications. Furthermore, we highlight recent research problems and challenges faced during the development of the applications. Furthermore, we explore various methodologies & ML algorithms adopted by researchers to tackle real-time challenges, followed by a comparative analysis of each discipline in the SA domain. Lastly, we highlight potential challenges and research problems followed by prospective future directions in sports for AI researchers with a few novel and open-research directions. We are confident that this study includes all recent papers featured in leading journals, conferences and workshops related to the SA domain and research groups & researchers investigating sports analytics applications.

This paper provides a comprehensive review of recent state-of-the-art techniques and challenges. It investigates

the gaps between state-of-the-art methodologies to guide and motivate novel research directions. Moreover, this survey paper covers a wide range of topics and research problems and discusses AI-driven applications in sports analytics. The paper is organized as follows: section 2, we discuss and highlight state-of-the-art works related to various sports. Then, to elaborate in-depth, we ramified the related works section into three subsection 2.1, 2.2 and 2.3, where we discussed sensor-based, computer vision and wireless & mobile-based applications, respectively. In section 3, highlights the applied ML algorithms and data-mining techniques in solving the research problems and in subsection 4, examines and contrasts the above applied ML algorithms followed by future research directions and emerging technologies and conclude in sections 5 and 6.

2 | DISCIPLINES IN SPORTS ANALYTICS

We categorize into three disciplines-specific:- **sensor**, **computer** and **wireless & mobile-based** applications across the sports analytics domain. We thoroughly discuss and summarize recent studies and research problems aligning with data mining techniques and the sports analytics field. It covers a vast spectrum of applications and problems ranging from activity recognition, profiling & tracking of players, semantics representation, object detection, centralized & distributed processing, augmented/virtual reality, etc. We enumerate the above-listed research problems and applications in-detail in the following paragraphs. Moreover, we discuss and exhibits state-of-the-art algorithms, open-source datasets and industrial-based wireless & mobile-based applications in tables 1, 2 and 3, respectively and evaluation metrics are shown in table 4 presented and utilised by various state-of-the-art techniques.

2.1 | Sensor-based Applications in Sports Analytics

Recently, researchers have successfully infused real-time inference with IoT wearable devices. However, human activity is unique, as the information inferred from raw sensor data has been important for functional and behavioural health monitoring sports and fitness tracking systems. However, each individual has a unique way of performing the activities. Such a phenomenon leads to more complex problems. In that way, developing algorithms for a specific scenario is simple, but scaling the algorithm becomes a challenging problem. Another challenge is **multi-modalities problems** (multi-users, multi-types of sensing devices variability, multi-modes (text, images, IMU, audio) or multi-body positions variability). Contrastingly, very few pieces of literature solely discuss and tackle the multi-modalities problem and challenges, particularly in the sports analytics domain. Furthermore, data veracity is another challenge in building data-driven applications in the sports analytics domain. Data truthfulness is one of the major components of information/intelligent systems. In Cooper et al. (2007), the authors presented a statistical procedure to determine the reliability of data in performance-based sports systems. The statistical procedure measures the absolute agreement to distinguish between the successes and errors made by the expert and is applied effectively to individual performance indicators to build sports performance systems.

Moreover, researchers tried to formulate a way to tackle challenges such as individual profiling, individual variations, etc., where the individual variations include; physical fitness, stamina, speed, movement agility, etc. In Hossain et al. (2017), the researchers proposed a SoccerMate framework for profiling the players' performance in the soccer game. They proposed a data-driven deep learning algorithm, restricted the Boltzmann machine (RBM) to classify low-level soccer metrics and change point detection module to compute statistical features that will score a soccer player. In Ghosh et al. (2020a), the authors proposed a k NN-based distance error estimation approach that enables to determine if the error between the professional player and an/a intermediate & novice player stances while playing

a badminton game. They studied 12 different types of badminton strokes and stances. There are studies and state-of-the-art frameworks that investigate various racquet sports like: *Badminton* Kiang et al. (2009a), *Tennis* Whiteside et al. (2017); Pei et al. (2017), *Golf* Ghasemzadeh et al. (2009), etc. where the researchers were tracking and studying the swing of the racquet using inertial measurement units (IMU) sensors. However, the individual variations and external factors, such as motion and device artifacts, experiment settings, individual gameplan, tactics, etc., can also lead to poor performance, generalizability and scalability of the overall framework.

Lastly, we highlight novel state-of-the-art algorithms, data-collection configuration and machine learning techniques for smart wearables & sensors in sports analytics. In Bin Abdullah et al. (2012); Zhuang and Xue (2019); Ghazali et al. (2018); Ermes et al. (2008), the authors of the papers employed IMU-based wearable devices and designed data-driven approaches for recognition and detection frameworks for ADLs, IADLs and sports activities. In Blank et al. (2016), they proposed a system for real-time IMU (Inertial-Measurement-Unit) signal processing and classification of shots/actions and pattern recognition problems in the sports domain. In study Anand et al. (2017), the authors proposed and compared two novel approaches for the swing detection module (a) using correlation-based feature selection using Minimum Redundancy Maximum Relevance (mRMR), (b) employing novel deep learning-based algorithms (CNN (Convolutional Neural Networks) and Bi-directional LSTM (Long Short-term Memory) architectures). They have classified the hand motions into four categories; backswing/preparation, forward swing, follow-through and retraction. Moreover, in Sharma et al. (2017), they proposed a serve analytics engine (Inertial Measurement Unit sensors) that provides feedback to players via subjectively or scoring the players. The serve engine divides the IMU signal into five serve shots action key points, i.e. start, trophy pose, cocking position, impact, and finish. They also discuss in detail biomechanical aspects of serve stroke that could help the players to recognize relevant factors of improvement, or identify potential causes of injury, thus improving the performance.

2.2 | Computer vision-based Applications in Sports Analytics

Computer Vision-based applications are another booming research field where researchers build more sophisticated approaches and applications related to SA. It brings new directions in research to study the player's performance, semantics representation and learning and recognize different game dynamics. One of the new research directions is thermal imaging to analyze the players' game and be deployed in real-time. An article ² illustrates that thermal imaging can be used to track the movement of the limbs of the player and mark the most stressed (heat map) position of the limbs while playing the game. Thus, bringing thermal camera imaging in sports analytics helps capture the movements of the player's limbs and assessing the players' movements during the game can help them improve their game. Thermal imaging is widely used in medical-driven research in sports Costello et al. (2013), biomedical Kirimtat et al. (2020). In study Kirimtat et al. (2020), the authors conduct a comparative analysis to determine the quality of thermograms between FLIR and Seek thermal camera to detect injured toes of the human subjects. Lastly, an infrared camera can be preferred for noticeable biomedical applications. Furthermore, the novel approaches for determining and capturing vital insights such as limbs' movements, gameplay tactics and style, etc. features of the players gave the researchers a cutting-edge approach towards studying semantic knowledge, reducing injuries, and analyzing the player's performance in the game Thomas et al. (2017). Another new research direction is developing AR/VR game consoles in computer vision-based applications. In Wu et al. (2020); Bideau et al. (2010), they developed a virtual reality game console to educate and improve the players' performance by familiarising them with real-time environments and also providing a better understanding of the game which eventually improved the players' gameplay tactics and actions.

²<https://www.theguardian.com/science/video/2018/feb/13/detailed-thermal-imaging-reveals-heat-map-of-a-badminton-player-video>

TABLE 1 Academic literature on Sports Analytics (SA)

Literature	Descriptions	Disciplines
Li and Li Fei-Fei (2007)	Object Recognition: Eight different sports images - rowing, badminton, polo, bocce, snowboarding, croquet, sailing, and rock climbing	Computer Vision-based
Waltner et al. (2014)	Indoor Sports Activity Detection video benchmark dataset for volleyball games with seven classes : Service, Reception, Setting, Attack, Block, Stand, Defense/Move	Computer Vision-based
Connaghan et al. (2011)	Tennis Stroke Recognition: strokes which were considered for the study are backhand, forehand or serve shots collected from eight players in total and further categorized into advanced, intermediate and novice players	Sensor-based
Steels et al. (2020)	Total of nine activities in which seven badminton strokes and movements (clear, dab, drive, short serve, lob, net drop, smash) and two activities (running and standstill) and employed three different sensor locations:- the bottom of the racket's grip, the wrist and upper arm, collected from two right-hand players: a male and a female player	Sensor-based
Anik et al. (2016)	Collected and classified only three badminton strokes: smash, serve and backhand	Sensor-based
Benages Pardo et al. (2019)	Collected four tennis strokes: forehand, backhand, volley and lob strokes and daily activities such as walking, running, jumping, bending down, standing, being seated and sitting and collected from four males and four females participants	Sensor-based
Kiang et al. (2009b)	Implemented acoustic and accelerometer sensors to analyze the smash shot and determine the speed and competitiveness of the player	Sensor-based
Rahmad et al. (2019)	Two badminton shots (classes) considered : hit and non-hit shots	Computer Vision-based
Ó Conaire et al. (2010)	Developed a framework for combining inertial and visual dataset for tennis sport and used to detect three strokes: serve, forehand and backhand	Computer Vision-based
Zhou et al. (2016)	Smart Soccer Shoe: formulated a fabric pressure (sensor-based soccer shoe) to analyze and detect the action between the foot and ball and to soccer kick/pass expertise of the player	Sensor-based
Cai et al. (2019)	Proposed HARPET (Hockey Action Recognition Pose Estimation, Temporal) and studied four types of actions in Hockey games: skating forward, skating backwards, passing and shooting	Computer Vision-based
Ballan et al. (2009)	MICC-Soccer-Actions-4: video clips with performing 4 frequent actions: shot-on-goal, placed-kick, throw-in and goal-kick	Computer Vision-based
McNally et al. (2019)	GolfDB: video clips of golf swings from PGA, LPGA and Champions Tours, totalling 248 individuals which eight actions: Address (A), Toe-up (TU), Mid-backswing (MB), Top (T), Mid-downswing (MD), Impact (I), Mid-follow-through (MFT) and Finish (F)	Computer Vision-based
Piergiovanni and Ryoo (2018)	MLB baseball Dataset: consists of 9 classes : ball, strike, swing, hit, foul, in play, bunt, hit by pitch and no activities	Computer Vision-based
Zhao et al. (2019a)	Tennis sports: consists of 3 classes: serve, ground-stroke, and volley from seven participants categorized into: coach, regular player, and casual player	Sensor-based
Malawski and Kwolek (2016)	Fencing sports: Collected six footwork actions (step forward, step backwards and (four types of lunges: rapid, with increasing speed, with waiting, jumping-sliding)) from ten participants	Sensor-based
Małakar and Luśtrek (2017)	Tennis Sports: Collected three different strokes (serve, forehand or backhand) from five different professional tennis players	Sensor-based

Due to enormous public datasets, deep learning algorithms prove a better alternative to traditional computer-vision algorithms to solve various research problems and challenges. A few of such research problems are: *object classification*: Chu and Situmeang (2017), *object tracking*: Moon et al. (2017), *object segmentation*: Bin Abdullah et al. (2012), *object detection*: Reno et al. (2018), etc. Furthermore, interestingly in FarajiDavar et al. (2011), the authors introduced an action recognition classifier using transductive transfer learning. They have employed HOG3D features to define the actions and a feature reweighting technique on the source domain features based on the joint expectation of features and class labels in the source and target domains. They introduced complex feature transformation techniques, i.e. translation and scaling, to improve the accuracy and transferability of knowledge from source to the target domain. Moreover, in Holbrook et al. (2019), the researchers developed a model Ruby-Bot by employing multi-task learning, and the based architecture of the proposed model is a mixture density network. The end goal of their study is to capture and fuse the spatial and contextual information to make predictions about the outcome of the game. The authors of Nistala and Guttag (2019) designed an unsupervised deep learning pipeline that helps to study the pattern of the players on the offensive using six camera tracking systems to track the real-time positions of the players. They designed a CNN-based autoencoder that can generate the trajectory embedding to understand how players move on attack or offence during the game. One of the most exciting and challenging problems in computer vision is real-time inference for movement tracking and pose estimation in the sports analytics domain. In Einfalt and Lienhart (2020); Vats et al. (2020) developed a system to track the movements of the players.

In the following review papers, D'Orazio and Leo (2010); Manafifard et al. (2017), the authors discussed tracking the players, which included different tracking frameworks and pre-processing - high and low-level features analysis. They broadly discussed and studied the state-of-the-art techniques and articulated the weaknesses and strengths of

TABLE 2 Open-source datasets on Sports Analytics (SA)

Datasets	Activities	Disciplines
Ghosh et al. (2020b)	BAR dataset: Collected twelve different badminton shots involving subtle movements of limbs (hand,palm,left leg and right leg) and collected from 11 participants	Sensor-based
Barshan and Yükek (2014)	DSADS dataset: Collected nineteen different sports, Activities of Daily Living (ADL)	Sensor-based
Kadu and Kuo (2014)	Mocap: Motion-captured for 113 subjects performing 1,095 unique activities in the following categories: Human Interaction, Interaction with Environment, Locomotion, Physical Activities and Sports, Situations and Scenarios	Computer Vision-based
Giancola et al. (2018)	SoccerNet: Comprised of 500 complete soccer games and covering three seasons from 2014 to 2017 with 6,637 temporal annotations are automatically parsed for three main classes of events (Goal, Yellow/Red Card, and Substitution)	Computer Vision-based
Fabian Caba Heilbron and Nibbles (2015)	ActivityNet: A large-scale video benchmark dataset for human activity with 203 activity classes and 849 total video hours	Computer Vision-based
De Campos et al. (2011)	Adaptive Cognition for Automated Sports Video Annotation: Smart finger and hand gesture tracking system to track the complex movement of the limbs	Sensor-based
Soomro et al. (2012)	Sports Action Dataset: Diving, Golf Swing, Kicking, Lifting, Riding Horse, Running, Skate Boarding, Swing-Bench, Swing-Side and Walking	Computer Vision-based
Andriluka et al. (2014)	MPII Pose: There are 823 different types of activities from 21 different categories, which includes bicycling, sports, dancing, running, lawn, garden, religious activities etc.	Computer Vision-based
Gourgari et al. (2013)	THETIS Dataset: Collected 12 different tennis strokes - (backhand (with two hands), backhand, backhand (slice), backhand (volley), forehand (flat), forehand (open stance), forehand (slice), forehand (volley), service (flat), service (kick), service (slice), smash) from 55 (31 amateurs and 24 experienced) participants	Computer Vision-based
Bloom et al. (2012)	G3D Dataset: Performed 20 gaming actions (golf swing, punch left, punch right, kick right, kick left, defend, tennis swing backhand, tennis serve, throw a bowling ball, tennis swing forehand, walk, run, jump, climb, crouch, steer a car, wave, aim and fire gun, flap and clap) from 10 participants	Computer Vision-based
Zalluhoglu and Ikizler-Cinbis (2020)	C-Sports Dataset: Eleven categories of sports - (basketball, American football, football, handball, rugby, hurling, dodgeball, water polo, ice hockey, lacrosse and volleyball with five different activities (passing, attack, gathering, dismissal and wandering) for each sport	Sensor-based

various existing frameworks in the sports domain. Furthermore, Ó Conaire et al. (2010) in which the authors combined inertial and visual data to extract both the temporal location of tennis strokes and subsequently classified the tennis strokes as being either a serve, forehand or backhand. Similarly, in Vanderplaetse and Dupont (2020), the authors developed a multi-modal system in which they combined audio and video data for soccer games, which eventually improved the performance of the system for detecting soccer actions spotting and tasks. They employed ResNet and VGG to capture the feature representations from video and audio data. Finally, in Tsunoda et al. (2017), they discussed a hierarchical LSTM (Long Short Term Memory) which can be employed for action recognition (pass, dribble, shoot, clearance, loose ball) in the game of football. Furthermore, CV-based techniques and applications in the SA domain are still emerging day-to-day, along with new challenges.

2.3 | Wireless & Mobile-based Applications in Sports Analytics

We focus on the wireless and mobile-based applications solely developed for sports analytics and briefly explain various concepts and novelties in this domain. Wireless and Mobile-based applications are an emerging research area that has attracted researchers related to different domains. Majorly the wireless and mobile-based systems are comprised of four components: user interface, computational component & connectivity, physical processes/sensors, which include wireless sensing, embedded sensors and tracking & analysis of the physical motion in real-time shown in figure 2. There is much ongoing research for embedded systems in sports, smart cities, industrial internet, etc. Furthermore, it gave the researchers a cutting-edge in motion tracking, sensing and assessment. Therefore, the researchers can develop a generalized system used in the different domains.

Furthermore, we articulate and discuss recent development and proposed studies for mobile & wireless applications in the sports domain. In Hsu et al. (2018), the authors developed a sensor-based network embedded system module in which they can capture the movements of the limbs to recognize those movements. The wearable sensor network architecture consists of three operation modules: sensing system, micro-controller and wireless (RF) transmission. Moreover, in Valade et al. (2016), the authors developed two generalized embedded systems: centralized and

TABLE 3 Smart industrial Wireless & Mobile Applications for Sports Analytics (SA)

Systems	Features	Sports
Power sticker for Cricket Bat (2021)	Measures power (combined the speed, quality and twist), impact locations, bat speed (velocity) and bat twist	Wireless & Cricket
MiCoach Smart ball: smart football (2021)	Improve the performance of the striking skills using ball strike, flight path, speed and spin of the ball	Wireless & Soccer
Suunto Suunto (2021)	Outdoor features includes: GPS, weather, altimeter and sports tracking features includes: heart-rate, speed/distance, swimming, running, cycling and activity tracking (calorie burn, step counts, etc)	Multi-sports
Gear Sport SM-R600 SMR600 (2021)	Tracks pedometer, exercise tracker, heart-rate tracker, water tracker	Multi-activities & sports
Vibration (2021)	Studies the angles and trajectories of those makes and misses by the players and improves the performance of the players	Wireless & Basketball
Polar M460 (2021)	Brings improvement heart-rate & smart coaching, GPS, barometer, real-time strava segments and real-time score training stress score	Wireless & Cycling
Smart Band 5 MI (2021)	Tracks 11 sports mode as well as physical exercises, stress monitoring, breathing exercises and sleep monitoring	Multi-sports
PRAC Sporttechie (2021)	Mouthguard tracks the lactate level and improves the performance of the players during the training session	Bio-medical & sports
Xiaoyu 2.0 Collang (2021)	Tracks the hand movements of the players during the training sessions and considers six different strokes- clear, slice, block, drive, smash and lift. It provides 3D player tracking and action replay characteristics	Wireless & Badminton
Zepp Soccer (2021)	Measure and estimate the performance of the baseball players based on the following parameters- the bat speed at impact, hand speed max, attack angle, and the vertical angle at impact. It provides 3D player tracking and video session analysis	Wireless & Baseball

distributed processing which can be used in various sports. The proposed system focuses on multi-sports capabilities, beginning with tri-athlete equipment. Several pieces of research have been developed along with the domain of the sport, like in Gowda et al. (2017, 2018). The authors proposed a system iBall with wireless, motion and sensing modules for the game cricket that track the rotation/spin of the ball and track the players in the field. Another study Burke (2019) introduced a DeepQB system which used to track the player and also quantify quarterback decision-making which stimulates to improve the performance of the player in the football game. In this approach, the system showed a new path for the players, team, etc., to understand the quarterback decision-making, which was previously unavailable in the sport.

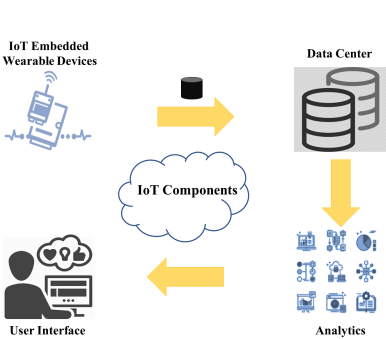


FIGURE 2 Figure gives a pictorial overview of the pipeline for each component of the wireless and mobile-based applications. Four major components are: sensing module (IoT wireless and sensing devices), data center & processing, ML algorithms and user interface (Hsu et al. (2018); Ikram et al. (2015))

Similarly, in Ikram et al. (2015), the authors proposed an IoT-based system for soccer, which successfully monitors the player's game so that during the game plan, injuries, etc., these aspects can be analyzed and provide insights into the game. The pipeline of the proposed framework consists of a sensing module (RFIDs and physiological sensors), telecommunication technology (ZigBee) and cloud computing and a user interface for monitoring the game. Similarly, in paper Fu and Liu (2013), the authors proposed a monitoring system for various sports activities. They employed PPG signal body sensor networks - bodynets, wireless sensing RFIDs, routers & mesh nodes, servers and processors. Lastly, there are emerging technologies and open research problems, and still, the embedded systems field is challenging, particularly for the sports analytics domain. In contrast, significant advancements paved the industrial-based embedded systems available across the market.

In comparison, industrial wireless & mobile applications state-of-the-art devices are gaining immense popularity among the coaches & players. One of them is Spektacom (2021), which introduced a smart sticker for cricket bats that improves the performance of the players, and the advantage of this novel smart sticker is that the coaches and players get real-time insights by introducing profiling and capturing the practice ses-

sions of the players. Likewise, in Fastpong (2021) introduced an interactive table tennis tracker device that tracks and improves the performance of the player. Furthermore, they also have user interface software to determine session scores, weaknesses and strengths. Furthermore, sports giant companies like Nike (2021) introduced a large number of wearable sensors for multi-sports and to track physiological sensing like heart rate, stress-sensing, etc. Nowadays, the availability and affordability of sports tracking systems are becoming popular among players and coaches. Similarly, in Simi (2021), a high-end image-based motion capture and analysis system provides essential properties like sports biomechanics, athlete screening, match and tactical analysis, etc. The following section discusses and articulates state-of-the-art algorithms and methodologies adopted in the sports analytics domain.

3 | METHODOLOGIES IN SPORTS ANALYTICS

This section enumerates and discusses various applied machine learning techniques across sports analytics domain. We discuss in-depth encircling **statistical learning**, **deep learning** and **reinforcement learning** techniques. We noticed that majorly the researchers adopted the following algorithms for various sports analytics applications. Interestingly, we discovered that irrespective of advancements in deep learning and reinforcement learning algorithms, still we found that statistical learning is famous among the coaches for its simple and easy interpretable characteristics.

3.1 | Statistical Learning

Statistical learning (SL) has unfolded new research directions in the sports analytics domain and other various big data sports field Pan (2019), etc. For instance, in Xia et al. (2017), the authors discuss how statistical techniques such as variance, entropy and min/max values can be utilized for analyzing the players' movements and their performance. Statistical techniques such as variance, min-max values, standard deviation, etc., highlight important attributes which are helpful and important for the individuals and team management to determine the players' performance. For instance, variance & standard deviation provide interesting insights which measure and estimate the attributes (body posture, style, speed) and determine the most error-prone features of the individuals' during the training sessions. Statistical learning bridges the gap between the players' performance and analytical tools. The few most practised statistical analysis methods are mean, median, mode, sample size determination, hypothesis testing, etc. Moreover, there are publicly available books Albert et al. (2017) Severini (2020) which are solely based on statistical methods in sports. Recently, coaches and sports data analysts have been inclined toward using traditional statistical techniques to determine or analyze the player's performance.

Furthermore, numerous works have been done to profile players in various sports. For example, in article³, authors highlight how statistics and numbers are getting over the traditional ways of improving and analyzing the performance of the players'. Recently, the researchers are focusing on bringing data-driven models and statistics to determine the players' performance insights. For example, in Maszczyk et al. (2014), the authors performed a comparative analysis for predicting javelin throwers and predicting the result of the game. The correlated matrix showed that the four independent variables (specific power of the arms and the trunk, cross step, specific power of the abdominal muscles and grip power) vary the performance of the javelin throwers. In another study Hossain et al. (2017), the authors developed the players' profiling system using wearable devices. They employed a deep learning algorithm, restricted Boltzmann machine (RBM) to classify low-level soccer metrics and proposed a change point detection module to compute 7 different statistics attributes to score a player in a soccer game. Moreover, recently the researchers focused

³<https://www.sciencenewsforstudents.org/article/why-sports-are-becoming-all-about-numbers-math-tech>

more on bringing machine learning techniques with mathematical inference to bolster the performance of the players' body-orientation Arbues-Sanguesa et al. (2020), error estimation Ghosh et al. (2020a) and players' profiling Hossain et al. (2017).

However, we believe that statistical learning lacks robustness, scalability and generalizability characteristics as it requires a large labelled dataset Tuyls et al. (2021). Therefore, it becomes one of the significant challenges for researchers to mitigate the problem in a real-world environment. Furthermore, another challenge is domain-specific knowledge, as the researchers require domain knowledge to extract meaningful statistical attributes which can define and estimate the performance or gameplay of the players'. Due to the above challenges and advancements in recent machine learning algorithms, researchers are inclining towards deep learning (CNN, RNN, GRU), reinforcement learning, etc. Moreover, researchers are developing more robust, generalized, and scalable frameworks that can easily be trainable and deployed in real-time scenarios. We will highlight recent advancements in deep learning and reinforcement learning techniques in the sports domain.

3.2 | Deep Learning

Deep learning (DL) gained immense popularity due to the generalizability and scalability characteristics compared to the traditional machine learning and statistical learning analysis methodologies. Researchers successfully showed that the deep learning algorithms are better compared to the traditional machine learning algorithms Chakma et al. (2020) Faridee et al. (2018), particularly in the domain of complex feature representation learning Bengio et al. (2013) and performance Ghosh et al. (2020a). In deep learning, the raw features are learned automatically by performing some nonlinear activation functions and shift-invariant transformation functions, which helps retrieve better feature representation than the traditional learning algorithms. Moreover, the precision of the handcrafted features depends on the domain knowledge of the researchers. Therefore, the feature extraction and selection methodologies are essential in building a robust data-driven ML model, particularly for a real-world situation.

Deep learning hugely contributed to the sports analytics domain. Few popular deep learning approaches, which include convolutional neural networks (ConvNets), recurrent neural networks (RNNs), long-short-term memory (LSTMs) and gated recurrent units, are mostly employed to study the spatial and temporal research problems. ConvNets are vastly used for spatial-based research problems such as images, whereas RNNs are vastly employed for temporal-based research problems. Moreover, ConvNets are feed-forward-based neural networks that utilize pooling layers and filters to extract meaningful features. Furthermore, equation 1 represents the steps of the Convolution layers operation where X represent the input matrix of input data and k represents the kernel size of the layer. A Convolution layer is a product of one matrix of learnable parameters and another matrix called kernel producing an activation map, as shown in equation 1. Similarly, RNNs perform the operations based on the information from prior inputs to influence the current input and output by using internal memory. Moreover, in equation 2 where X_t is the input at time-step t ((t, h) element of the input sequence), h_t is the hidden state at time-step t and y_t is the output at time-step t , a_s and a_o are activation functions at the respective layers. Equation 2 shows that the state of the recurrent neural network is an output of the hidden layer and depends on previous inputs and hidden states.

$$f[y, n] = [X * k][y, n] = \sum_i \sum_j k[i, j] X[y - i, n - j] \quad (1)$$

$$\begin{aligned}
h_t^{in} &= X_t W_s + h_{t-1} U + B_s \\
h_t &= a_s(h_t^{in}) \\
o_t^{in} &= h_t W_o + B_o \\
o_t &= a_o(o_t^{in})
\end{aligned} \tag{2}$$

In Ghosh et al. (2018), the authors' proposed module is based on a data-driven scoring approach, which depends on the reaction, speed, and footwork of the badminton player during the game. They proposed a hierarchical classification method in which they employ temporal convolution neural networks (CNN) to detect and track the players and classify the strokes. Studies show that the CNN algorithm performs efficiently and exceptionally for spatial and temporal research problems. Moreover Von Braun et al. (2020), the authors employed Mask R-CNN architecture to detect waterline detection in canoe sprint games. The authors employed a pre-trained Mask R-CNN architecture for canoe semantic segmentation and adopted a multi-stage approach to determine the waterline from the canoe segmentation. Moreover, in Voeikov et al. (2020), the authors proposed a semantic segmentation multi-task neural networks architecture to process down-scaled *HD* table tennis sports videos with a multi-task labelled dataset to analyze and detect the semantic segmentation masks, ball coordinates, ball detection and events.

3.3 | Reinforcement Learning

Reinforcement learning (RL) is one of the machine learning techniques that is still evolving. It is based on where the agent move to take action associated with a state in an interactive environment to receive a reward. The motivation and goal of the agents are to maximize the reward received. Maximizing of reward can be achieved in two ways: exploration and exploitation, where exploration means exploring the sample space, is based on global search, whereas exploitation means improving or refining the achieved reward score and is based on local search. In figure 3 depicts the building blocks of the reinforcement learning algorithm. RL can be mathematically represented as the Markov decision process (MDP tuple = (S, A, S_i, R, γ)), where the agent executes an action (A) in an interactive environment, from the current state (S) and to the successor state S_i , R represents the reward function associated with each action, and γ is the discount factor $\in [0,1]$.

RL techniques are gaining immense popularity and have unfolded a new research direction for researchers.

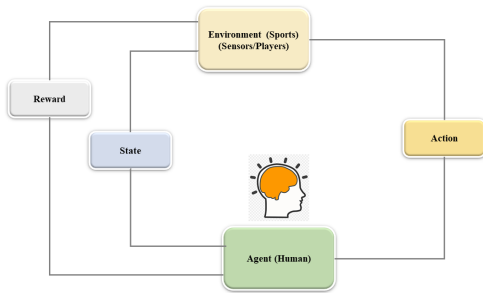


FIGURE 3 Building blocks of RL Cycle

In Wang et al. (2018), the researchers developed a framework to study double teams in the NBA game and coined a deep-reinforcement learning model that minimizes the score/reward achieved by the offence. Similarly, in Luo et al. (2020), the authors proposed a framework by fusing Q-function learning and Inverse reinforcement learning (apprenticeship learning) to develop a novel ranking method. They also leveraged single-agent Inverse Reinforcement learning for multi-agent ice hockey Markov game by an alternating learning framework. They also employed a transfer learning technique to transfer the knowledge between the multiple reward functions for the same task. Similarly, in Liu and Schulte (2018), the authors adopted a deep reinforcement to learn an

action-value Q function learning and the learned Q-function is employed to value the players' actions under different game contexts. In order to integrate the context signals and game history, they used dynamic LSTM architecture.

TABLE 4 Evaluation Metrics

Literature	Definition	Task
Steels et al. (2020); Benages Pardo et al. (2019)	Represent the tradeoff between precision and recall scores. The high area under the Precision-Recall Curve represents both high recall and high precision. High precision correlates to a low false positive (FP) rate, and high recall correlates to a low false negative (FN) rate	Classification
Ghosh et al. (2022); Chakma et al. (2020)	F1 Score is compute by combining the precision and recall scores by computing the harmonic mean between the scores	Classification
Cai et al. (2019)	Percentage of Correct Keypoints Pose Estimation measures the predicted keypoints, and the true joint is within a certain distance threshold. It is usually set w.r.t the scale of the subject, which is enclosed within the bounding box	Human-pose estimation metric
Yu et al. (2018)	Fine-grained Captioning Evaluation metric considers not only the linguistic scores of the sentence (coarse-grained video caption tasks) but also whether the key motion and the order of the movement are correctly judged	Fine-grained video captioning
Wu et al. (2020)	Err metric used to determine the ankle rotation and lateral movement. It provides error values for the ankle rotation and represents the offset between the target value in degree and for the lateral movements in meters	Virtual reality
Fu and Liu (2013)	Collision occurs when more than one device tries to send a packet on the network at the same time. Packet loss means the loss of data packets that do not reach the receiver after being transmitted across a network	Wireless Networking
Liu and Schulte (2018)	Game Impact Metric (GIM) scores evaluate the players' performance and measure both players' offensive and defensive contribution to goal scoring	RL-based player's evaluation and ranking
Ghosh et al. (2018)	Segmental Edit Distance Score metric measures the correctness of the predicted temporal ordering of actions and also is computed by applying the Levenstein distance to the segmented predictions	Action segmentation
Vats et al. (2020)	Mean Average Precision (mAP) employ to compare the ground-truth bounding box to the detected box and returns a score. The higher this score, the more accurate and closer the candidate to a target, and the better the spotting performance	Action spotting
Voikov et al. (2020)	Euclidean distance (RMSE) is employed to estimate to the difference between the predicted and labeled ball position computed over true-positive (TP) ball detections	Object (Ball) position detections
Luo (2020)	Action Impact Scores are adopted as a function of the game context (Markov state) and measure how much an action improves over the average action	RL-based player's evaluation and ranking

They devised a novel overall players' evaluation metric known as a game impact metric (GIM).

In the paper of Zhao et al. (2019b), the authors proposed hierarchical learning with a multi-agent reinforcement framework. The study aims to attain a skill level and style similar to the humans in sports games. They have categorized hierarchical learning into two sub-problems: high level and low-level problems. In low-level problems, agents need to perform similar to humans, which is achieved by imitation learning. Like the high-level problem, the agents need to follow a game plan, which is achieved by reinforcement learning. Similarly, in this paper Jia et al. (2020), the authors proposed an integrated curricula training framework, deep multi-agent reinforcement learning (MARL) for a fever basketball sports environment. The study's primary goal is to solve the asynchronous real-time problems, supporting both single-agent and multi-agent training.

4 | COMPARATIVE ANALYSIS OF THE APPLIED ML ALGORITHMS

This subsection provides a comparative study of application & algorithms-oriented challenges and problems faced in developing sports analytics applications. For example, there are a few challenges like zooming the image, blur, shadows, reflections, etc., which are generally faced in computer vision-based applications. In contrast, challenges like the start & end time of the activity, motion and device artifacts, etc., are a few challenges faced in sensor-based applications. Furthermore, these challenges are more application-oriented but can deter the performance of the AI/ML algorithms. Moreover, challenges such as large unlabelled datasets, high computational, memory and time

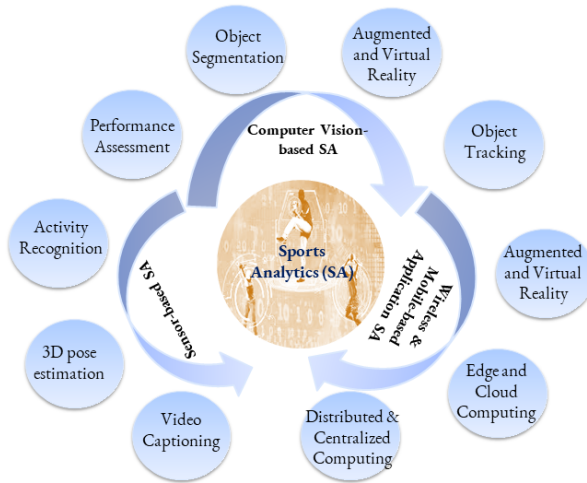


FIGURE 4 Application-specific Disciplines and Research Tasks

complexity, fewer labelled data, sparse datasets, class imbalance, etc., are some challenges that are mostly faced during the development of methodologies & algorithms.

Deep learning gained immense popularity among the other algorithms due to extracting deep and meaningful features from the raw data. On the other hand, statistical learning solely depends on the handcrafted features (mean, variance, median, etc.) and statistical tools to determine and learn the features from the raw data. However, deep learning architecture requires high time and memory overhead complexity, due to which we require high computational resources. Moreover, another challenge is to tune the hyper-parameters to obtain better performance and optimization of the architecture. Another challenge could be feature engineering & selection also plays a vital role in better feature space representation of the raw data. Feature Engineering and selection require domain-specific knowledge and expertise to acquire a better semantics inference of the raw data. Furthermore, deep learning encounters problems such as class imbalance, data size limitation, label dataset, etc. Moreover, these challenges are very commonly faced while developing scalable algorithms. Such challenges can be tackled by employing other methodologies such as *active learning*, *transfer learning*, *self-supervised learning*, *zero and few-shot learning*.

However, along with various challenges, RL helps to solve more complex problems across various applications such as video games, AR/VR control sets, navigation, etc. However, RL requires a large chunk of data to learn and high computational resources, which can be one of the significant challenges for real-time deployment. Another challenge is the feature space dimensionality; RL limits itself, which also causes a challenge in a real-world deployment. Another challenge is the reward function structure, which helps agents learn the environment. Contrastingly, RL leads to learning the ideal behaviour of the agent within a specific environment and with maximum performance. Therefore, the RL approach should be appropriate when we require the agents to explore and exploit and then collect information/reward & interact within the environment. Moreover, in recent times, approaches such as *imitation/inverse reinforcement learning*, *policy optimization and gradient*, *deep Q neural network (DQN)*, *distributed reinforcement learning with quantile regression*, etc., are gaining popularity to solve the few challenges discussed above. The following section highlights a few unexplored research directions in the sports analytics domain.

5 | CHALLENGES AND EMERGING TECHNOLOGIES

After extensively investigating the state-of-the-art applications developed across the *sports analytics* domain, we highlight and elaborate on various promising future research directions and challenges, which will help the readers acclimate and choose from those research problems. In figure 4, enumerate and highlight the three different application-specific disciplines along with research tasks for *sports analytics* domain. The goal is to demonstrate and enumerate various open research tasks for three disciplines-specific:- *sensor*, *computer* and *wireless & mobile-based* applications. We also highlight and discuss a few of the research challenges below:

Generalizability, Transferability and Scalability Characteristics: Our study has uncovered that the above characteristics are mainly lacking in the recent state-of-the-art proposed architectures. In papers Zhao et al. (2019a); Steels et al. (2020); Ballan et al. (2009); Piergiovanni and Ryoo (2018), the authors primarily focused on badminton, tennis, soccer, etc. and proposed state-of-the-art algorithms with respect to a particular sport. As a result, the researchers lack generalizability, transferability, and scalability as they only focused on a specific sport. Recent trends show algorithms like transfer learning Pan and Yang (2010) and domain adaptation Khan et al. (2018) can be useful in these scenarios. Papers show promising results in efficiently transferring knowledge of one domain to another by employing feature representation learning or probability distribution of source and target domain. Moreover, to achieve promising results, the researchers can also adopt approaches such as semantics representation and learning, scene graph relationship and generation and context-awareness, which can also be employed to learn feature representation of the region of interest (ROI) and then try to understand and transfer that information to the target domain. Domain in our case can be players or sports which similar style and dynamics, such as racquet sports (badminton, lawn tennis, squash, etc.). Due to the lack of available related papers, it became a potential research task. Lastly, it can be extended to another research problem, using minimal ground-truth or label information and building robust & generalized sports applications.

Minimal label information: Another promising future trend could be using minimal label information and building a robust adversarial model to noisy label data. Recent trends show that various algorithms minimize the human annotation overhead cost & errors. For example, techniques such as self-taught learning Raina et al. (2007), unsupervised learning, self-supervised learning, zero-shot Xian et al. (2018) and few-shot/meta learning Garcia and Bruna (2017) etc. are widely employed across various domains. In contrast, this particular research task is still not addressed in state-of-the-art methodologies. Nevertheless, there are associated problems such as data variability & constraints, players & sports dynamics, model selection, feature engineering, etc. The above issues can deteriorate the proposed methodologies' performance in extracting meaningful information from source domains by employing minimal label information and transferring the knowledge to different target domains.

Dynamics of the players & sports: As per our knowledge, fewer works investigate and discuss the dynamics of the players & sports, which covers a vast spectrum and discuss important factors such as players' performance, players' teamwork, opponent analysis, individual behaviour- mental and physical stress. Similarly, sports like racquetball, lawn tennis, badminton, etc., have a similar style of playing, but each sport is unique and has a different style, speed, rules, etc. Furthermore, in papers Maszczyk et al. (2014); Burke (2019); Sharma et al. (2017), the authors discussed and proposed frameworks that investigate the performance of the players irrespective of other external factors such as opponents' analysis or individual behaviour (mental and physical stress). In contrast, we believe that individual behavior, psychological and physical stress and game awareness are vital in an individual's game performance. Therefore, studying such a phenomenon can be a potential future research direction where researchers can fuse multi-modalities to determine an individual's behaviour.

Fusion of multi-modalities (IMU, Acoustics, NLP, CV-based applications): Another prospect for future research can

be fusion multi-modalities. The fusion of physiological (IMU) signals and computer-vision techniques has proven beneficial in determining an individual's emotion and facial expression in a competitive environment. Furthermore, we can extend this research approach to the sports analytics domain to determine the player's behaviour (mentally and physically). In Lin et al. (2020), the authors proposed a classification framework based on the fusion of acoustic and IMU sensors. In addition, they introduced a voiceprint-based algorithm to determine the impact time of the shuttlecock hitting the racket. They employed traditional machine learning classifiers; naive bayes, random forest and minimal sequential optimization (SMO). The results show that the voiceprint-based approach improves stroke detection accuracy more than the commercially available devices. Moreover, multi-modalities can be extended to investigate to generate dense captions or narratives for sports videos. In Qi et al. (2019); Yu et al. (2018), the authors have generated fine-grained dense text narratives for sports videos. The authors employed attention mechanisms to generate motion modelling and group relationship/ contextual information. The following frameworks capture semantic representation or region of interest (ROI) from the video and use attention mechanisms to focus on the ROI and generate natural language captions. We believe that the dense video descriptions can generate sports journalism, which will help the sports journalists, readers and aspirants understand the game and eventually help a wider social impact.

Emerging Technologies: We want to highlight and scrutinize a few emerging technologies for various machine learning algorithms across various other domains and incorporate those algorithms into our above-discussed research problems. Recently, deep imitation learning, reinforcement learning, etc., has gained popularity among the AI/ML track researchers. In a paper Le et al. (2017) authors introduced a data-driven deep imitation learning approach where they developed fine-grained stimulation defensive behaviour. They also demonstrated that the proposed framework could be scaled to different sports, including football & basketball. Moreover, to learn the fine-grained behaviour for each timestamp, they employed LSTM (Long Short-Term Memory), a deep learning algorithm. We believe that deep imitation learning, policy gradient, reinforcement learning, etc., can develop effective and robust feedback and recommender systems for the players. Getting assistance or feedback from a coach is very expensive during training sessions, so any feedback from a smart-assistance gadget will improve and boost the players' performance. Therefore, smart-assist gadgets with tracking and feedback features will make them affordable and bolster one's confidence to play. Moreover, one of the other recent trends is *attention mechanisms* (*self-attention, hard attention, soft attention, multi-head attention*). Moreover, in recent related works Qi et al. (2019); Yu et al. (2018) discuss how attention mechanisms could be used effectively to generate dense text captions for videos. Lastly, techniques such as *attention mechanisms, transformers, meta-learning, imitation learning, etc.* are a few of the methodologies that researchers can employ to tackle various research problems such as dynamics of the players, fusion of multi-modalities, minimal label supervision, etc.

Another research emerging technology is **AR/VR (Augmented and Virtual Reality)** in the sports analytics domain. In Wu et al. (2020), the authors proposed a VR game console to educate and improve the performance of the players. AR/VR provides a next-generation experience and familiarizes the players with the respective sports. AR/VR platform is also used as a stimulator for professional players to learn the game plan and acquaint themselves with real game scenarios. Other emerging techniques, such as semi-supervised, self-supervised learning, contrastive learning Koshkina et al. (2021), etc., are gaining immense popularity among researchers. In recent studies like in Ludwig et al. (2021), the authors adopted self-supervised learning to learn the feature representation from the unlabeled images and used it to estimate the 2D human pose for long and triple jump sports. They utilized two methods of self-supervised a mean teacher approach and generating pseudo labels from the unlabeled images. Similarly, in paper Koshkina et al. (2021), the authors introduced a novel approach to contrastive learning to learn the semantics representation from the hockey sports videos. They adopted an unsupervised contrastive learning approach to evaluate players' detection

and classify teams. They also showcased team-conditioned heatmaps of players positioning during the game, which will be helpful to the coach in understanding and sketch the game plan. Lastly, there are many ongoing and open research problems and emerging technologies across the sports analytics domain.

6 | CONCLUSION

This study covers various topics related to AI in the sports analytics domain and various applications based on data mining techniques and machine learning algorithms. We illustrate that AI presents cutting-edge technologies to solve complex and real-time challenges in the sports analytics domain, and utilizing the technologies discussed above, the researchers successfully build robust data-driven and decision-making applications in the sports domain, as we say. This study discusses and articulates three different application-specific disciplines: **sensors, computer vision, and mobile-based applications** developed across the sports analytics domain, which is still evolving every day. First, we discuss sensor-based novel applications and articulated various approaches, followed by computer vision-based novel applications and various approaches adopted in the sports analytics domain. Lastly, we enumerate and highlight a few novel wireless & mobile-based state-of-the-art systems. We also summed up a comparative discussion covering all the approaches and algorithms in sports analytics. Lastly, we highlight and enumerate a few withstanding futures and promising research directions and emerging technologies that are still unexplored. We encourage researchers to employ the above-discussed methodologies and algorithms to tackle various real-world problems and challenges.

7 | CONFLICT OF INTEREST

The authors have no conflicts of interest with any of the companies or products mentioned in this study.

references

- Albert, J., Glickman, M. E., Swartz, T. B. and Koning, R. H. (2017) *Handbook of statistical methods and analyses in sports*. CRC Press.
- Anand, A., Sharma, M., Srivastava, R., Kaligounder, L. and Prakash, D. (2017) Wearable motion sensor based analysis of swing sports. In *2017 16th IEEE International Conference on Machine Learning and Applications (ICMLA)*, 261–267. IEEE.
- Andriluka, M., Pishchulin, L., Gehler, P. and Schiele, B. (2014) 2d human pose estimation: New benchmark and state of the art analysis. In *Proceedings of the IEEE Conference on computer Vision and Pattern Recognition*, 3686–3693.
- Anik, M. A. I., Hassan, M., Mahmud, H. and Hasan, M. K. (2016) Activity recognition of a badminton game through accelerometer and gyroscope. In *2016 19th International Conference on Computer and Information Technology (ICCIT)*, 213–217. IEEE.
- Arbues-Sanguesa, A., Martin, A., Fernández, J., Ballester, C. and Haro, G. (2020) Using player's body-orientation to model pass feasibility in soccer. In *Proceedings of the IEEE/CVF Conference on Computer Vision and Pattern Recognition Workshops*, 886–887.
- Ballan, L., Bertini, M., Del Bimbo, A. and Serra, G. (2009) Action categorization in soccer videos using string kernels. In *2009 Seventh International Workshop on Content-Based Multimedia Indexing*, 13–18. IEEE.
- Barshan, B. and Yükek, M. C. (2014) Recognizing daily and sports activities in two open source machine learning environments using body-worn sensor units. *The Computer Journal*, **57**, 1649–1667.
- Bat (2021) <https://spektacom.com/product>.

- Benages Pardo, L., Buldain Perez, D. and Orrite Urunuela, C. (2019) Detection of tennis activities with wearable sensors. *Sensors*, **19**, 5004.
- Bengio, Y., Courville, A. and Vincent, P. (2013) Representation learning: A review and new perspectives. *IEEE transactions on pattern analysis and machine intelligence*, **35**, 1798–1828.
- Bideau, B., Kulpa, R., Vignais, N., Brault, S., Multon, F. and Craig, C. (2010) Using virtual reality to analyze sports performance. *IEEE Computer Graphics and Applications*, **30**, 14–21.
- Bin Abdullah, M. F. A., Negara, A. F. P., Sayeed, M. S., Choi, D.-J. and Muthu, K. S. (2012) Classification algorithms in human activity recognition using smartphones. *International Journal of Computer and Information Engineering*, **6**, 106.
- Blank, P., Hofmann, S., Kulesa, M. and Eskofier, B. M. (2016) mipod 2: a new hardware platform for embedded real-time processing in sports and fitness applications. In *Proceedings of the 2016 ACM International Joint Conference on Pervasive and Ubiquitous Computing: Adjunct*, 881–884.
- Bloom, V., Makris, D. and Argyriou, V. (2012) G3d: A gaming action dataset and real time action recognition evaluation framework. In *2012 IEEE Computer Society Conference on Computer Vision and Pattern Recognition Workshops*, 7–12. IEEE.
- Burke, B. (2019) Deepqb: deep learning with player tracking to quantify quarterback decision-making & performance. In *13th MIT Sloan Sports Analytics Conference*.
- Cai, Z., Neher, H., Vats, K., Clausi, D. A. and Zelek, J. (2019) Temporal hockey action recognition via pose and optical flows. In *Proceedings of the IEEE/CVF Conference on Computer Vision and Pattern Recognition (CVPR) Workshops*.
- Chakma, A., Faridee, A. Z. M., Roy, N. and Hossain, H. S. (2020) Shoot like ronaldo: Predict soccer penalty outcome with wearables. In *2020 IEEE International Conference on Pervasive Computing and Communications Workshops (PerCom Workshops)*, 1–6. IEEE.
- Chu, W.-T. and Situmeang, S. (2017) Badminton video analysis based on spatiotemporal and stroke features. In *Proceedings of the 2017 ACM on International Conference on Multimedia Retrieval*, 448–451.
- Claudino, J. G., Capanema, D. d. O., de Souza, T. V., Serrão, J. C., Machado Pereira, A. C. and Nassis, G. P. (2019) Current approaches to the use of artificial intelligence for injury risk assessment and performance prediction in team sports: a systematic review. *Sports medicine-open*, **5**, 1–12.
- Collang, . (2021) <https://www.coollang-asia.com/badminton-sensor>.
- Connaghan, D., Kelly, P., O'Connor, N. E., Gaffney, M., Walsh, M. and O'Mathuna, C. (2011) Multi-sensor classification of tennis strokes. In *SENSORS, 2011 IEEE*, 1437–1440. IEEE.
- Cooper, S.-M., Hughes, M., O'Donoghue, P. and Nevill, M. A. (2007) A simple statistical method for assessing the reliability of data entered into sport performance analysis systems. *International Journal of Performance Analysis in Sport*, **7**, 87–109.
- Costello, J., Stewart, I. B., Donnelly, A. E., Selfe, J. and Karki, A. I. (2013) Use of thermal imaging in sports medicine research: a short report: short article. *International SportMed Journal*, **14**, 94–98.
- De Campos, T., Barnard, M., Mikolajczyk, K., Kittler, J., Yan, F., Christmas, W. and Windridge, D. (2011) An evaluation of bags-of-words and spatio-temporal shapes for action recognition. In *2011 IEEE Workshop on Applications of Computer Vision (WACV)*, 344–351. IEEE.
- D'Orazio, T. and Leo, M. (2010) A review of vision-based systems for soccer video analysis. *Pattern recognition*, **43**, 2911–2926.
- Einfalt, M. and Lienhart, R. (2020) Decoupling video and human motion: Towards practical event detection in athlete recordings. In *Proceedings of the IEEE/CVF Conference on Computer Vision and Pattern Recognition (CVPR) Workshops*.

- Ermes, M., Pärkkä, J., Mäntyjärvi, J. and Korhonen, I. (2008) Detection of daily activities and sports with wearable sensors in controlled and uncontrolled conditions. *IEEE transactions on information technology in biomedicine*, **12**, 20–26.
- Fabian Caba Heilbron, Victor Escorcia, B. G. and Niebles, J. C. (2015) Activitynet: A large-scale video benchmark for human activity understanding. In *Proceedings of the IEEE Conference on Computer Vision and Pattern Recognition*, 961–970.
- FarajiDavar, N., De Campos, T., Kittler, J. and Yan, F. (2011) Transductive transfer learning for action recognition in tennis games. In *2011 IEEE International Conference on Computer Vision Workshops (ICCV Workshops)*, 1548–1553. IEEE.
- Faridee, A. Z. M., Ramamurthy, S. R., Hossain, H. M. S. and Roy, N. (2018) Happyfeet: Recognizing and assessing dance on the floor. In *Proceedings of the 19th International Workshop on Mobile Computing Systems and Applications*, HotMobile '18, 49–54. New York, NY, USA: Association for Computing Machinery. URL: <https://doi.org/10.1145/3177102.3177116>.
- Fastpong (2021) <https://fastpong.ai/>.
- smart football, A. (2021) <https://www.digitaltrends.com/health-fitness/adidas-new-bluetooth-soccer-ball-analyzes-kicks-help-improve-game/>.
- Fu, Y. and Liu, J. (2013) Monitoring system for sports activities using body area networks. In *Proceedings of the 8th international conference on body area networks*, 408–413.
- Garcia, V. and Bruna, J. (2017) Few-shot learning with graph neural networks. *arXiv preprint arXiv:1711.04043*.
- Gerrard, B., Alamar, B. et al. (2014) Sports analytics: A guide for coaches, managers and other decision makers. *Sport Management Review*, **17**, 240–241.
- Ghasemzadeh, H., Loseu, V., Guenterberg, E. and Jafari, R. (2009) Sport training using body sensor networks: A statistical approach to measure wrist rotation for golf swing. In *Proceedings of the Fourth International Conference on Body Area Networks*, 1–8.
- Ghazali, N. F., Shahar, N., Rahmad, N. A., Sufri, N. A. J., As'ari, M. A. and Latif, H. F. M. (2018) Common sport activity recognition using inertial sensor. In *2018 IEEE 14th International Colloquium on Signal Processing Its Applications (CSPA)*, 67–71.
- Ghosh, A., Singh, S. and Jawahar, C. (2018) Towards structured analysis of broadcast badminton videos. In *2018 IEEE Winter Conference on Applications of Computer Vision (WACV)*, 296–304. IEEE.
- Ghosh, I., Ramamurthy, S. R., Chakma, A. and Roy, N. (2022) Decoach: Deep learning-based coaching for badminton player assessment. *Pervasive and Mobile Computing*, 101608.
- Ghosh, I., Ramamurthy, S. R. and Roy, N. (2020a) Stancescorer: A data driven approach to score badminton player. In *2020 IEEE International Conference on Pervasive Computing and Communications Workshops (PerCom Workshops)*, 1–6. IEEE.
- Ghosh, I., Ramasamy Ramamurthy, S., Chakma, A., Dey, E., Hasan, Z. and Roy, N. (2020b) Badminton activity recognition (bar).
- Giancola, S., Amine, M., Dghaily, T. and Ghanem, B. (2018) Soccernet: A scalable dataset for action spotting in soccer videos. In *Proceedings of the IEEE Conference on Computer Vision and Pattern Recognition Workshops*, 1711–1721.
- Gourgari, S., Goudelis, G., Karpouzis, K. and Kollias, S. (2013) Thetis: Three dimensional tennis shots a human action dataset. In *Proceedings of the IEEE Conference on Computer Vision and Pattern Recognition Workshops*, 676–681.
- Gowda, M., Dhekne, A., Shen, S., Choudhury, R. R., Yang, L., Golwalkar, S. and Essanian, A. (2017) Bringing iot to sports analytics. In *14th {USENIX} Symposium on Networked Systems Design and Implementation ({NSDI} 17)*, 499–513.
- Gowda, M., Dhekne, A., Shen, S., Choudhury, R. R., Yang, S. X., Yang, L., Golwalkar, S. and Essanian, A. (2018) Iot platform for sports analytics. *GetMobile: Mobile Computing and Communications*, **21**, 8–14.

- Holbrook, M., Hobbs, J. and Lucey, P. (2019) Rugby-bot: Utilizing multi-task learning & fine-grained features for rugby league analysis. *arXiv preprint arXiv:1910.07410*.
- Hossain, H. S., Khan, M. A. A. H. and Roy, N. (2017) Soccermate: A personal soccer attribute profiler using wearables. In *2017 IEEE International Conference on Pervasive Computing and Communications Workshops (PerCom Workshops)*, 164–169. IEEE.
- Hsu, Y.-L., Yang, S.-C., Chang, H.-C. and Lai, H.-C. (2018) Human daily and sport activity recognition using a wearable inertial sensor network. *IEEE Access*, **6**, 31715–31728.
- Ikram, M. A., Alshehri, M. D. and Hussain, F. K. (2015) Architecture of an iot-based system for football supervision (iot football). In *2015 IEEE 2nd World Forum on Internet of Things (WF-IoT)*, 69–74. IEEE.
- Jia, H., Hu, Y., Chen, Y., Ren, C., Lv, T., Fan, C. and Zhang, C. (2020) Fever basketball: A complex, flexible, and asynchronized sports game environment for multi-agent reinforcement learning. *arXiv preprint arXiv:2012.03204*.
- Kadu, H. and Kuo, C.-C. J. (2014) Automatic human mocap data classification. *IEEE Transactions on Multimedia*, **16**, 2191–2202.
- Khan, M. A. A. H., Roy, N. and Misra, A. (2018) Scaling human activity recognition via deep learning-based domain adaptation. In *2018 IEEE International Conference on Pervasive Computing and Communications (PerCom)*, 1–9.
- Kiang, C. T., Yoong, C. K. and Spowage, A. (2009a) Local sensor system for badminton smash analysis. In *2009 IEEE Instrumentation and Measurement Technology Conference*, 883–888. IEEE.
- Kiang, C. T., Yoong, C. K. and Spowage, A. C. (2009b) Local sensor system for badminton smash analysis. *2009 IEEE Instrumentation and Measurement Technology Conference*, 883–888.
- Kirimtat, A., Krejcar, O., Selamat, A. and Herrera-Viedma, E. (2020) Flir vs seek thermal cameras in biomedicine: comparative diagnosis through infrared thermography. *BMC bioinformatics*, **21**, 1–10.
- Koshkina, M., Pidaparthi, H. and Elder, J. H. (2021) Contrastive learning for sports video: Unsupervised player classification. In *Proceedings of the IEEE/CVF Conference on Computer Vision and Pattern Recognition*, 4528–4536.
- Le, H. M., Carr, P., Yue, Y. and Lucey, P. (2017) Data-driven ghosting using deep imitation learning.
- Li, L. and Li Fei-Fei (2007) What, where and who? classifying events by scene and object recognition. In *2007 IEEE 11th International Conference on Computer Vision*, 1–8.
- Lin, J., Chang, C.-W., Ik, T.-U. and Tseng, Y.-C. (2020) Sensor-based badminton stroke classification by machine learning methods. In *2020 International Conference on Pervasive Artificial Intelligence (ICPAI)*, 94–100.
- Liu, G. and Schulte, O. (2018) Deep reinforcement learning in ice hockey for context-aware player evaluation. *arXiv preprint arXiv:1805.11088*.
- Ludwig, K., Scherer, S., Einfalt, M. and Lienhart, R. (2021) Self-supervised learning for human pose estimation in sports. In *2021 IEEE International Conference on Multimedia & Expo Workshops (ICMEW)*, 1–6. IEEE.
- Luo, Y. (2020) *Inverse reinforcement learning for team sports: Valuing actions and players*. Ph.D. thesis, Applied Sciences: School of Computing Science.
- Luo, Y., Schulte, O. and Poupart, P. (2020) Inverse reinforcement learning for team sports: Valuing actions and players. In *Proceedings of the Twenty-Ninth International Joint Conference on Artificial Intelligence, IJCAI-20* (ed. C. Bessiere), 3356–3363. International Joint Conferences on Artificial Intelligence Organization. URL: <https://doi.org/10.24963/ijcai.2020/464>. Main track.
- M460 (2021) <https://www.polar.com/en/products/pro/M460-gps-bike-computer>.

- Malawski, F. and Kwolek, B. (2016) Classification of basic footwork in fencing using accelerometer. In *2016 Signal Processing: Algorithms, Architectures, Arrangements, and Applications (SPA)*, 51–55. IEEE.
- Manafifard, M., Ebadi, H. and Moghaddam, H. A. (2017) A survey on player tracking in soccer videos. *Computer Vision and Image Understanding*, **159**, 19–46.
- Maszczyk, A., Gołaś, A., Pietraszewski, P., Rocznio, R., Zając, A. and Stanula, A. (2014) Application of neural and regression models in sports results prediction. *Procedia-Social and Behavioral Sciences*, **117**, 482–487.
- McNally, W., Vats, K., Pinto, T., Dulhanty, C., McPhee, J. and Wong, A. (2019) GolfdB: A video database for golf swing sequencing. In *Proceedings of the IEEE/CVF Conference on Computer Vision and Pattern Recognition (CVPR) Workshops*.
- MI (2021) <https://www.mi.com/global/mi-smart-band-5/r>.
- Mlakar, M. and Luštrek, M. (2017) Analyzing tennis game through sensor data with machine learning and multi-objective optimization. In *Proceedings of the 2017 ACM International Joint Conference on Pervasive and Ubiquitous Computing and Proceedings of the 2017 ACM International Symposium on Wearable Computers*, 153–156.
- Moon, S., Lee, J., Nam, D., Kim, H. and Kim, W. (2017) A comparative study on multi-object tracking methods for sports events. In *2017 19th International Conference on Advanced Communication Technology (ICACT)*, 883–885. IEEE.
- Nike (2021) <https://wearablezone.com/companies/nike/>.
- Nistala, A. and Guttag, J. (2019) Using deep learning to understand patterns of player movement in the nba. In *Proceedings of the MIT Sloan Sports Analytics Conference*, 1–14.
- Ó Conaire, C., Connaghan, D., Kelly, P., O'Connor, N. E., Gaffney, M. and Buckley, J. (2010) Combining inertial and visual sensing for human action recognition in tennis. In *Proceedings of the first ACM international workshop on Analysis and retrieval of tracked events and motion in imagery streams*, 51–56.
- Pan, L. (2019) A big data-based data mining tool for physical education and technical and tactical analysis. *International Journal of Emerging Technologies in Learning*, **14**.
- Pan, S. J. and Yang, Q. (2010) A survey on transfer learning. *IEEE Transactions on Knowledge and Data Engineering*, **22**, 1345–1359.
- Pei, W., Wang, J., Xu, X., Wu, Z. and Du, X. (2017) An embedded 6-axis sensor based recognition for tennis stroke. In *2017 IEEE International Conference on Consumer Electronics (ICCE)*, 55–58. IEEE.
- Piergiovanni, A. and Ryoo, M. S. (2018) Fine-grained activity recognition in baseball videos. In *Proceedings of the IEEE Conference on Computer Vision and Pattern Recognition (CVPR) Workshops*.
- Qi, M., Wang, Y., Li, A. and Luo, J. (2019) Sports video captioning via attentive motion representation and group relationship modeling. *IEEE Transactions on Circuits and Systems for Video Technology*, **30**, 2617–2633.
- Rahmad, N. A., As'ari, M. A., Ibrahim, M. F., Suffri, N. A. J. and Rangasamy, K. (2019) Vision based automated badminton action recognition using the new local convolutional neural network extractor. In *International Conference on Movement, Health and Exercise*, 290–298. Springer.
- Raina, R., Battle, A., Lee, H., Packer, B. and Ng, A. Y. (2007) Self-taught learning: Transfer learning from unlabeled data. In *Proceedings of the 24th International Conference on Machine Learning, ICML '07*, 759–766. New York, NY, USA: Association for Computing Machinery. URL: <https://doi.org/10.1145/1273496.1273592>.
- Reno, V., Mosca, N., Marani, R., Nitti, M., D'Orazio, T. and Stella, E. (2018) Convolutional neural networks based ball detection in tennis games. In *Proceedings of the IEEE Conference on Computer Vision and Pattern Recognition (CVPR) Workshops*.

- Severini, T. A. (2020) *Analytic methods in sports: Using mathematics and statistics to understand data from baseball, football, basketball, and other sports*. Chapman and Hall/CRC.
- Sharma, M., Srivastava, R., Anand, A., Prakash, D. and Kaligounder, L. (2017) Wearable motion sensor based phasic analysis of tennis serve for performance feedback. In *2017 IEEE International Conference on Acoustics, Speech and Signal Processing (ICASSP)*, 5945–5949. IEEE.
- Sheehan, W. B., Tribolet, R., Novak, A. R., Fransen, J. and Watsford, M. L. (2022) A holistic analysis of collective behaviour and team performance in australian football via structural equation modelling. *Science and Medicine in Football*, 1–10.
- Shih, H.-C. (2017) A survey of content-aware video analysis for sports. *IEEE Transactions on Circuits and Systems for Video Technology*, **28**, 1212–1231.
- Simi (2021) <http://www.simi.com/en/applications/sport.html>.
- SMR600 (2021) <https://www.samsung.com/ca/support/mobile-devices/gear-sport-how-do-i-use-the-24-hour-activity-tracker-on-my-samsung-gear-sport/>.
- Soccer, Z. (2021) <https://www.zepp.com/en-us/>.
- Soomro, K., Zamir, A. R. and Shah, M. (2012) Ucf101: A dataset of 101 human actions classes from videos in the wild. *arXiv preprint arXiv:1212.0402*.
- Spektacom (2021) <https://www.spektacom.com/>.
- Sporttechie (2021) <https://www.sporttechie.com/xerox-parc-nextflex-ucsd-saliva-mouthguard-athlete-fatigue/>.
- Steels, T., Van Herbruggen, B., Fontaine, J., De Pessemer, T., Plets, D. and De Poorter, E. (2020) Badminton activity recognition using accelerometer data. *Sensors*, **20**, 4685.
- Suunto (2021) <https://www.suunto.com/Products/sports-watches/suunto-7/suunto-7-black-lime/>.
- Thomas, G., Gade, R., Moeslund, T. B., Carr, P. and Hilton, A. (2017) Computer vision for sports: Current applications and research topics. *Computer Vision and Image Understanding*, **159**, 3–18.
- Tsunoda, T., Komori, Y., Matsugu, M. and Harada, T. (2017) Football action recognition using hierarchical lstm. In *Proceedings of the IEEE Conference on Computer Vision and Pattern Recognition (CVPR) Workshops*.
- Tuyts, K., Omidshafiei, S., Muller, P., Wang, Z., Connor, J., Hennes, D., Graham, I., Spearman, W., Waskett, T., Steel, D. et al. (2021) Game plan: What ai can do for football, and what football can do for ai. *Journal of Artificial Intelligence Research*, **71**, 41–88.
- Valade, A., Costes, A., Bouillod, A., Mangin, M., Acco, P., Soto-Romero, G., Fourniols, J.-Y. and Grappe, F. (2016) Embedded sensors system applied to wearable motion analysis in sports. In *BIODEVICES*, 170–175.
- Vanderplaetse, B. and Dupont, S. (2020) Improved soccer action spotting using both audio and video streams. In *Proceedings of the IEEE/CVF Conference on Computer Vision and Pattern Recognition (CVPR) Workshops*.
- Vats, K., Fani, M., Walters, P., Clausi, D. A. and Zelek, J. (2020) Event detection in coarsely annotated sports videos via parallel multi-receptive field 1d convolutions. In *Proceedings of the IEEE/CVF Conference on Computer Vision and Pattern Recognition (CVPR) Workshops*.
- Vibration (2021) <https://www.te.com/usa-en/products/sensors/vibration-sensors.html>.
- Voeikov, R., Falaleev, N. and Baikulov, R. (2020) Ttnet: Real-time temporal and spatial video analysis of table tennis. In *The IEEE/CVF Conference on Computer Vision and Pattern Recognition (CVPR) Workshops*.

- Von Braun, M.-S., Frenzel, P., Kading, C. and Fuchs, M. (2020) Utilizing mask r-cnn for waterline detection in canoe sprint video analysis. In *Proceedings of the IEEE/CVF Conference on Computer Vision and Pattern Recognition Workshops*, 876–877.
- Waltner, G., Mauthner, T. and Bischof, H. (2014) Indoor activity detection and recognition for sport games analysis. *arXiv preprint arXiv:1404.6413*.
- Wang, J., Fox, I., Skaza, J., Linck, N., Singh, S. and Wiens, J. (2018) The advantage of doubling: a deep reinforcement learning approach to studying the double team in the nba. *arXiv preprint arXiv:1803.02940*.
- Whiteside, D., Cant, O., Connolly, M. and Reid, M. (2017) Monitoring hitting load in tennis using inertial sensors and machine learning. *International journal of sports physiology and performance*, **12**, 1212–1217.
- Wu, E., Nozawa, T., Perteneder, F. and Koike, H. (2020) Vr alpine ski training augmentation using visual cues of leading skier. In *Proceedings of the IEEE/CVF Conference on Computer Vision and Pattern Recognition (CVPR) Workshops*.
- Xia, F., Wang, W., Bekele, T. M. and Liu, H. (2017) Big scholarly data: A survey. *IEEE Transactions on Big Data*, **3**, 18–35.
- Xian, Y., Lampert, C. H., Schiele, B. and Akata, Z. (2018) Zero-shot learning—a comprehensive evaluation of the good, the bad and the ugly. *IEEE transactions on pattern analysis and machine intelligence*, **41**, 2251–2265.
- Yu, H., Cheng, S., Ni, B., Wang, M., Zhang, J. and Yang, X. (2018) Fine-grained video captioning for sports narrative. In *Proceedings of the IEEE Conference on Computer Vision and Pattern Recognition*, 6006–6015.
- Zalluhoglu, C. and Ikizler-Cinbis, N. (2020) Collective sports: A multi-task dataset for collective activity recognition. *Image and Vision Computing*, **94**, 103870.
- Zhao, H., Wang, S., Zhou, G. and Jung, W. (2019a) Tenniseye: tennis ball speed estimation using a racket-mounted motion sensor. In *Proceedings of the 18th International Conference on Information Processing in Sensor Networks*, 241–252.
- Zhao, Y., Borovikov, I., Rupert, J., Somers, C. and Beirami, A. (2019b) On multi-agent learning in team sports games. *arXiv preprint arXiv:1906.10124*.
- Zhou, B., Koerger, H., Wirth, M., Zwick, C., Martindale, C., Cruz, H., Eskofier, B. and Lukowicz, P. (2016) Smart soccer shoe: monitoring foot-ball interaction with shoe integrated textile pressure sensor matrix. In *Proceedings of the 2016 ACM International Symposium on Wearable Computers*, 64–71.
- Zhuang, Z. and Xue, Y. (2019) Sport-related human activity detection and recognition using a smartwatch. *Sensors*, **19**, 5001.