

Creative Commons Attribution 4.0 International (CC BY 4.0)

<https://creativecommons.org/licenses/by/4.0/>

Access to this work was provided by the University of Maryland, Baltimore County (UMBC) ScholarWorks@UMBC digital repository on the Maryland Shared Open Access (MD-SOAR) platform.

Please provide feedback

Please support the ScholarWorks@UMBC repository by emailing scholarworks-group@umbc.edu and telling us what having access to this work means to you and why it's important to you. Thank you.



AXIS White Paper

Prospects for AGN Studies with AXIS: AGN Fueling – Resolving Hot Gas inside Bondi Radius of SMBHs

Ka-Wah Wong ¹, Helen Russell ², Jimmy Irwin ³, Nico Cappelluti ⁴ and Adi Foord ⁵

¹ Department of Physics, SUNY Brockport, Brockport, NY, 14420, USA; kwong@brockport.edu

² School of Physics & Astronomy, University of Nottingham, University Park, Nottingham NG7 2RD, UK

³ Department of Physics and Astronomy, The University of Alabama, Tuscaloosa, AL 35487, USA

⁴ Department of Physics, University of Miami, Coral Gables, FL 33124, USA

⁵ Department of Physics, University of Maryland Baltimore County, 1000 Hilltop Cir, Baltimore, MD 21250, USA

Abstract: Hot gas around a supermassive black hole (SMBH) should be captured within the gravitational “sphere of influence”, characterized by the Bondi radius. Deep *Chandra* observations have spatially resolved the Bondi radii of at least five nearby SMBHs. Contrary to earlier hot accretion models that predicted a steep temperature increase within the Bondi radius, none of the resolved temperature profiles exhibit such an increase. The temperature inside the Bondi radius appears to be complex, indicative of a multi-temperature phase of hot gas with a cooler component at about 0.2–0.3 keV. The density profiles within the Bondi regions are shallow, suggesting the presence of strong outflows. These findings might be explained by recent realistic numerical simulations that suggest that large-scale accretion inside the Bondi radius can be chaotic, with cooler gas raining down in some directions and hotter gas outflowing in others. With an angular resolution similar to *Chandra* and a significantly larger collecting area, AXIS will collect enough photons to map the emerging accretion flow within and around the “sphere of influence” of a sample of active galactic nuclei (AGNs). AXIS will reveal transitions in the inflow that ultimately fuels the AGN, as well as outflows that provide feedback to the environment. *This White Paper is part of a series commissioned for the AXIS Probe Concept Mission; additional AXIS White Papers can be found at the [AXIS website](#) with a mission overview [here](#).*

Contents

1	Introduction	2
2	Current status in resolving the hot gas within the Bondi radius of SMBHs	3
3	Prospects for Bondi radius studies with AXIS	5
	References	6

List of Figures

1	Resolved Bondi regions with <i>Chandra</i>	3
2	Multiphase gas inside Bondi radius	4
3	Sample of supermassive black holes for AXIS	5

1. Introduction

Supermassive black holes (SMBHs) are ubiquitous in the centers of galaxies [17]. Accretion processes determine the growth of SMBHs and feedback mechanisms play a critical role in the evolution of their host galaxies [12,20]. Understanding how SMBHs are fueled from the surroundings and how matter and energy are transported back to the environment is important for understanding the cosmic ecosystem.

Immersed in the diffused hot gas of the host galaxy, the gravitational potential of the black hole dominates the thermal energy of the hot gas inside the “sphere of influence,” which is defined by the characteristic Bondi radius, $R_B = 2GM_{\text{BH}}/c_s^2$, where M_{BH} is the mass of the black hole and c_s is the sound speed of the gas at a distance far away from the black hole [9]. Although the Bondi accretion model is likely an oversimplification of actual accretion processes, it provides a baseline for theoretical and observational comparisons of different accretion models. Moreover, the inferred Bondi accretion rate is of great interest for a wide range of applications, such as the possible correlation between Bondi accretion rate and AGN feedback power [e.g., 2,34], and the accretion rate and feedback efficiency used for cosmological simulations [e.g., 25]. More importantly, direct study of the hot gas within and around the Bondi “sphere of influence” is crucial for understanding the accretion processes that begin when the gas begins to be captured by the gravitational pull of the black hole [see, e.g., 5,10,14,28].

Unlike the most powerful AGNs or quasars radiating at about 10% Eddington luminosity (L_{Edd}), which are very rare in the SMBH population, most of the SMBHs are low-luminosity AGNs (LLAGNs) radiating at $\ll L_{\text{Edd}}$. At most about a few percent of the SMBHs are shining at $\sim 10^{-5}L_{\text{Edd}}$, while most of the SMBHs are much quieter ($\sim 10^{-8}L_{\text{Edd}}$) [17]. It is widely believed that those AGNs radiating at $\sim 10\%L_{\text{Edd}}$ are accreting close to the Eddington rate of \dot{M}_{Edd} in a cold accretion mode, with the classical optically thick and geometrically thin alpha-disk where most of the radiation is coming from the disk region close to the SMBHs. For accretion rates $< 0.01\dot{M}_{\text{Edd}}$, the accretion is believed to be operating in the hot accretion mode, where the accretion flow is optically thin and geometrically thick [e.g., Figure 13 in 17]. However, it is not simply that they are starved for gas to explain such low luminosity.

Extensive theoretical work has been conducted to understand why LLAGNs are under-luminous. It has been suggested that during the hot accretion process, most of the energy in the gas is carried by the ions and is advected into the black hole before it has a chance to radiate much energy (advection-dominated accretion flows, or ADAFs; [18,22,29]). It is also possible that matter passing through the Bondi region does not reach the event horizon of the black hole, but either circulates in convective eddies (convective dominated advection flows or CDAFs; [1,21,27], or some of the gas actually escapes the potential of the black hole in an outflow (such as advection-dominated inflow-outflow solutions or ADIOS; [7,8]), or variations on these themes. These models can collectively be classified as radiatively inefficiently accretion flow (RIAF) models. A more comprehensive review of these hot accretion models, with more detailed numerical simulations, can be found in Yuan & Narayan [41].

To test and distinguish these RIAF models, one might compare the predictions with the X-ray properties of the hot gas flowing into the Bondi region. Notably, all of these early hot-accretion models predict a temperature increase towards the center due to the gravitational influence of the black holes. However, the density slope of hot gas inside the Bondi radius strongly depends on the specific RIAF models. A direct measurement of the temperature and density profile of the hot X-ray emitting gas both inside and around the Bondi radius is key to understanding and constraining the RIAF models. Yet, observational constraints have proven to be challenging due to the small angular scale of the Bondi radius of black holes. Even for the closest SMBHs, the angular sizes of the Bondi radii are on the order of a few arcseconds or less (Figure 3 below).

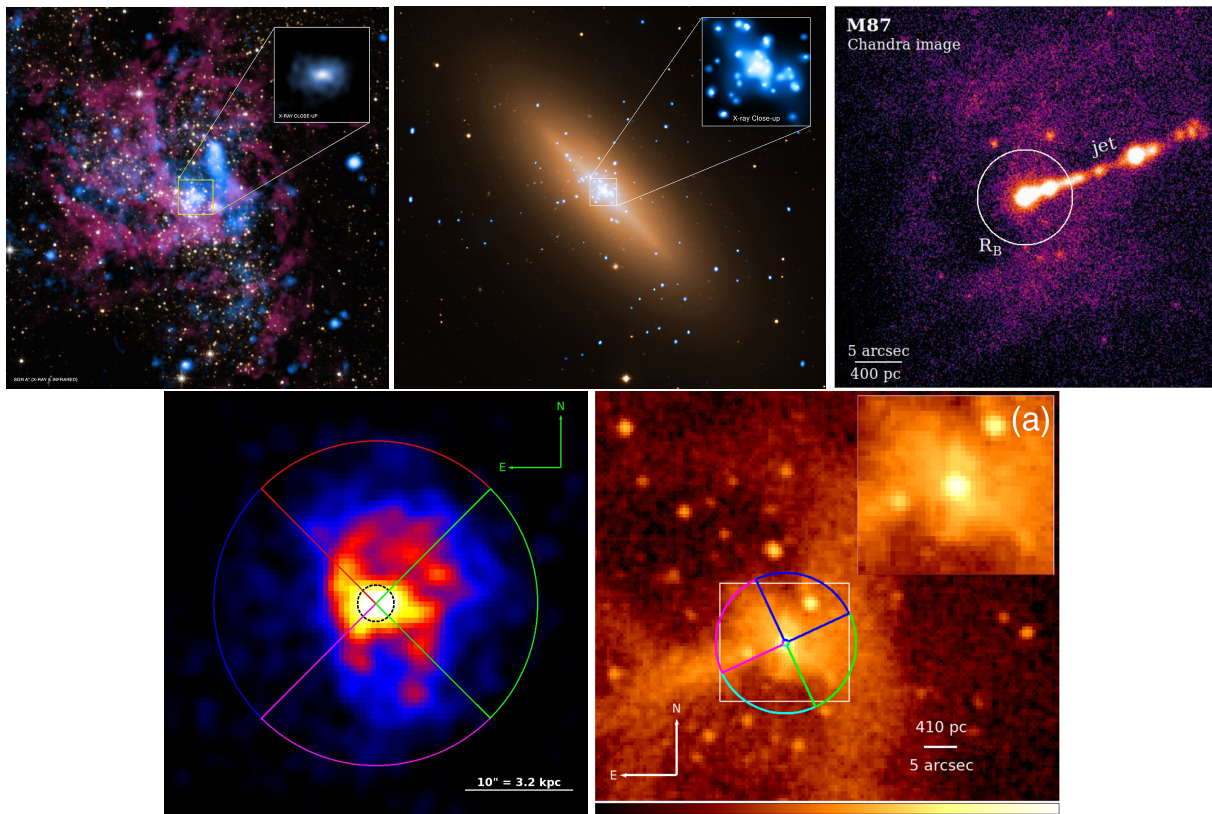


Figure 1. LLAGNs and their host galaxies with Bondi regions spatially resolved with *Chandra*. From upper left to lower right: (a) Sgr A* [37], (b) NGC 3115 [38,39], (c) M87 [32,33], (d) NGC 1600 [31], and (e) M84 [6]. In the first two panels, X-ray emission is shown in blue, and is also visible in the insets (image credits: NASA/CXC/SAO). The remaining panels are X-ray images.

2. Current status in resolving the hot gas within the Bondi radius of SMBHs

Thanks to the sub-arcsec resolution of *Chandra*, a few of the Bondi regions have finally been resolved and studied in detail [5,6,31–33,37–39]. Figure 1 shows the X-ray images of these Bondi regions; all of these regions belong to LLAGNs and are believed to be undergoing hot accretion. Although two of these systems were the targets of *Chandra* visionary projects [Sgr A* and NGC 3115, 37–39], the angular resolution, spectral capabilities, and photon statistics were just barely adequate for the task, resulting in data that necessitate further study. In Sgr A*, the flat density profile of the gas inflow implies the presence of an outflow that expels more than 99% of the matter initially captured at the Bondi radius [37]. NGC 3115 has one of the largest Bondi regions in angular scale, approximately 2.4–4.8 arcsec [38,39]. Hot gas inside the Bondi region of NGC 3115 has been clearly resolved, providing the sharpest view of the accretion flow to date (Figure 2). A flattening of the density profile within the Bondi radius of NGC 3115 also indicates the presence of an outflow. The measured density profile and inferred outflow have provided important constraints for modeling the full spectral energy distributions (SED) of RIAF modes [e.g., 4,11,13,19,24].

One of the most surprising results regarding NGC 3115 is the absence of a gas temperature increase towards the center (right panel in Figure 2). This finding is in sharp contrast to all the earlier RIAF models. The temperature inside the Bondi radius appears to be complex, indicative of a multi-temperature phase of hot gas. More specifically, the X-ray spectrum inside the Bondi radius includes a hotter gas component (~ 1 keV) and a cooler one (~ 0.3 keV). The gas may be cooling out of the X-ray hot phase and feeding the

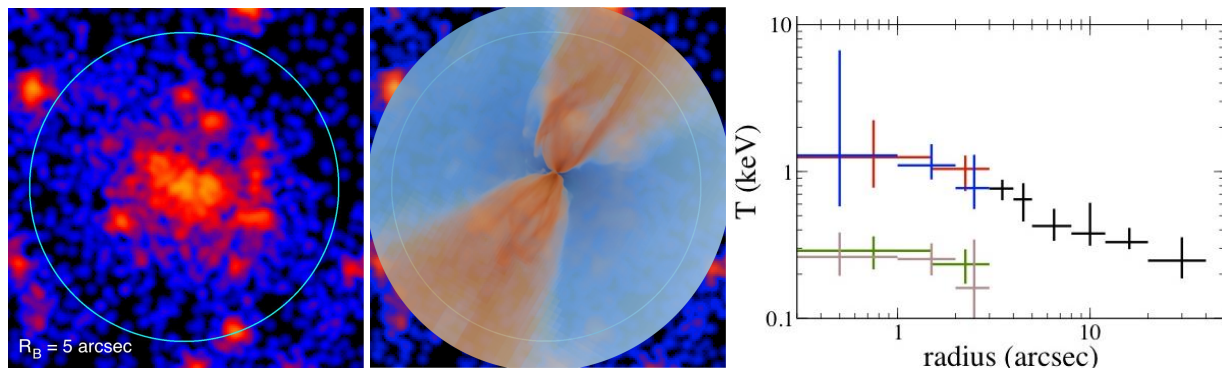


Figure 2. (a) A megasecond *Chandra* image of NGC 3115 inside the Bondi radius of about 5 arcsec (circle) [38]. Different colors represent different intensity levels, with the brightest region at the center. (b) Multiphase inflow-outflow simulation of a LLAGN overlaid on the *Chandra* image [Qiu et al. in preparation]. The infalling directions (shown in blue) are cooler, while the outflow directions (shown in orange) are hotter. The simulation is not specifically tailored to NGC 3115, but is shown here to illustrate the potential of using AXIS temperature maps to test the multiphase model. (c) Temperature profiles of NGC 3115 featuring a hotter component of about 1 keV and a cooler component of about 0.3 keV inside about 3 arcsec using a two-component model [38]. Different colors represent different radial binning schemes. A single temperature model fit would give a drop in temperature toward the center [see Figure 3 in 38].

rotating gas disk, rather than free falling onto the black hole. Indeed, more realistic numerical simulations suggest that the large-scale accretion inside the Bondi radius can be more chaotic [e.g., 26], with cooler gas raining down in some directions and hotter gas outflowing in the others [e.g., 15,16]. Additional physical factors such as conduction, stellar feedback, viscosity, and galactic potential have also been investigated to explain the observed temperature and density measurements [e.g., 3,35,36,40].

M87 also has one of the largest Bondi radii [~ 5 arcsec; 32,33]. It is the most gas rich system among those with resolved Bondi radii, providing us with very high photon statistics to study the hot gas spectrum in more detail. Consistent with the results of NGC 3115, there is also no evidence for the expected temperature increase within the Bondi radius. This suggests that the hot gas structure is not dictated by the SMBH's potential and, together with the shallow density profile, indicates that the classical Bondi or ADAF formalism with pure accretion may not be applicable. In stark contradiction to most theoretical calculations, these observations suggest that the gas flows within the Bondi radius are a complex mixture of inflow fueling the black hole and powerful outflows.

The evidence of hot gas existing in multi-temperature phase is very strong in M87, with the possibility of a mini cooling flow of temperature down to ~ 0.2 keV inside the smallest radius resolved by *Chandra* [33]. It is possible that the gas can further cool down to lower temperature but was not detected with *Chandra* due to the limitation of its soft response. With high sensitive of AXIS in soft X-rays [30], it will be able search for even cooler gas structure inside Bondi radii of M87 and other LLAGNs.

Recently, the Bondi regions of two additional LLAGNs, NGC 1600 and M84, have been resolved by *Chandra* [6,31]. The results are very consistent with previous studies. Notably, neither displays the temperature increase toward the center that is predicted by earlier RIAF models. Both exhibit fairly flat density profiles, which is more consistent with significant gas outflow. Multi-temperature hot gas has also been significantly detected in NGC 1600. However, there is no evidence of multi-temperature gas in M84, perhaps due to its more uniform temperature or the presence of cooler gas below 0.2 keV that could not be detected with *Chandra*. In any case, multi-temperature seems to be quite typical inside the Bondi radius of SMBHs. A more detailed spectral analysis of the multi-temperature phase would require significantly higher photon statistics.

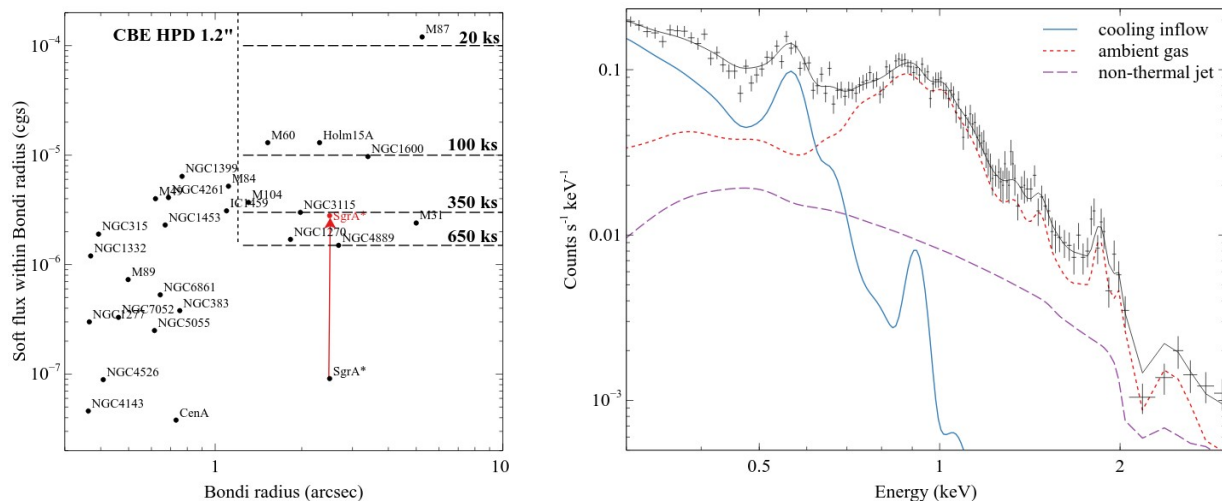


Figure 3. (a) Distribution of the sizes of the Bondi radius¹ for a sample of supermassive black holes. The vertical line separates samples that can be resolved with AXIS's current best estimate HPD of 1.2 arcsec, illustrating its ability to measure the Bondi radius in a significant number of sources. Exposure times required for at least 3000 counts in the soft band 0.5–1 keV, with the exception of Sgr A* where the estimation was based on hard flux (highlighted in red) due to high absorption in soft X-rays. The total number of counts across the full energy range would be significantly higher. (b) Simulated AXIS spectrum of M87 with 100 ks exposure for a region with the size of AXIS's half power diameter (HPD). AXIS will collect a total of $\sim 10,000$ photon counts in 0.3–10 keV (including the thermal gas emission and the non-thermal emissions from the AGN and the jet), while *Chandra* can only collect for about 170 counts in 0.5–7 keV with the same exposure. This allows for a very high spatial resolution temperature map to study multi-temperature gas inside the Bondi radius of M87 in great detail.

3. Prospects for Bondi radius studies with AXIS

Although the current studies were somewhat limited by photon statistics, they have supported the idea that LLAGNs are generally associated with strong outflow, and in the most extreme cases, take the form of realistic jets (e.g., M87). The connection between hot accretion flows and outflow/jets has been extensively discussed in Yuan & Narayan [41]. A more detailed study of hot gas inside and near the Bondi radius of SMBHs, using the finest spatial resolution, will be crucial for understanding both the accretion mechanism and feedback process.

With the current baseline spatial resolution of 1.5 arcsec and the current best estimate of 1.2 arcsec (Half Power Diameter, HPD), AXIS will have a resolution very similar to *Chandra* but with a significantly larger effective area for collecting photons. This will enable us to resolve and map the emerging hot accretion flow within and around the Bondi radius of about 8 nearby AGNs (Figure 3). AXIS will reveal transitions in the inflow that ultimately fuels the AGN and outflows along the jet-axis that limit the accretion rate.

With the estimated exposures listed in Figure 3, AXIS will be able to collect at least 3000 gas counts in the soft band (0.5–1 keV) within R_B , enabling us to measure density and temperature with less than a

¹ It should be noted that the concept of Bondi radius is not well defined in a realistic system due to the multi-temperature nature of the hot gas and the non-trivial outer boundary condition. Nevertheless, we can still estimate the size of the Bondi radius observationally to characterize the rough size of the accretion region. However, the sizes shown here are only approximate, as we assume the hot gas temperature to be 0.5 keV, which underestimates the Bondi radii for cooler systems.

10% uncertainty. The total number of counts across the full energy range would be significantly higher. Multi-temperature gas with a cooler component has been detected in three LLAGNs, which has provided important constraints on theoretical models of the accretion flow and feedback models. The larger sample with higher photon statistics will allow us to search for multi-temperature signature, which appears to be common. The sample also contains a range of AGN/outflow/jet activities (e.g., from NGC 3115 with no AGN activity, to NGC 1600 with moderate activity, to M87 with a relativistic jet), allowing us to study accretion and outflow in a diverse population of systems and to search for a correlation with jet power.

The best targets with the largest Bondi radii, such as NGC 3115 and M87, will be resolved into many more regions, allowing a more detailed comparison with numerical simulations that predict cooler gas in the accretion directions and hotter gas in the outflow directions (e.g., Figure 2). Hot gas around and beyond the Bondi regions will also be mapped with the highest possible resolutions, allowing us to understand the interplay between large-scale accretion and feedback to the environment. This can also be done for those LLAGNs with Bondi radii just a bit too small to be resolved, significantly increasing the sample size.

The gas structure on these scales is key to understanding the following questions: How are AGNs fueled? How can an AGN respond to the large-scale cooling rate? How and why do AGNs evolve from a quasar-era peak to local quiescence? To answer these bigger questions, deep *Chandra* observations have already resolved Bondi radius in a handful of nearby LLAGNs, suggesting strong outflows expelling most of the gas in all systems and rapidly cooling inflow in M87. The next step is to test whether these processes are sufficient to power the AGN in nearby systems and whether there is a correlation with jet power. With the decreased soft response, such studies are now beyond the capabilities of *Chandra*. AXIS would be an excellent choice to carry forward this research. The science addressed by AXIS also directly ties to the Astro2020 Decadal Survey's theme of the Cosmic Ecosystem in Stellar and Black Hole Feedback, which seeks to understand "how the energy from the black hole couples to the surrounding gas" [23].

Acknowledgments: We kindly acknowledge the AXIS team for their outstanding scientific and technical work over the past year. This work is the result of several months of discussion in the AXIS-AGN and AXIS-GALAXY SWGs. KW acknowledges support from SUNY Brockport.

References:

1. Abramowicz, M. A., Igumenshchev, I. V., Quataert, E., & Narayan, R. 2002, [ApJ](#), **565**, 1101
2. Allen, S. W., Dunn, R. J. H., Fabian, A. C., Taylor, G. B., & Reynolds, C. S. 2006, [MNRAS](#), **372**, 21
3. Almeida, I., & Nemmen, R. 2020, [MNRAS](#), **492**, 2553
4. Almeida, I., Nemmen, R., Wong, K.-W., Wu, Q., & Irwin, J. A. 2018, [MNRAS](#), **475**, 5398
5. Baganoff, F. K., Maeda, Y., Morris, M., et al. 2003, [ApJ](#), **591**, 891
6. Bambic, C. J., Russell, H. R., Reynolds, C. S., et al. 2023, [MNRAS](#), **522**, 4374
7. Begelman, M. C. 2012, [MNRAS](#), **420**, 2912
8. Blandford, R. D., & Begelman, M. C. 1999, [MNRAS](#), **303**, L1
9. Bondi, H. 1952, [MNRAS](#), **112**, 195
10. Brighenti, F., & Mathews, W. G. 1999, [ApJ](#), **527**, L89
11. Broderick, A. E., Fish, V. L., Johnson, M. D., et al. 2016, [ApJ](#), **820**, 137
12. Fabian, A. C. 2012, [ARA&A](#), **50**, 455
13. Feng, J., Wu, Q., & Lu, R.-S. 2016, [ApJ](#), **830**, 6
14. Garcia, M. R., Hextall, R., Baganoff, F. K., et al. 2010, [ApJ](#), **710**, 755
15. Gaspari, M., Brighenti, F., & Temi, P. 2015, [A&A](#), **579**, A62
16. Gaspari, M., Ruszkowski, M., & Oh, S. P. 2013, [MNRAS](#), **432**, 3401
17. Ho, L. C. 2008, [ARA&A](#), **46**, 475
18. Ichimaru, S. 1977, [ApJ](#), **214**, 840
19. Ma, R.-Y., Roberts, S. R., Li, Y.-P., & Wang, Q. D. 2019, [MNRAS](#), **483**, 5614

20. McNamara, B. R., & Nulsen, P. E. J. 2007, [ARA&A](#), **45**, 117
21. Narayan, R., Igumenshchev, I. V., & Abramowicz, M. A. 2000, [ApJ](#), **539**, 798
22. Narayan, R., & Yi, I. 1994, [ApJ](#), **428**, L13
23. National Academies of Sciences, Engineering, M. 2021, Pathways to Discovery in Astronomy and Astrophysics for the 2020s (Washington, DC: The National Academies Press)
24. Nemmen, R. S., Storch-Bergmann, T., & Eracleous, M. 2014, [MNRAS](#), **438**, 2804
25. Pillepich, A., Springel, V., Nelson, D., et al. 2018, [MNRAS](#), **473**, 4077
26. Prasad, D., Sharma, P., & Babul, A. 2017, [MNRAS](#), **471**, 1531
27. Quataert, E., & Gruzinov, A. 2000, [ApJ](#), **539**, 809
28. Quataert, E., & Narayan, R. 2000, [ApJ](#), **528**, 236
29. Rees, M. J., Begelman, M. C., Blandford, R. D., & Phinney, E. S. 1982, [Nature](#), **295**, 17
30. Reynolds, C. S., Kara, E. A., Mushotzky, R. F., et al. 2023, [arXiv e-prints](#), [arXiv:2311.00780](#)
31. Runge, J., & Walker, S. A. 2021, [MNRAS](#), **502**, 5487
32. Russell, H. R., Fabian, A. C., McNamara, B. R., & Broderick, A. E. 2015, [MNRAS](#), **451**, 588
33. Russell, H. R., Fabian, A. C., McNamara, B. R., et al. 2018, [MNRAS](#), **477**, 3583
34. Russell, H. R., McNamara, B. R., Edge, A. C., et al. 2013, [MNRAS](#), **432**, 530
35. Shcherbakov, R. V., Wong, K.-W., Irwin, J. A., & Reynolds, C. S. 2014, [ApJ](#), **782**, 103
36. Sun, H.-W., & Yang, X.-H. 2021, [MNRAS](#), **505**, 4129
37. Wang, Q. D., Nowak, M. A., Markoff, S. B., et al. 2013, [Science](#), **341**, 981
38. Wong, K.-W., Irwin, J. A., Shcherbakov, R. V., et al. 2014, [ApJ](#), **780**, 9
39. Wong, K.-W., Irwin, J. A., Yukita, M., et al. 2011, [ApJ](#), **736**, L23
40. Yao, Z., & Gan, Z. 2020, [MNRAS](#), **492**, 444
41. Yuan, F., & Narayan, R. 2014, [ARA&A](#), **52**, 529