This work was written as part of one of the author's official duties as an Employee of the United States Government and is therefore a work of the United States Government. In accordance with 17 U.S.C. 105, no copyright protection is available for such works under U.S. Law. Access to this work was provided by the University of Maryland, Baltimore County (UMBC) ScholarWorks@UMBC digital repository on the Maryland Shared Open Access (MD-SOAR) platform.

# Please provide feedback

Please support the ScholarWorks@UMBC repository by emailing <a href="mailto:scholarworks-group@umbc.edu">scholarworks-group@umbc.edu</a> and telling us what having access to this work means to you and why it's important to you. Thank you.



# Large-scale H<sub>I</sub> in nearby radio galaxies – II. The nature of classical low-power radio sources

B. H. C. Emonts, <sup>1\*</sup>† R. Morganti, <sup>2,3</sup> C. Struve, <sup>2,3</sup> T. A. Oosterloo, <sup>2,3</sup> G. van Moorsel, <sup>4</sup> C. N. Tadhunter, <sup>5</sup> J. M. van der Hulst, <sup>3</sup> E. Brogt, <sup>6,7</sup> J. Holt <sup>8</sup> and N. Mirabal <sup>9,10</sup>

Accepted 2010 March 12. Received 2010 March 11; in original form 2009 December 15

#### **ABSTRACT**

An important aspect of solving the long-standing question as to what triggers various types of active galactic nuclei (AGN) involves a thorough understanding of the overall properties and formation history of their host galaxies. This is the second in a series of papers that systematically study the large-scale properties of cold neutral hydrogen (H1) gas in nearby radio galaxies. The main goal is to investigate the importance of gas-rich galaxy mergers and interactions among radio-loud AGN. In this paper, we present results of a complete sample of classical low-power radio galaxies. We find that extended Fanaroff & Riley type-I radio sources are generally not associated with gas-rich galaxy mergers or ongoing violent interactions, but occur in early-type galaxies without large ( $\gtrsim 10^8 \, \mathrm{M}_{\odot}$ ) amounts of extended neutral hydrogen gas. In contrast, enormous discs/rings of H<sub>I</sub> gas (with sizes up to 190 kpc and masses up to  $2 \times 10^{10} \,\mathrm{M_{\odot}}$ ) are detected around the host galaxies of a significant fraction of the compact radio sources in our sample. This segregation in H<sub>I</sub> mass with radio-source size likely indicates that either these compact radio sources are confined by large amounts of gas in the central region or that their fuelling is inefficient and different from the fuelling process of classical FR I radio sources. To first order, the overall H<sub>I</sub> properties of our complete sample (detection rate, mass and morphology) appear similar to those of radio-quiet early-type galaxies. If confirmed by better statistics, this would imply that low-power radio-AGN activity may be a short and recurrent phase that occurs at some point during the lifetime of many early-type galaxies.

**Key words:** ISM: kinematics and dynamics – galaxies: active – galaxies: evolution – galaxies: interactions – galaxies: jets – radio lines: galaxies.

# 1 INTRODUCTION

Active galactic nuclei (AGN) are believed to be triggered when gas and matter are deposited on to a super-massive black hole in the centre of the host galaxy. For this to happen, the gas needs to lose sufficient angular momentum to be transported deep into the potential well of the galaxy, until it eventually fuels the AGN. Many

\*E-mail: bjorn.emonts@csiro.au †Bolton Fellow different mechanisms have been proposed for transporting the gas down to the nuclear region, from galaxy mergers and interactions (e.g. Heckman et al. 1986; Lin, Pringle & Rees 1988; Colina & de Juan 1995; Wu et al. 1998; Canalizo & Stockton 2001; Kuo et al. 2008) to bars and central spiral structures (e.g. Schlosman, Frank & Begelman 1989; Prieto, Maciejewski & Reunanen 2005) to cooling flows and accretion of circumgalactic hot gas (e.g. Fabian & Rees 1995; Allen et al. 2006; Best et al. 2006). Undoubtedly, many of these fuelling mechanisms do occur; since various classes of AGN (e.g. quasars, Seyferts, radio galaxies, etc.) are found in different environments and are known to have intrinsic differences

<sup>&</sup>lt;sup>1</sup>Australia Telescope National Facility, CSIRO Astronomy and Space Science, PO Box 76, Epping, NSW 1710, Australia

<sup>&</sup>lt;sup>2</sup>Netherlands Institute for Radio Astronomy, Postbus 2, 7990 AA Dwingeloo, the Netherlands

<sup>&</sup>lt;sup>3</sup> Kapteyn Astronomical Institute, University of Groningen, PO Box 800, 9700 AV Groningen, the Netherlands

<sup>&</sup>lt;sup>4</sup>National Radio Astronomy Observatory, Socorro, NM 87801, USA

<sup>&</sup>lt;sup>5</sup>Department of Physics and Astronomy, University of Sheffield, Sheffield S3 7RH

<sup>&</sup>lt;sup>6</sup>The University of Arizona, Steward Observatory, 933 North Cherry Avenue, Tucson, AZ 85721, USA

<sup>&</sup>lt;sup>7</sup>University Centre for Teaching and Learning, University of Canterbury, Private Bag 4800, Christchurch 8140, New Zealand

<sup>&</sup>lt;sup>8</sup>Leiden Observatory, Leiden University, PO Box 9513, 2300 RA Leiden, the Netherlands

Department of Astronomy, Columbia University, Mail Code 5246, 550 West 120th Street, New York, NY 10027, USA

<sup>&</sup>lt;sup>10</sup>Dpto. de Física Atomica, Molecular y Nuclear, Universidad Complutense de Madrid, E-28040 Madrid, Spain

(other than simply orientation-dependent properties; see e.g. Urry & Padovani 1995), it is likely that certain mechanisms are associated with specific types of AGN (see e.g. Martini 2004, for a review).

Nearby radio galaxies form a particularly interesting group of active galaxies for investigating possible AGN fuelling mechanisms. Their radio continuum sources evolve over time and both fuelling characteristics and dynamical interaction with their surrounding host galaxies can reflect in easily observable properties of these sources. This allows us to estimate the time-scale since the onset of the current episode of AGN activity as well as to match radio source characteristics with host galaxy properties and possible fuelling mechanisms

For example, compact radio sources [in particular, the gigahertz peaked spectrum (GPS) and compact steep spectrum (CSS) sources] are often believed to be young radio sources. Interactions between their radio jets (which can be imaged at high resolution with very long baseline interferometry observations) and the surrounding medium can give an insight into the physical properties of the interstellar medium (ISM) in the central region of the galaxy, where the potential AGN fuel reservoir is stored.

On larger scales, there is a striking dichotomy in radio-source morphology between high- and low-power radio sources (Fanaroff & Riley 1974). While powerful, Fanaroff & Riley type-II (FR II), radio sources contain relativistic jets that end in bright hotspots, lowpower FR I sources are sub-relativistic and have an edge-darkened morphology. Various studies indicate that this striking difference in radio-source properties may be linked to a difference in host galaxy properties and a related difference in the feeding mechanism of the AGN. It has been argued from optical studies that a significant fraction of powerful radio galaxies with strong emission lines show peculiar optical morphologies and emission-line features reminiscent of a gas-rich galaxy merger, but that low-power radio sources with weak emission lines do not generally share the same optical properties (Heckman et al. 1986; Baum, Heckman & van Breugel 1992). Chiaberge, Capetti & Celotti (1999) show from Hubble Space Telescope observations that low-power radio sources lack evidence for an obscuring torus and substantial emission from a classical accretion disc. This suggests that accretion may take place in a low efficiency regime, which can be explained by accretion of gas from the galaxy's hot gaseous halo (Fabian & Rees 1995). From X-ray studies, Hardcastle, Evans & Croston (2007) suggest that high-excitation AGN in general (comprising a large fraction of powerful radio sources) may form a classical accretion disc from cold gas deposited by a gas-rich galaxy merger, while low-excitation AGN (comprising most low-power radio galaxies) may be fed through a quasi-spherical Bondi accretion of circumgalactic hot gas that condenses directly on to the central black hole. A similar conclusion was reached by Baldi & Capetti (2008) from the fact that high-excitation radio galaxies almost always show evidence for recent star formation, while this is generally not the case in their low-excitation counterparts.

Interestingly, all the above-mentioned studies place an important emphasis on the crucial role of the *cold gas*, since this gas – when deposited after a gas-rich galaxy merger/collision – is thought to be the potential fuel reservoir for AGN/starburst activity and is also believed to be an important ingredient in the formation of a classical accretion disc and surrounding torus. Unfortunately, so far a systematic inventory of the cold gas in radio galaxies is crucially lacking.

Studying the neutral hydrogen (H1) gas in radio galaxies provides a powerful tool to investigate the occurrence of cold gas among various types of radio-loud AGN. H1 observations are particularly suited to reveal the occurrence of gas-rich galaxy mergers and interaction in these systems and hence study their importance in triggering/fuelling the radio source. This issue was first addressed by Heckman et al. (1983), who used single-dish H<sub>I</sub> observations for tracing the cold gas in a pre-selected sample of radio-loud interacting galaxies. Current-day interferometers allow us to map the H<sub>I</sub> gas in unbiased samples of nearby radio galaxies. Mapping the H<sub>I</sub> in emission on host galaxy scales can reveal ongoing galaxy interactions that are easily missed by optical imaging of the starlight; see for example the case of the M81 group (Yun, Ho & Lo 1994). A good example of this is also given by Kuo et al. (2008) and Tang et al. (2008), who show that H<sub>I</sub> observations of nearby Seyfert galaxies clearly reveal that Seyfert systems are much more strongly associated with ongoing interactions than their non-active counterparts – a trend that is not seen from optical analysis of their samples.

In the case of a more violent galaxy merger or collision, the simultaneous spatial and kinematical information obtained with H<sub>I</sub> observations is ideal for tracing and dating these events over relatively long time-scales. The reason is that in a galaxy merger or collision, part of the gas is often expelled in the form of large structures (tidal tails, bridges, shells, etc.; Hibbard & van Gorkom 1996; Mihos & Hernquist 1996; Barnes 2002), which often have a too low surface density for massive star formation to occur. If the environment is not too hostile, parts of these gaseous structures remain bound to the host galaxy as relic signs of the galaxies' violent past, even long after optical stellar features directly associated with this encounter may have faded (e.g. Hibbard & van Gorkom 1996). Several studies show that time delays of tens to many hundreds of Myr between a merger event and the onset of the current episode of AGN activity do occur among active galaxies (Tadhunter et al. 2005; Emonts et al. 2006; Labiano et al. 2008), making H<sub>I</sub> observations ideal for detecting evidence of galaxy mergers or collisions on these time-scales.

Another advantage of studying H<sub>I</sub> in radio galaxies is that H<sub>I</sub> can be traced in absorption against the bright radio continuum. It allows investigating the kinematics of H<sub>I</sub> gas located in front of the radio source, all the way down to the very nuclear region. This provides important insight into the presence/absence of circumnuclear discs and tori or allows us to look for direct evidence of AGN fuelling/feedback in the form of gas infall/outflow (see e.g. van Gorkom et al. 1989; Morganti et al. 2001, 2008; Vermeulen et al. 2003; Morganti et al. 2005a).

In this paper, we study the large-scale H<sub>I</sub> properties of a complete sample of nearby low-power radio galaxies and combine this with deep optical observations of the low-surface brightness stellar content of the H<sub>1</sub>-rich objects. The main aim is to investigate the importance of gas-rich galaxy mergers/interactions among lowpower radio galaxies. We compare the H<sub>I</sub> properties of our sample of nearby radio galaxies with similar studies done on radio-quiet early-type galaxies (Oosterloo et al. 2007, 2010). Our sample of nearby radio galaxies consists of low-power compact and FRI radio sources. This paper succeeds a first *Letter* in this series (Emonts et al. 2007, hereafter Paper I), in which some H I results related to the low-power compact sources in this sample were already discussed. While this paper will shortly revisit the results from Paper I, it will also give the overall results and details on the entire sample. Results of a sample of more powerful FR II radio sources as well as a discussion of the role of H I gas in the FR I/FR II dichotomy will be presented in a future paper.

Throughout this paper, we use  $H_0 = 71 \,\mathrm{km\,s^{-1}\,Mpc^{-1}}$ . We calculate distances using the Hubble law  $c \cdot z = H_0 \cdot D$  (i.e. for simplicity, we assume a single value for both the luminosity distance

Table 1. Radio galaxy properties.

Source B2 name	Other name	z	D (Mpc)	Opt. Mor.	$M_{ m V}$	S (60 μm) (mJy)	S (100 μm) (mJy)	$\log P_{1.4\mathrm{GHz}} \\ (\mathrm{WHz^{-1}})$	Ref.	LS (kpc)	Ref.	Type source
0034+25		0.0318	134	Е	-22.1	<153	<378	23.4	3	200	5, 10	FRI
0055 + 30	NGC 315	0.0165	70	E	-23.1	$363 \pm 17$	$586 \pm 74$	24.2	6	1200	11, 15	FR I
0104 + 32	3C31	0.0169	71	S0	-22.0	$444 \pm 21$	$1720 \pm 57$	24.0	7	484	10	FR I
0206 + 35		0.0377	159	E	-22.6	<126	<284	24.8	2	69.9	2, 10	FR I
0222 + 36		0.0334	141	E	-22.2	<126	<315	23.7	4	4.8	5	C
0258 + 35	NGC 1167	0.0165	70	S0	-21.7	$177 \pm 47$	<441	24.0	4	1.4	12	C
0326 + 39		0.0243	103	$E^a$	-21.9	<140	<410	24.2	7	202	10	FR I
0331 + 39		0.0206	87	E	-22.4	<140	<410	23.9	2	29.1	2, 10	FR I
0648 + 27		0.0412	174	S0	-23.2	$2758 \pm 57$	$2419 \pm 57$	23.7	4	1.3	14	C
0722 + 30		0.0189	80	S	-20.5	$3190 \pm 21$	$5141 \pm 57$	23.0	4	13.6	2, 10	FR I
0924 + 30		0.0253	107	$E^a$	-21.9	<126	<315	23.8	7	435	10	FR I
1040 + 31		0.0360	152	$\mathrm{DB}^a$	-21.5	<195	<473	24.3	2	40.3	2, 10	FR I
1108+27	NGC 3563	0.0331	140	S0	$-21.1^{a}$	$< 153^{b}$	$< 315^{b}$	23.3	2	1085	10	FR I
1122 + 39	NGC 3665	0.0069	29	S0	-22.8	$1813 \pm 47$	$7014 \pm 116$	22.0	5	10.7	2, 10	C
1217+29	NGC 4278	0.0022	$16.1^{1}$	E	-21.4	$618 \pm 21$	$2041 \pm 57$	22.2	6	0.009	13	C
1321 + 31	NGC 5127	0.0162	68	E pec	-21.5	<140	<347	23.9	7	246	10	FR I
1322+36	NGC 5141	0.0174	73	S0	-21.5	<153	<378	23.7	2	19.1	2, 10	FR I
1447 + 27		0.0306	129	S0	-21.4	<112	<284	23.6	6	< 2.3	3	C
1658 + 30	4C 30.31	0.0344	145	E	-20.9	<112	<252	24.2	3	114	5, 10	FR I
2116+26	NGC 7052	0.0156	66	E	-21.9	$538 \pm 17$	$1276 \pm 57$	22.7	2	291	10	FR I
2229+39	3C 449	0.0171	72	E	-21.6	$186 \pm 42$	$1029\pm137$	24.4	9	462	10	FR I
1557+26		0.0442	187	E	-22.1	<126	<315	23.1	2	~2	2	C
_	NGC 3894	0.0108	46	E	-22.4	$140 \pm 59$	$480\pm158$	23.0	6	1.6	15	C

Note. The distance D (Column 4) to the radio galaxy and the linear size of the radio source (LS – Column 11) have been determined from the redshift (z – Column 2) and  $H_0 = 71 \,\mathrm{km \, s^{-1}} \,\mathrm{Mpc^{-1}}$  (unless otherwise indicated). Redshifts and optical morphology are based on results from the NASA/IPAC Extragalactic Database, unless otherwise indicated.  $M_{\rm V}$  and IRAS flux densities (Columns 6–8) are from Impey & Gregorini (1993, and references therein) and adjusted for  $H_0 = 71 \,\mathrm{km \, s^{-1}} \,\mathrm{Mpc^{-1}}$  (unless otherwise indicated).

References: (1) Tonry et al. (2001), (2) Parma et al. (1986), (3) de Ruiter et al. (1986), (4) Fanti et al. (1986), (5) Fanti et al. (1987), (6) White & Becker (1992), (7) Ekers et al. (1981), (8) Schilizzi et al. (1983), (9) Laing & Peacock (1980), (10) Emonts (2006, based on the data used in this paper), (11) Morganti et al. (2009), (12) Giroletti et al. (2005a), (13) Wilkinson et al. (1998), (14) Morganti et al. (2003a), (15) Taylor et al. (1998), Bridle et al. (1979).

and angular distance, which is accurate to within a few per cent at the redshifts of our sample sources).

#### 2 THE SAMPLE

Our initial sample of nearby low-power radio galaxies consisted of 23 sources from the B2 catalogue (Colla et al. 1970; flux density limit  $S_{408\,\text{MHz}} \gtrsim 0.2\,\text{Jy}$ ) with redshifts up to z = 0.041. This initial sample is complete, with the restriction that we left out BL-Lac objects as well as sources in dense cluster environments [since here the gas content of galaxies is severely influenced by environmental effects (e.g. Cayatte et al. 1994; Solanes et al. 2001; Chung et al. 2009) and we expect that merger signatures may be wiped out on relatively short time-scales]. Because of observational constraints, two sources were excluded from our initial sample (B2 1317+33 and B2 1422+26), but we do not expect that this will significantly alter our main results. Of our remaining sample of 21 radio galaxies, six have a compact radio source, while 15 have an extended FRI radio source (with 'compact' defined as not extending beyond the optical boundary of the host galaxy, typically \$10 kpc in diameter). Most of the compact sources have often been referred to as low-power compact (LPC) sources. The exception is B2 0258+35, which has been classified as a CSS source (Sanghera et al. 1995). In order to increase the number of compact sources in our sample, we observed two more radio galaxies with a compact source: B2 1557+26, a radio galaxy from the B2 catalogue with z = 0.0442 (therefore just outside the redshift range of our complete sample), and NGC 3894 (a compact radio source that is comparable in power to our B2 sample sources, but with a declination outside the completeness limit of the B2 sample). While these two sources provide additional information on the H1 content of nearby radio galaxies with a compact source, they are left out of the statistical analysis of our complete sample discussed in the remainder of this paper. All the sources in our sample have a radio power of  $22.0 \leqslant \log{(P_{1.4 \rm GHz})} \leqslant 24.8$  and their host galaxies were a priori classified as early-type galaxies (with the exception of the late-type system B2 0722+30; Emonts et al. 2009). Table 1 lists the properties of the radio galaxies in our sample.\(^1\)

We note that our current sample contains no powerful FR II radio galaxies. FR II sources are generally located at a higher redshift, and no FR II source that meets our selection criteria is present in the B2 catalogue.

#### 3 OBSERVATIONS

# 3.1 Neutral hydrogen gas

Observations were done during various observing runs in the period from 2002 November to 2008 November with the Very Large

<sup>&</sup>lt;sup>a</sup>Information taken from Burbidge & Crowne (1979).

<sup>&</sup>lt;sup>b</sup>Data taken from Impey, Wynn-Williams & Becklin (1990).

<sup>&</sup>lt;sup>1</sup>In this paper, we use the B2 name for both the radio source and the host galaxy.

Table 2. Radio observations.

B2 Source	Observatory	Obs. date(s) (yy/mm/dd)	<i>t</i> <sub>obs</sub> (h)
0034+25	WSRT	07/08/09+11	24
0055+30	$WSRT^a$	00/06/30; 01/09/05	21
0104+32	VLA-C	02/12/22	4
	WSRT	07/08/23+29	24
0206+35	WSRT	04/08/29; 07/08/22/	31
		07/09/11	
0222 + 36	WSRT	07/09/12+13	24
0258 + 35	$\mathrm{WSRT}^b$	06/10/22; 08/07/12;	107
		08/08/19; 08/09/26+29;	
		08/10/01+02+07+10;	
		08/11/07+12+17	
0326+39	WSRT	07/09/17+18	24
0331+39	WSRT	04/08/19; 07/09/19+20	30
0648 + 27	$WSRT^c$	02/08/12+15; 02/12/28	36
0722 + 30	$VLA-C^d$	02/12/23	4
0924+30	WSRT	04/08/07	9
1040+31	WSRT	04/07/31	7
1108+27	VLA-C	04/03/31	4
1122+39	VLA-C	04/04/20	2.5
1217+29	$WSRT^e$	04/02/04	48
1321+31	VLA-C	02/11/02	4
1322+36	VLA-C	02/11/02	4
1447+27	WSRT	04/04/10	12
1658+30	WSRT	07/08/03+04	24
2116+26	WSRT	07/08/01+07	24
2229+39	WSRT	07/08/08+10	24
1557+26	WSRT	04/04/09	12
NGC 3894	WSRT	04/02/01	12

*Note.* Although initially the WSRT and VLA observations were aimed at obtaining a uniform sensitivity, many of our sample sources were re-observed over the years, resulting in the varying observing times.  $t_{\rm obs}$  (last column) is the total observing time.

Array (VLA) in C-configuration and the Westerbork Synthesis Radio Telescope (WSRT). The C-configuration of the VLA was chosen to optimize the observations for sensitivity to detect both extended H I emission and H I absorption against the radio continuum and to match the beam of the WSRT (in order to obtain as good as possible a homogeneous H I sample). For the WSRT observations, we used the 20 MHz bandwidth with 1024 channels in two intermediate frequency (IF) modes. For the VLA-C observations, we used the 6.25-MHz band with 64 channels and two IF modes. Table 2 gives the details of the observations.

For the reduction, analysis and visualization of the data, we used the MIRIAD, GIPSY and KARMA software. After flagging, a standard bandpass-, phase- and (if necessary) self-calibration was performed on the data. In order to minimize the aberration effects of strong continuum point sources in the field of our target sources, the model components of these strong point sources were removed from the data in the *uv* domain. Continuum and line data sets were constructed by fitting a first- or second-order polynomial to the line-free channels in the *uv* data, applying a Fourier transformation and subsequently cleaning and restoring the signal in the data in order to remove the beam pattern. The resulting continuum images do not have the optimal sensitivity and resolution for studying the radio sources in detail and are therefore omitted from this paper (see Emonts 2006, for a collection of the continuum images). We

note, however, that the radio source structures and flux densities in these images agree with continuum observations from the literature (de Ruiter et al. 1986; Fanti et al. 1986, 1987; Parma et al. 1986). For the line data, we constructed data cubes with different weighting schemes in order to maximize our sensitivity for various emission/absorption features. Uniform weighting has been used to study in detail H<sub>I</sub> in absorption against the radio continuum for most of our sample sources, while robust weighting (Briggs 1995) provided the best results for tracing H<sub>I</sub> in emission. Table 3 gives an overview of the properties of the data sets that we used for this paper.

Total intensity maps of the line data were made by summing all the signal that is present above (and below for absorption) a certain cut-off level in at least two consecutive channels. This cut-off level was determined at a few  $\times$  the noise level, the exact value depending on the noise properties of the individual data cubes (but typically  $3\sigma$ ). In cases where the signal is very weak, it was taken into account only when it appeared in both polarizations and in both the first and the last half of the observations. Further details on the data reduction of several individual objects that we previously published can be found under the references mentioned in Table 2.

# 3.2 Optical imaging

Deep optical B- and V-band images were taken for all the radio galaxies in our sample with large-scale H<sub>I</sub> gas detected in emission. The observations of all but one of our objects were done on 2007 March 12-14 at the Hiltner 2.4-m telescope of the Michigan-Dartmouth-MIT (MDM) observatory, located at the south-western ridge of Kitt Peak, Arizona (USA). Imaging was done using the Echelle CCD, resulting in a field of view (FOV) of  $9.5 \times 9.5$  arcmin<sup>2</sup>. B20258+35 was observed on 2006 November 15 at the Hiltner 1.3-m MDM telescope with the Templeton CCD, resulting in an FOV of  $8.5 \times 8.5$  arcmin<sup>2</sup>. All observations were taken in relatively good to moderate seeing (1-2 arcsec) and under photometric conditions. Table 4 summarizes the observational parameters. Because we are interested in studying very faint stellar features, detection of those features in both B- and V-band data assures their validity. In this paper we present the available B-band imaging, although we note that all the features presented and discussed in this paper are also detected in our V-band data.2

We used the Image Reduction and Analysis Facility (IRAF) to perform a standard data reduction (bias subtraction, flat-fielding, frame alignment and cosmic ray removal). Probably due to minor shutter issues, a gradient was present in the background of the  $9.5 \times$ 9.5 arcmin<sup>2</sup> CCD images obtained with the Echelle CCD. We were able to remove this effect to a significant degree by fitting a gradient to the background in the region surrounding our targeted objects and subsequently subtracting this background gradient from our data. This method worked better for galaxies that covered only a small part of the CCD's FOV (B20648+27 and B20722+30) than for galaxies that covered a large fraction of the CCD (B2 1217+29, NGC 3894 and B2 1322+36). The residual errors in the background subtraction are still visible in Figs 1 and 2. This background issue made it impossible to obtain reliable flux and colour information from the B- and V-band images (in particular in the low-surface brightness regions). We therefore did not attempt an absolute or relative flux calibration of our sources. Using KARMA, we applied a

 $<sup>^</sup>a$ Morganti et al. (2009);  $^b$ Struve et al. (in preparation);  $^c$ Emonts et al. (2006);  $^d$ Emonts et al. (2009);  $^e$ Morganti et al. (2006).

 $<sup>^2</sup>$ For B2 0648+27, we present the co-added B+V-band data, as described in Emonts et al. (2008b).

**Table 3.** Properties of the H<sub>I</sub> data.

Source	$\Delta v$	Uniforn	n – absorption		Robust/	Natural – emission		
B2 name	$(\mathrm{km}\;\mathrm{s}^{-1})$	(1)	(2)	(3)	(1)	(2)	(3)	(4)
0034+25	16.5	0.43	26.2 × 11.8	(-1.0)	0.22	44.6 × 25.6	(-2.7)	+2
$0055+30^{a}$	20	-	-	_	0.21	$35 \times 18$	(-5)	+0.5
0104+32 (VLA)	20.6	0.27	$13.4 \times 10.8$	(-39.2)	0.20	$18.8 \times 18.1$	(-40.5)	+2
0104+32 (WSRT)	16.5	0.41	$22.2 \times 14.3$	(17.2)	0.20	$40.0 \times 26.7$	(3.4)	+2
0206+35	16.5	0.34	$21.4 \times 11.9$	(9.2)	0.16	$42.2 \times 24.7$	(8.6)	+2
0222+36	16.5	0.43	$16.7 \times 15.6$	(39.2)	0.22	$35.0 \times 30.4$	(23.4)	+2
$0258+35^{b}$	16.5	_	_	_	0.13	$28.9 \times 16.8$	(1.5)	+0.4
0326+39	16.5	0.39	$19.2 \times 13.4$	(2.4)	0.19	$38.1 \times 26.8$	(-1.2)	+2
0331+39	16.5	0.37	$17.5 \times 14.7$	(-11.1)	0.18	$38.7 \times 24.9$	(1.3)	+2
$0648 + 27^{c}$	16.5	0.41	$25.5 \times 11.2$	(-0.4)	0.14	$48.1 \times 24.2$	(1.0)	+1
$0722+30^d$	20.6	0.29	$11.9 \times 10.6$	(2.8)	0.19	$19.0 \times 17.5$	(-24.5)	+2
0924+30	16.5	0.51	$25.1 \times 8.6$	(10.2)	0.42	$50.7 \times 19.0$	(10.2)	+1
1040+31	16.5	1.18	$29.8 \times 9.7$	(19.0)	0.52	$60.5 \times 24.1$	(20.7)	+2
1108+27	20.6	0.47	$13.4 \times 11.1$	(-41.8)	0.31	$19.5 \times 19.0$	(88.8)	+2
1122+39	20.6	0.79	$15.0 \times 10.5$	(-62.8)	0.50	$21.7 \times 17.7$	(-81.3)	+2
$1217+29^e$	16.5	_	_	_	0.37	$28 \times 14$	(11)	0
1321+31	20.6	0.36	$11.5 \times 11.3$	(-25.6)	0.28	$16.5 \times 16.0$	(-57.3)	+2
1322+36	20.6	0.30	$13.3 \times 12.5$	(-72.8)	0.26	$15.1 \times 14.3$	(-86.6)	+0.5
1447+27	16.5	0.70	$34.4 \times 13.6$	(-1.9)	0.41	$61.6 \times 24.6$	(-0.9)	+2
1658+30	16.5	0.39	$23.8 \times 12.6$	(1.9)	0.20	$41.8 \times 24.6$	(1.3)	+2
2116+26	16.5	0.38	$25.2 \times 12.6$	(-3.4)	0.19	$45.3 \times 24.6$	(-1.7)	+2
2229+39	16.5	0.38	$18.7 \times 13.2$	(1.5)	0.19	$35.6 \times 25.9$	(-2.4)	+2
1557+26	16.5	0.64	23.9 × 11.8	(-0.3)	0.39	$43.9 \times 20.7$	(-0.1)	+1
NGC 3894	8.2	0.71	$13.2 \times 11.5$	(0.4)	0.48	$46.1 \times 41.3$	(0.0)	+2

Note.  $\Delta v$  = channel separation; (1) = noise level (mJy beam<sup>-1</sup>); (2) = beam size (arcsec<sup>2</sup>); (3) = position angle (°); (4) robustness parameter. <sup>a</sup>Morganti et al. (2009); <sup>b</sup>Struve et al. (in preparation); <sup>c</sup>Emonts et al. (2006); <sup>d</sup>Emonts et al. (2009); <sup>e</sup>Morganti et al. (2006).

Table 4. Optical observations.

B2 Source	MDM	Obs. date	Int. time (min)	Airmass
0258+35	1.3 m	06/11/15	60	1.0-1.1
0648 + 27	2.4 m	07/03/13	60	1.0-1.1
0722 + 30	2.4 m	07/03/13	60	1.0-1.2
1217+29	2.4 m	07/03/14	40	1.1-1.2
1322+36	2.4 m	07/03/14	45	1.1-1.3
NGC 3894	2.4 m	07/03/14	50	1.1

world coordinate system to the images by identifying a few dozen of the foreground stars in a Sloan Digital Sky Survey (SDSS) image of the same region. The newly applied coordinate system agrees with that of the SDSS image to within 1 arcsec. This is good enough for comparing the optical with the H I data, since the latter have a much lower resolution (see Table 3).

#### 4 RESULTS

As can be seen in Table 5, H<sub>I</sub> in emission is associated with seven of the 23 radio galaxies in our sample, while nine sources show indications for H<sub>I</sub> absorption against the radio continuum.

Total intensity images of the H  $_{\rm I}$  emission-line structures are shown in Figs 1 and 2, together with deep optical imaging of their host galaxies (B2 0055+30 is presented in Morganti et al. 2009, and therefore not repeated in Figs 1 and 2). Table 6 summarizes the H  $_{\rm I}$  properties. For five of the seven detections (B2 0258+35, B2 0648+27, B2 0722+30, B2 1217+29 and NGC 3894), the H  $_{\rm I}$  gas is distributed in a regularly rotating disc- or ring-like structure with a mass of a few  $\times 10^8$ – $10^{10}$  M $_{\odot}$  and a diameter of several

tens to hundreds of kpc. For two radio galaxies (B2 0055+30 and B2 1322+36), patchy H<sub>I</sub> emission is observed, but the total mass associated with it is comparable to the upper limits that we derive for the non-detections. Since B2 0055+30 and B2 1322+36 are in the middle part of the redshift range of our sample sources, it is thus possible that sensitivity issues limit finding similar patchy, low-mass H<sub>I</sub> emission in the higher redshift sources in our sample.

The upper limits for the non-detections are estimated assuming a potential  $3\sigma$  detection smoothed across a velocity range of  $200 \text{ km s}^{-1}$  (therefore resembling the large-scale H  $_{\rm I}$  structures that we detect):

$$\frac{M_{\rm upper}}{\rm M_{\odot}} = 2.36 \times 10^5 \times D^2 \times S_{3\sigma} \times \Delta v \times \sqrt{\frac{200 \,\mathrm{km \, s^{-1}}}{\Delta v}}, \qquad (1)$$

where  $S_{3\sigma}$  is the  $3\sigma$  noise level per channel (in Jy beam<sup>-1</sup>, from the robust weighted data), D the distance to the galaxy (in Mpc) and  $\Delta v$  the channel width (in km s<sup>-1</sup>) – see Tables 1 and 3.

H<sub>I</sub> absorption is unambiguously detected against the radio continuum of six of our sample sources, while another three show tentative evidence for absorption, which has to be confirmed with additional observations (see Fig. 3). All sources for which H<sub>I</sub> has been detected in emission also show unambiguous H<sub>I</sub> absorption, except B2 1217+29. For all nine sources that show (tentative) absorption, an H<sub>I</sub> absorption profile is seen against the central region of the galaxy. For eight of the nine sources, the central absorption is spatially unresolved. Only for B2 1322+36 the absorption is slightly extended against the resolved radio continuum (see Fig. 2). Two sources (B2 0055+30 and B2 1321+31) show evidence for multiple absorption components. B2 0055+30 shows two

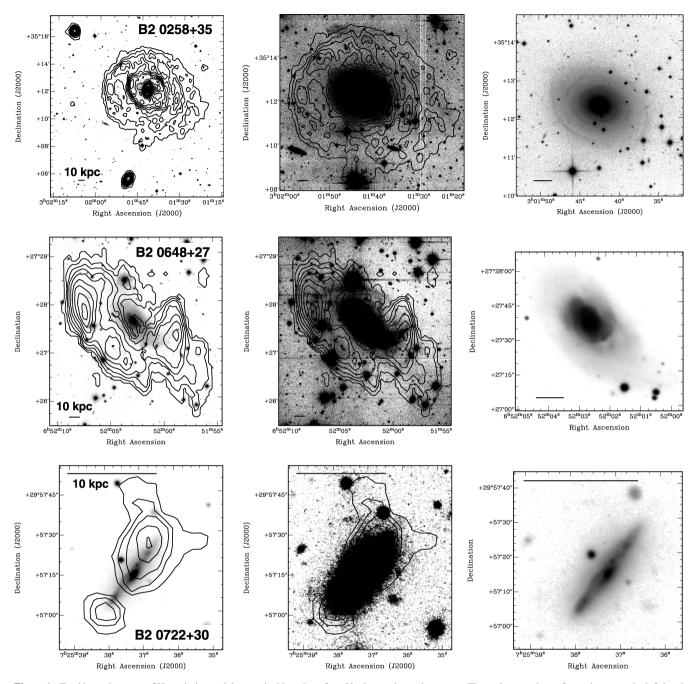


Figure 1. Total intensity maps of H I emission and deep optical imaging of our H I-detected sample sources. Three plots are shown for each source; the left-hand plot shows the H I contours overlaid on to our deep optical image, the middle shows the same H I contours overlaid on to a high-contrast representation of the deep optical image and the right-hand plot emphasizes the optical features of the main stellar body of the galaxy from our deep imaging. Contour levels of H I emission are given in Table 5.

components against the central radio continuum (a broad and a narrow one; see Morganti et al. 2009, and Appendix A), while B2 1321+31 shows a second, spatially unresolved, tentative component against the outer edge of one of the radio lobes (see Fig. 4). Table 5 includes both components for these two sources.

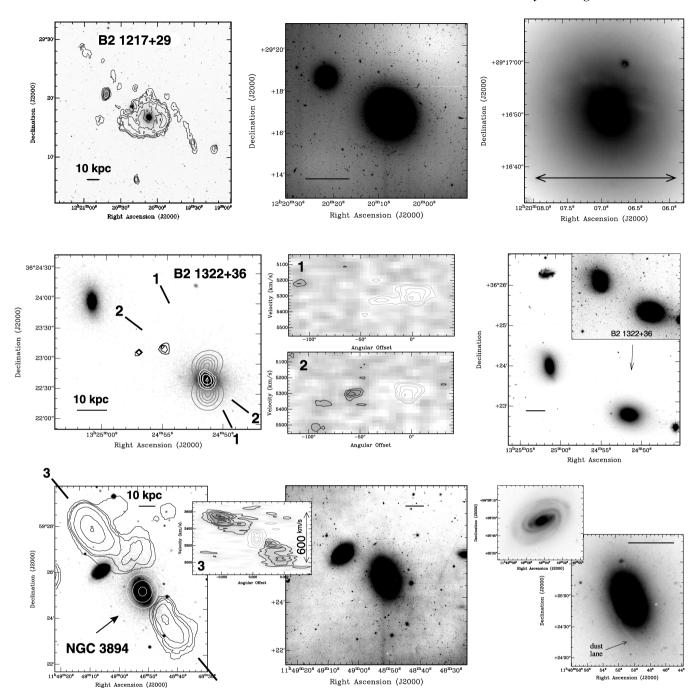
Table 5 lists the optical depth and column density of the absorption features. The optical depth  $(\tau)$  is calculated from

$$e^{-\tau} = 1 - \frac{S_{\text{abs}}}{S_{\text{cont}}},\tag{2}$$

where  $S_{\rm abs}$  is the peak flux density of the absorption and  $S_{\rm cont}$  the flux density of the underlying radio continuum. Subsequently, the H<sub>I</sub> column density ( $N_{\rm H_{I}}$ ) is given by

$$N_{\rm H\,I}\,({\rm cm}^{-2}) = 1.8216 \times 10^{18} \times T_{\rm spin} \times \int \tau(v)\,{\rm d}v,$$
 (3)

where v is the velocity and  $T_{\rm spin}$  the typical spin temperature of the H<sub>I</sub> gas, assumed to be 100 K. The H<sub>I</sub> column densities have been derived assuming a covering factor of 1 for the gas that overlies these radio sources. For non-detections, an upper limit is calculated



**Figure 2.** The left-hand plots show the contours of H<sub>I</sub> emission overlaid on to our deep optical image (for B2 1322+36) or an optical SDSS image (for B2 1217+19 and NGC 3894), which has a larger FOV than our deep optical image. The H<sub>I</sub> image of B2 1217+29 is taken from Morganti et al. (2006). The left-hand plot of B2 1322+36 also shows the contours of radio continuum (grey) and H<sub>I</sub> absorption (white). For B2 1322+36 and NGC 3894, position–velocity (PV) plots of H<sub>I</sub> emission (black contours) and absorption (grey contours) are also shown, taken along the lines indicated in the left-hand plots. The middle plots of B2 1217+29 and NGC 3894 show a high-contrast representation of our deep optical image. The right-hand plots emphasize the optical features of the main stellar body of the host galaxies (in particular the faint dust lanes in B2 1217+29 and NGC 3894) as well as several companion systems from our deep imaging. For all plots, contour levels of H<sub>I</sub> emission are given in Table 5. See Paper I for more details on contour levels of H<sub>I</sub> absorption, radio continuum and the PV plots of B2 1322+36 and NGC 3894.

assuming a potential  $3\sigma$  detection (uniform weighting) spread over  $100~{\rm km\,s^{-1}}$ .

Appendix A gives a detailed description of the individual objects in which H I is detected in emission or absorption. In the remainder of this section, we will describe the general H I properties of the sample as a whole. Section 4.1 will summarize the H I emission properties, followed by the H I absorption results in Section 4.2.

# 4.1 H I emission

H<sub>I</sub> emission has been detected in seven of the 23 sample galaxies. When taking into account only the complete sample (so without B2 1557+26 and NGC 3894; Section 2), our detection rate is 29 per cent. In Section 5.3, we compare this detection rate with that of radio-quiet early-type galaxies.

Table 5. HI emission and absorption results.

Source B2 name	H <sub>I</sub> emission	H I mass $(\times 10^8  \mathrm{M}_{\odot})$	H <sub>I</sub> contours $(\times 10^{20} \text{ cm}^{-2})$	H <sub>I</sub> absorption	τ (per cent)	$N_{\rm HI}(T_{\rm spin} = 100\rm K) \times 10^{20}\rm cm^{-2}$
0034+25	_	<1.6	_	_	<8.7	<16
$0055+30^{a}$	+	0.66	_	+	1 (broad)	2.5
			_		5 (narrow)	4.5
0104 + 32	_	< 0.41	_	_	< 0.3	< 0.6
0206 + 35	_	<1.6	_	_	< 0.3	< 0.5
0222 + 36	_	<1.8	_	(+)	1.0	1.0
$0258 + 35^b$	+	180	0.26, 0.77, 1.3, 1.8, 2.3, 2.8, 3.3, 2.9, 4.4	+	0.23	1.2
0326+39	_	< 0.82	<del>-</del>	_	<1.5	<2.8
0331+39	_	< 0.55	_	_	< 0.2	< 0.3
$0648 + 27^{c}$	+	85	0.22, 0.36, 0.52, 0.71, 0.95, 1.2, 1.5, 1.8, 2.1	+	0.74	2.8
$0722+30^d$	+	2.3	0.63, 1.2, 1.8, 2.7, 3.3, 4.3, 5.3, 6.3, 7.7	+	6.4	29
0924+30	_	<2.0	=	<u>-</u>	<38	<69
1040+31 <sup>†</sup>	_	<4.9	<del>_</del>	_	<1.1	<2.0
1108+27	_	<2.8	_	_	< 2.0	< 3.7
1122+39	_	< 0.19	_	_	<11	< 20
$1217+29^{e}$	+	6.9	0.1, 0.25, 0.5, 1.0, 2.5	_	< 0.15 <sup>‡</sup>	< 0.27
1321+31	<u>-</u>	< 0.59	<del>-</del>	(+)	5.5 (nuc.)	4.9
			_	X - /	25 (lobe)	36
1322+36	+	0.69	1.7, 2.3, 2.8	+	1.3	3.0
1447+27	_	< 2.8	<u> </u>	(+)	0.87	2.9
1658+30	_	< 1.7	_	<u>`</u>	<1.3	<2.3
2116+26	_	< 0.34	_	_	<1.3	<2.4
2229+39	_	< 0.40	_	_	< 0.7	<1.2
1557+26	_	<5.5	_ _	_	<6.2	<11
NGC 3894	+	22	0.17, 0.49, 0.87, 1.7, 3.2, 4.6	+	4.1	14

Note. '+' = detection, '(+)' = tentative detection, '-' = non-detection; Column 4 lists the H<sub>I</sub> contours as shown in Figs 1 and 2.

**Table 6.** H<sub>I</sub> around radio galaxies. Given is the name, the NGC number, the total H<sub>I</sub> mass detected in emission, the diameter of the H<sub>I</sub> structure (or distance to the host galaxy for B2 1322+36), the peak in H<sub>I</sub> surface density, the relative H<sub>I</sub> content and the morphology of the H<sub>I</sub> structure (D = disc, R = ring, C = cloud).

#	B2 Name	NGC	<i>M</i> <sub>H I</sub> (M <sub>☉</sub> )	D <sub>H I</sub> (kpc)	$\Sigma_{\rm HI}$ $({\rm M}_{\odot}{\rm pc}^{-2})$	$M_{\rm HI}/L_{ m V} \ ({ m M}_{\odot}/{ m L}_{\odot})$	Mor. Hı
1	$0055+30^{a}$	315	$6.8 \times 10^{7}$	10	1	0.0005	C
2	$0258 + 35^b$	1167	$1.8 \times 10^{10}$	160	2.7	0.44	D
3	$0648 + 27^{c}$	_	$8.5 \times 10^{9}$	190	1.7	0.052	R
4	$0722 + 30^d$	_	$2.3 \times 10^{8}$	15	4.1	0.017	D
5	$1217 + 29^e$	4278	$6.9 \times 10^{8}$	37	2.0	0.022	D
6	1322+36	5141	$6.9 \times 10^{7}$	20	3.7	0.002	C
7	_	3894	$2.2 \times 10^{9}$	105	3.8	0.028	R/D

<sup>&</sup>lt;sup>a</sup>Morganti et al. (2009); <sup>b</sup>Struve et al. (in preparation); <sup>c</sup>Emonts et al. (2006); <sup>d</sup>Emonts et al. (2009); <sup>e</sup>Morganti et al. (2006).

Before summarizing the sample properties in detail, we first check whether the presence of large-scale H<sub>I</sub> emission-line gas depends on some important parameters of the galaxies in our sample. Fig. 5 shows histograms of the distribution of both the H<sub>I</sub> detections and non-detections regarding the optical morphological class and absolute visual magnitude ( $M_V$ ) of the host galaxy, as well as the total power ( $P_{1.4\,\text{GHz}}$ ) of the radio source. Although we have to be careful with our small-number statistics, there is no apparent bias in detecting H<sub>I</sub> regarding these various observables (see Section 4.1.1 for a more in-depth discussion on the optical morphologies of the host galaxies). It is interesting to note that the range of absolute visual

magnitudes among our sample sources covers the intermediate- and high-mass end of the galaxies from the SDSS used in the colour–magnitude relations by Baldry et al. (2004). We therefore do not observe a difference in the H I content among early-type galaxies of different masses in our sample.

Above an H<sub>I</sub> mass of  $10^8 \, \mathrm{M}_{\odot}$ , all H<sub>I</sub> structures detected in our sample are fairly regularly rotating discs or rings (although a varying degree of asymmetry is still visible in these structures). We find no clear evidence for *ongoing* gas-rich mergers in the form of long gaseous tidal debris (although B2 0648+27 is clearly a postmerger system; see Appendix A). One potential worry is that the

<sup>&</sup>lt;sup>†</sup>We note that the H<sub>I</sub> data of B2 1040+31 (taken with WSRT during service time) are of poor quality. Given the peculiar radio continuum morphology of B2 1040+31 (Parma et al. 1986), this system deserves further H<sub>I</sub> follow-up.

<sup>&</sup>lt;sup>‡</sup>Possible confusion with H<sub>I</sub> emission.

<sup>&</sup>lt;sup>a</sup>Morganti et al. (2009); <sup>b</sup>Struve et al. (in preparation); <sup>c</sup>Emonts et al. (2006); <sup>d</sup>Emonts et al. (2009); <sup>e</sup>Morganti et al. (2006).

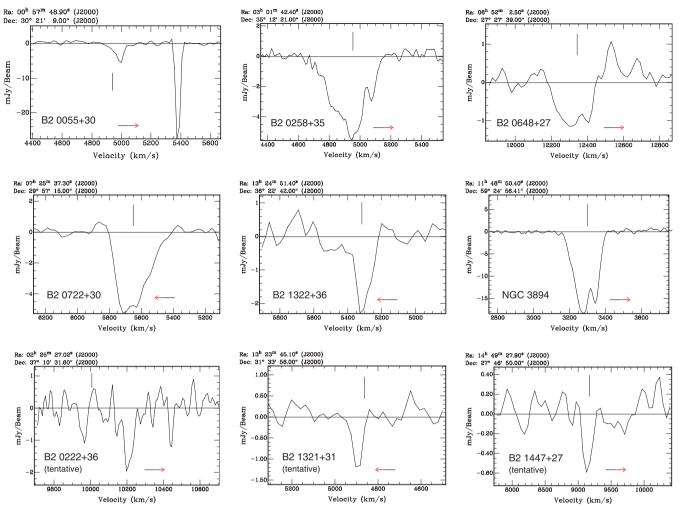


Figure 3. Central H  $_{1}$  absorption profiles of our sample sources. The plot of B2 0055+30 is taken from Morganti et al. (2009), while the plot of B2 0258+35 is from Struve et al. (in preparation). The velocities are given in optical definition. The bar indicates the systemic velocity traced with optical emission lines. Values of  $v_{sys}$  are taken from the NASA/IPAC Extragalactic Database (unless otherwise indicated in Appendix A). The arrow indicates the direction of increasing redshift velocity – the right and left pointing arrows correspond to the WSRT and VLA data, respectively. Our classification of 'tentative' is based on the weakness of the 'signal' in combination with the quality of the data cubes.

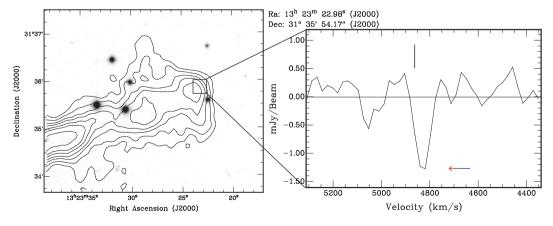


Figure 4. Tentative H<sub>I</sub> absorption profile of B2 1321+31 against the outer western radio lobe.

sensitivity of our H<sub>I</sub> observations is not ideal for detecting low surface brightness tidal features that are not (yet) settled. Greene, Lim & Ho (2004) show that for decreasing sensitivity to detect H<sub>I</sub> in emission, complicated velocity structures in H<sub>I</sub> tend to wash

out and the H<sub>I</sub> often gets a more smooth and rotating appearance. Nevertheless, in Emonts (2006) we showed examples of galaxies within the FOV of our radio sources (but physically unrelated) that do show extended and complex tidal H<sub>I</sub> structures, which indicates

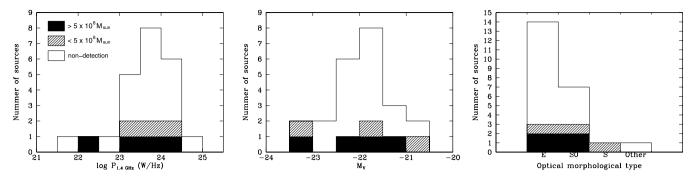
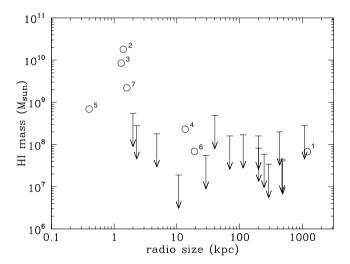


Figure 5. Histogram of the H<sub>I</sub>-emission detections and non-detections in our sample regarding the total power of the radio source at 1.4 GHz (*left*) as well as  $M_V$  (*middle*) and morphological type (*right*) of the host galaxy. (Values are taken from Table 1.)



**Figure 6.** Total H<sub>1</sub> mass detected in emission plotted against the linear size (diameter) of the radio sources. In the case of non-detection, a tight upper limit ( $3\sigma$  across 200 km s<sup>-1</sup>) is given. The numbers correspond to the sources as they are given in Table 6.

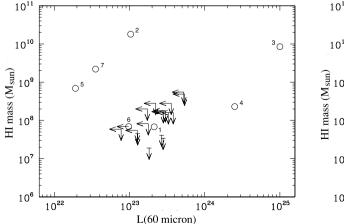
that we are sensitive enough for observing such features at the redshift of our sample sources.

Table 6 gives  $M_{\rm H\,I}/L_{\rm V}$  for our H I-detected radio galaxies. The large spread in  $M_{\rm H\,I}/L_{\rm V}$  for these galaxies (ranging from 0.0005 to

 $0.44\,\mathrm{M_\odot/L_\odot}$ ) is consistent with a large spread in  $M_\mathrm{H_I}/L_\mathrm{B}$  found by Knapp, Turner & Cunniffe (1985) and Morganti et al. (2006) for elliptical galaxies (because our B-band data were not optimized for photometric studies, we had to rely on available V-band magnitudes from the literature; see Table 1). The large spread in  $M_\mathrm{H_I}/L_\mathrm{B}$  for elliptical galaxies compared to spiral galaxies has led Knapp et al. (1985) and Morganti et al. (2006) to conclude that the H I gas in ellipticals is decoupled from the stars and has an external origin. The possible formation mechanism of the large-scale H I discs/rings in our sample sources will be discussed in detail in Section 5.1.

Perhaps the most intriguing result from our H<sub>I</sub> study is that galaxies with large amounts of extended H<sub>I</sub> ( $M_{\rm H_I} \gtrsim 10^9 \, {\rm M_{\odot}}$ ) all have a *compact* radio source, while none of the host galaxies of the more extended FR I-type radio sources shows similar amounts of H<sub>I</sub>. This is illustrated in Fig. 6, where we plot the total mass of H<sub>I</sub> detected in emission against the linear size of the radio sources. In Paper I we already presented and discussed this segregation in large-scale H<sub>I</sub> content between compact sources and extended FR I sources, suggesting that there is a physical link between the properties of the central radio source and the large-scale properties of the ISM. In Section 5.2, we will briefly review our conclusions from Paper I.

All but one (B2 1322+36) of the radio sources in our sample that contain  $H_1$  emission are also detected in the infrared (IR) at 60  $\mu$ m (see Table 1; IR data are taken from Impey & Gregorini 1993, and references therein). However, as can be seen from Fig. 7, when taking into account the distance to the sample sources and



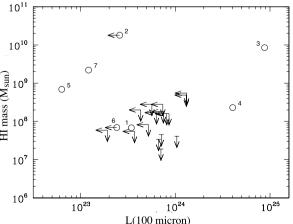


Figure 7. Total H<sub>I</sub> mass detected in emission plotted against the 60 μm (left) and 100 μm (right) *IRAS* luminosity. The arrows represent upper limits. The numbers correspond to the sources as they are given in Table 6.

hence converting the IR flux density to IR luminosity (using the simple conversion  $L_{\nu}=4\pi D^2 S_{\nu}$ ), there is no clear correlation between the large-scale H I mass content and IR luminosity. It is interesting, though, that B2 0648+27 and B2 0722+30 have by far the highest IR luminosity of our sample sources (at both 60 and 100 µm). The 60 µm emission is expected to trace cool dust that could predominantly be heated by young stars (e.g. Sanders & Mirabel 1996). Indeed, spectral analysis revealed evidence for a prominent young stellar population throughout the host galaxy for both B2 0648+27 and B2 0722+30 (Emonts et al. 2006, 2009). Based on the IR luminosity alone, we do not expect young stellar populations as prominent as in B2 0648+27 and B2 0722+30 to be present in the other radio sources in our sample (although a smaller contribution from young stars cannot be ruled out; see e.g. Wills et al. 2004).

# 4.1.1 Optical morphology

Despite the morphological and kinematical similarity of the largescale H<sub>I</sub> discs/rings, the optical host galaxy morphology of the H<sub>I</sub>-detected radio galaxies varies significantly (see Figs 1 and 2). While the merger remnant B2 0648+27 shows a distorted structure and a faint stellar ring, B2 0722+30 and B2 0258+25 contain a clear stellar disc. These three systems therefore contain a (faint) optical counterpart to the large-scale H<sub>I</sub> structure. Contrary, B2 1217+29 and NGC 3894 have the apparent morphology of dust-lane ellipticals and only a bulge component is visible in our deep optical imaging. We note, however, that these two galaxies fill a substantial part of the CCD and serious limitations in the background subtraction of the optical data limit our ability to trace faint stellar light across the region where the H<sub>I</sub> stretches (see Section 3). Moreover, NGC 3894 contains a very faint dust lane that stretches in the same direction as the H I disc. Since the H I disc is viewed edge-on, it is possible that significant extinction may obscure a very faint stellar counterpart to the large-scale H I disc.

# 4.1.2 H1 environment

Many of our sample sources contain H1-rich galaxies in their environment. However, with the exception of the late-type galaxy B2 0722+30 (Emonts et al. 2009), none of our targeted B2 radio galaxies shows any obvious evidence in H<sub>I</sub> for ongoing interactions with H<sub>I</sub>-rich companions (in the form of tidal bridges, tidal arms or tidal tails). Features such as the clouds of H<sub>I</sub> gas in between B2 1322+36 and its companion, the faint tails of H<sub>I</sub> gas stretching off the disc in B2 1217+29 and the slight distortion in the H1 discs around B20258+35 and NGC 3894 could, however, present more subtle indications for less violent, gas poorer or older interactions. A quantitative study of gas-rich companions in the environment of our sample sources would be interesting for estimating the H<sub>I</sub> accretion rate/probability in nearby radio galaxies through such less violent galaxy encounters. However, this is beyond the scope of this paper and will be presented in a future publication by Struve et al. (in preparation).

#### 4.2 H I absorption

H1 is unambiguously detected in absorption against the radio continuum for six of the 23 sample sources, while three more sources show a tentative detection (see Fig. 3). The detection rate of H1 absorption in our complete sample is therefore 24–38 per cent (depending on

whether or not the three tentative detections are included). For the compact sources and extended FR I sources, the detection rates are 33–67 and 20–27 per cent, respectively.

Our detection rate of extended FR I sources is slightly higher than that derived by Morganti et al. (2001) (who detect H I absorption in 10 per cent of FR I sources from the 2-Jy sample). However, when excluding the rare disc-dominated radio galaxy B2 0722+30 from our statistics (see Appendix A), our detection rate drops to 14–21 per cent. This is in reasonable agreement with the values found by Morganti et al. (2001), given the low number statistics in their 2-Jy sample and the fact that their upper limits on the optical depth are almost a factor of 2 larger than those in our B2 sample. It is interesting to note, however, that the FR I radio sources in the 2-Jy sample of Morganti et al. (2001) are on average more than an order of magnitude more powerful at 1.4 GHz than the FR I sources in our B2 sample. These H I absorption results therefore suggest that more powerful FR I radio sources do *not* have a higher detection rate of H I absorption compared with less powerful FR I sources.

Our detection rate of compact sources is in good agreement with the detection rate of 54 per cent that Pihlström, Conway & Vermeulen (2003) derive for a large sample of GPS and CSS sources, despite the significantly lower radio power of our sources. Interestingly, Pihlström et al. (2003), and later Gupta et al. (2006), detect an anticorrelation between the projected linear size of compact radio sources and the H<sub>I</sub> column density. Since this anticorrelation is attributed to a gradient in the distribution of the cool ISM in the central region of the radio galaxies, it seems that this is not immediately related to the segregation that we find in H<sub>I</sub> content between compact and extended sources (Section 4.1).

For most cases, the peak of the H  $_{\rm I}$  absorption appears to coincide with the systemic velocity as derived from optical emission lines. For B2 0055+30, the H  $_{\rm I}$  absorption is clearly redshifted with respect to the systemic velocity and part of it could represent gas falling into the nucleus (Morganti et al. 2009). For two other sources (B2 0222+36 and B2 1321+31) there are also indications that the peak of the H  $_{\rm I}$  absorption is redshifted with respect to  $v_{\rm sys}$ , but these detections are only tentative and we argue that the uncertainty in  $v_{\rm sys}$  determined from the optical emission lines is too large to make any claims. Many of the H  $_{\rm I}$  absorption profiles in our sample are resolved in velocity and show both blueshifted and redshifted components, consistent with what is frequently observed in compact radio sources (Pihlström et al. 2003; Vermeulen et al. 2003; Gupta et al. 2006).

In contrast to the  $H_{\rm I}$  emission results, there is no clear trend between the radio source size and the presence of  $H_{\rm I}$  absorption. We note, however, that the strength of the underlying radio continuum and the geometry of the absorbing  $H_{\rm I}$  gas are important selection effects that influence our absorption results, while they are not relevant for detecting  $H_{\rm I}$  in emission.

All the galaxies in our sample that are unambiguously detected in absorption also show H<sub>I</sub> emission-line structures at the same velocity. In fact, only one galaxy in the sample that is detected in emission is not detected in absorption, namely B2 1217+29, although Morganti et al. (2006) show that the large-scale H<sub>I</sub> matches very well the ionized gas in the central region of this galaxy. The remaining three H<sub>I</sub> absorption systems show only tentative detections. This strongly suggests that at least a significant fraction of the H<sub>I</sub> gas in many nearby absorption systems is part of gaseous structures on scales larger than just the (circum)-nuclear region. This is also in agreement with the idea that FR I sources do not necessarily require a geometrically thick torus, as already suggested by Morganti et al. (2001) from the above-mentioned low detection rate

of H<sub>I</sub> absorption among FR I sources in the 2-Jy sample (although we note that there are FR I sources for which the AGN is hidden by dust; e.g. Leipski et al. 2009).

The H<sub>I</sub> absorption characteristics of B2 0055+30 and B2 1322+36 indicate that extended H<sub>I</sub> does occur in some FR I radio galaxies, but generally in much lower amounts than that associated with a significant fraction of the compact sources in our sample. However, the low detection rate of off-nuclear H<sub>I</sub> detected in absorption against the extended radio lobes of FR I sources also suggests that such extended H<sub>I</sub> structures are not a commonly observable feature among FR I radio galaxies.

# 5 DISCUSSION

The H<sub>I</sub> results presented in this paper provide – for the first time – a systematic insight into the properties of cold gas in nearby, lowpower radio galaxies. In this section, we discuss these H<sub>I</sub> results in order to investigate the nature of low-power radio galaxies in more detail. In Section 5.1 we first summarize the H1 characteristics of our sample and conclude that, generally, we find no clear evidence for ongoing gas-rich galaxy mergers and interactions among our sample sources. Section 5.2 discusses the fact that large amounts of H<sub>I</sub> gas are only found around compact radio sources in our sample, while extended FR I sources lack similar amounts of H I gas. The possible explanations for this segregation in H<sub>I</sub> mass with radio-source size are revisited from Paper I. In Section 5.3 the H<sub>I</sub> properties of our sample of low-power radio galaxies are compared with those of radio-quiet early-type galaxies, and from this comparison we find no clear differences. Section 5.4 summarizes our understanding of the nature of low-power radio galaxies.

# 5.1 HI characteristics

Large-scale H  $_{\rm I}$  is associated with seven of the radio galaxies in our sample. The overall H  $_{\rm I}$  properties of our sample sources show a morphological trend in the sense that towards the high-mass end, all the H  $_{\rm I}$  structures are fairly regularly rotating discs/rings. Only the two H  $_{\rm I}$  detections at the low-mass end (several  $\times 10^7 \, {\rm M}_{\odot}$ ) appear much more irregular/clumpy. The regular kinematics of the large-scale H  $_{\rm I}$  discs/rings in our sample suggest that the gas is either settled or in the process of settling. The morphology of these large-scale H  $_{\rm I}$  structures is fairly uniform, although their sizes differ significantly (from 15 to 190 kpc) and their optical host galaxies show a range of morphologies.

In this section, we discuss in detail what physical processes may have formed the observed H<sub>I</sub> structures in our sample. This provides us with information about the evolutionary history of the host galaxy, which will be useful for the remainder of the discussion.

# 5.1.1 Major merger or collision

We find no evidence for *ongoing* gas-rich major mergers (i.e. mergers between galaxies with roughly equal mass) or massive galaxy collisions – in the form of large-scale tidal tails or bridges of H<sub>I</sub> gas – among our sample sources. However, as we described in detail in Paper I, the formation of a large-scale disc-like structure may be the natural outcome of a major merger between gas-rich galaxies over the time-scale of one to several Gyr (which at the same time also results in the formation of an early-type host galaxy from the merging systems; Hibbard & van Gorkom 1996). This scenario has been unambiguously verified only for B2 0648+27, whose H<sub>I</sub>

ring is gaseous tidal debris that is settling after a major merger occurred roughly 1.5 Gyr ago (Emonts et al. 2006, 2008b; see also Appendix A). For the other large-scale H I discs in our sample, such a formation history is not immediately obvious; their host galaxies appear to have a more regular optical morphology without evidence for prominent stellar tidal features (Figs 1 and 2) and they do not show evidence for a young stellar population as prominent as in B2 0648+27 across the bulge region (Emonts 2006). Nevertheless, the surface brightness of the large-scale H I discs/rings is probably too low for vigorous star formation to occur and hence they are likely to survive for many gigayears. It is possible that the large, regular disc of B2 0258+35 and elliptical morphology of NGC 3894 and B2 1217+29 reflect more evolved stages in the evolution of a merger system compared with B2 0648+27.

#### 5.1.2 Galaxy interactions

None of the radio galaxies in our sample shows clear signs of ongoing gas-rich interactions with nearby companions. The only exception is the rare disc-dominated radio galaxy B2 0722+30, which shows that – perhaps under specific circumstances – a classical radio source can occur in a system that is undergoing gas-rich interactions (Emonts et al. 2009; see also Section 5.4.3). Nevertheless, our H  $_{\rm I}$  results indicate that low-power radio galaxies in general are not associated with violent, ongoing galaxy interactions that involve more than a few  $\times 10^8 \, {\rm M}_{\odot}$  of H  $_{\rm I}$  gas. In Section 4.1.2, we already mentioned that smaller amounts of patchy H  $_{\rm I}$  emission (such as the clouds of H  $_{\rm I}$  emission observed in B2 1322+36) or slight distortions in the large-scale H  $_{\rm I}$  discs could possibly be more subtle indications for less violent, gas poorer or older galaxy interactions.

#### 5.1.3 Accretion of small companions

The presence of small amounts of H<sub>I</sub> gas ( $\lesssim$  few  $\times$  10<sup>8</sup> M $_{\odot}$ ), for example in the case of B2 0055+30, could potentially be the result of the (continuous) accretion of gas from small companions. Such events are not likely to leave obvious observational evidence of the actual accretion event (or even in the total amount of H I gas) at the sensitivity of our observations. From a much more sensitive study of H<sub>I</sub> in early-type systems, Oosterloo et al. (2010, see section 5.3) suggest that accretion of cold gas - likely over long time-scales may be a common feature among field early-type galaxies. They estimate, however, that the typical observable total H<sub>I</sub> accretion rate is smaller than  $0.1 \,\mathrm{M}_{\odot} \,\mathrm{yr}^{-1}$  (compared to at least  $0.2 \,\mathrm{M}_{\odot} \,\mathrm{yr}^{-1}$ for field spiral galaxies; Sancisi et al. 2008). We therefore argue that accretion of H I gas from small companion galaxies does not provide a sufficient explanation for the formation of the large-scale H I discs (with an H<sub>I</sub> mass of several  $\times 10^9$ – $10^{10}$  M<sub> $\odot$ </sub>) that we detected in our sample, because in that case either the number of events must be unphysically large or the companion systems are large enough that the encounter would have resulted in a more violent galaxy-galaxy interaction or merger. It could, however, explain the presence of small clouds of H I gas within the host galaxy, as for example detected in B2 0055+30. As mentioned in Section 4.1.2, estimates of the rates at which accretion of small gas-rich companions occurs in low-power radio galaxies can potentially be investigated by studying in detail the environment of nearby low-power radio galaxies (and comparing this with their radio-quiet counterparts), but this is beyond the scope of this paper.

#### 5.1.4 Cold accretion of the IGM

Kereš et al. (2005) show that gas from the intergalactic medium (IGM) can be cooled along filamentary structures without being shock-heated, resulting in the accretion of cold gas on to the host galaxy. According to Serra et al. (2006), the process of building a gaseous disc of about 10<sup>10</sup> M<sub>☉</sub> through the process of cold accretion is certainly viable and takes many gigayears. On smaller scales, Kaufmann et al. (2006) show that through the cooling of hot halo gas, cold gas can be assembled on to a galactic disc. It thus seems possible that this cold accretion scenario is a potential process for forming − over long time-scales − the range of H₁ structures that we observe in our sample.

Of course, the galaxies in our sample are evolving continuously and it is certainly possible that a combination of the above-mentioned mechanisms has occurred during their formation history. For example, the regular appearance of the H I disc in B2 1217+29, combined with the typical elliptical morphology of the host galaxy, suggests that the system is old and that the H I disc was created a long time ago. However, the two tails of H I gas that stretch from either side of the disc (Morganti et al. 2006) also suggest that the system is currently still accreting gas.

The possibility that large-scale H<sub>I</sub> structures can be gradually assembled during the evolutionary history of early-type galaxies is supported through recent numerical simulations of 'morphological quenching' by Martig et al. (2009). They suggest that transformation from stellar discs to spheroids will stabilize the gas disc, quench star formation and create a red and dead early-type system while gas accretion continues. We argue that a stabilizing factor (whether from the transformation from discs to spheroids or from the bulges of the galaxies themselves), but certainly also the low column densities of the gas, means that the presence and ongoing accretion of large reservoirs of cold gas may occur naturally in early-type galaxies.

Despite the fact that the H<sub>I</sub> emission properties can be used to investigate the formation history of the gas-rich host galaxies in our sample, it is good to keep in mind that for the majority of our sample sources (71 per cent) *no* H<sub>I</sub> emission-line structures have been detected. As we will see in the next section, this H<sub>I</sub> deficiency is particularly pronounced for the host galaxies of extended FR I sources. In Section 5.4, we will discuss in detail the nature of these H<sub>I</sub>-poor FR I sources.

## 5.2 The 'H I mass-radio size' segregation

As mentioned in Section 4.1, large amounts of H I gas ( $M_{\rm H\,I} \gtrsim 10^9\,{\rm M}_\odot$ ) are only associated with the host galaxies of compact radio sources in our sample, while none of the host galaxies of the more extended FR I radio sources shows similar amounts of large-scale H I. A well-known compact radio source from the literature that also contains a massive large-scale H I disc (59 kpc in diameter and with  $M_{\rm H\,I} = 1.5 \times 10^{10}\,{\rm M}_\odot$  for  $H_0 = 71\,{\rm km~s}^{-1}\,{\rm Mpc}^{-1}$ ) is the nearby GPS source PKS B1718–649 ( $P_{\rm 1.4\,GHz} = 24.2\,{\rm W~Hz}^{-1}$ ; Veron-Cetty et al. 1995; Tingay et al. 1997). In Paper I, we already discussed the observed segregation in large-scale H I mass content between compact and extended radio sources in our sample. It suggests that there is a physical link between the properties of the radio source and the presence of large-scale H I structures. In this section, we will review the possible explanations for the observed segregation, as discussed previously in Paper I.

#### 5.2.1 Radio-source ionization/heating

In Paper I, we discarded the possibility that large-scale H<sub>I</sub> discs/rings similar to those observed around our H1-rich compact radio sources are fully ionized when the radio jets propagate outwards. Although such a process may be viable when the radio jets are aligned in the plane of the disc (as has been seen for Coma A; Morganti et al. 2002), such a chance alignment is not expected to occur frequently. Indications that radio jets propagating perpendicular to a large-scale H<sub>I</sub> structure are not efficient in ionizing the neutral gas on tens to hundreds of kpc scale come from the recent discovery of an enormous H<sub>I</sub> disc in the nearby powerful radio galaxy NGC 612 (Emonts et al. 2009; see also Section 5.4.4) and from the presence of a 15-kpc wide central H<sub>I</sub> disc in the vicinity of fast propagating radio continuum jets in Centaurus A (Croston et al. 2009; see also Section 5.4). In addition, extensive emissionline studies show that FR I radio galaxies generally do not contain features of ionized gas as extended, massive and regularly rotating as the H<sub>I</sub> discs/rings that we find around a significant fraction of our compact radio sources (Baum et al. 1988, 1992; Baum & Heckman 1989).

The situation may be different if the large-scale H<sub>I</sub> discs/rings originated from the hot IGM that cooled and condensed on to the host galaxy in its neutral state (see Section 5.1). For X-ray luminous clusters and galaxy groups, Bîrzan et al (2004) and McNamara et al. (2005) showed that expanding X-ray cavities, produced by powerful radio jets that interact with the hot IGM, can in many cases quench cooling of this hot gas. Best et al. (2006) argued from empirical evidence that in particular the moderately powerful radio sources (similar in power to the FRI sources in our sample) are most effective in self-regulating the balance between cooling and heating of the hot gas surrounding these systems through recurrent activity. If this effect is strong enough and occurs also outside cluster environments, recurrent activity in extended FR I radio galaxies may perhaps prohibit H<sub>I</sub> structures from forming in the first place. An argument against this scenario could be the recent discovery of a very extended relic structure of radio continuum in our compact sample source B2 0258+35 (to be published in a forthcoming paper by Struve et al., in preparation). This indicates that the (recurrent) radio source in B20258+35 has not remained compact over the long time-scales required to build up a large-scale H1 disc through cold accretion.

# 5.2.2 Confinement

A possible explanation for the observed segregation between the H<sub>I</sub> mass and radio-source size is that the H<sub>I</sub>-rich compact radio sources do not grow into extended sources because they are confined or frustrated by ISM in the central region of the galaxy. If the large amounts of H I gas at large radii reflect the presence of significant amounts of gas in the central region (e.g. as a result of a major merger, which both expels gas at large scales and transports gas into the central kpc-scale region; Barnes 2002), the central ISM may be responsible for frustrating the radio jets if those are not too powerful. Interaction with the ambient medium has been suggested for each of the four most compact and most H 1-rich radio sources in our sample (Taylor, Wrobel & Vermeulen 1998; Giroletti, Giovannini & Taylor 2005a; Giroletti, Taylor & Giovannini 2005b). Although it is not clear how much gas is needed to confine a radio source (see e.g. the discussion by Holt, Tadhunter & Morganti 2003), Giroletti et al. (2005a,b) argue that the relatively low-power radio sources in NGC 4278 and B2 0648+27 cannot bore through the local ISM.

# 5.2.3 Fuelling efficiency

Alternatively, while large amounts of cold gas may provide sufficient material for fuelling the AGN, its distribution may be clumpy and the fuelling process may be inefficient. For example, while in a galaxy merger the geometry and the conditions of the encounter may be favourable to forming the observed large-scale H<sub>I</sub> structures and even deposit significant amounts of gas in the central kpc-scale region, they may perhaps not be efficient in continuously channelling gas to the very inner pc-scale region. This may prevent stable continuous fuelling of the AGN so that large-scale radio structures do not develop.

Saxton, Sutherland & Bicknell (2001) argue that galaxy mergers can also temporarily interrupt the AGN fuelling process. They show that this likely happened in the nearest FR I radio galaxy Centaurus A (see Section 5.4), where the minor merger that formed the H I disc also likely shut down the radio AGN for a period of  $\sim 10^2$  Myr, until re-started activity formed the compact inner radio lobes that we see today. It is also possible that the radio jets drive out substantial amounts of H I gas from the centre [as observed in the nearby Seyfert galaxy IC 5063 (Oosterloo et al. 2000) as well as more powerful radio sources (Morganti et al. 2003b, 2005a; Morganti, Tadhunter & Oosterloo 2005b)], terminating the fuelling process of the compact sources in our sample.

Giroletti et al. (2005a) observed that the current radio source in B2 0258+35 displays variable levels of activity, suggestive of inefficient fuelling, and is therefore not expected to grow beyond the kpc scale. As we will discuss in detail in Section 5.4, it has often been suggested that extended FR I sources are fed through the accretion of hot circumgalactic gas. This likely results in a steady fuel supply, which allows these sources to grow to their large size before feedback effects may kick in (e.g. Allen et al. 2006).

In conclusion, we therefore argue that the observed 'H I mass-radio size' segregation in our sample is most likely the result of either confinement/frustration of compact radio jets by a central dense ISM or inefficient fuelling of a significant fraction of compact jets compared with a more steady fuelling of extended FR I sources. It is very well conceivable that a combination of both processes is at work in an environment where re-started radio sources continuously have to try to fight their way through a dense ISM until the fuelling process is temporarily halted.

A similar segregation in H<sub>I</sub> mass with radio-source size is found for high-z radio galaxies by van Ojik et al. (1997). While they detect strong H<sub>I</sub> absorption in the majority of the galaxies' Lyα haloes, they also find that 90 per cent of the smaller (<50 kpc) radio sources have strong associated H<sub>I</sub> absorption, whereas only a minority of the more extended sources contain detectable H I absorption. Van Ojik et al. prefer the explanation that these small radio sources reside in dense, possibly (proto) cluster environments, where large amounts of neutral gas can exist and where the radio source vigorously interacts with the ambient gaseous medium (although also other possible scenarios are discussed). Although the radio galaxies in our sample are much less powerful and were selected not to lie in dense cluster environments, it is nevertheless intriguing that we find a similar segregation in H<sub>I</sub> content between compact and extended sources in the nearby Universe.

#### 5.3 Comparison of radio-quiet early-type galaxies

Over the past two decades, case studies of early-type galaxies have imaged large-scale H1 structures associated with these systems (see e.g. van Driel et al. 1988; van Driel & van Woerden 1989; Schiminovich et al. 1994, 1995; Morganti et al. 1997; van Gorkom & Schiminovich 1997; Sadler et al. 2000; Oosterloo, Morganti & Sadler 2001; Oosterloo et al. 2002; Serra et al. 2006; Donovan et al. 2009). Many of these large-scale H1 structures have an H1 mass and morphology similar to the structures that we find around the H1-rich radio galaxies in our sample. Even a significant fraction of early-type galaxies that optically can be classified as 'dry' merger systems (i.e. systems that supposedly formed as a result of a major merger between red and dead galaxies without any gaseous component) is found to contain significant amounts of cool gas when observed with radio telescopes (Donovan, Hibbard & van Gorkom 2007; Serra & Oosterloo 2010).

Recently, Oosterloo et al. (2007, 2010) have completed two studies that obtained quantitative results on the occurrence and morphology of large-scale H<sub>I</sub> in early-type galaxies (not selected on radio loudness). These two studies are therefore ideally suited for a detailed comparison with the H<sub>I</sub> properties of our complete sample of B2 radio galaxies. The first study by Oosterloo et al. (2007) involved follow-up imaging of H<sub>I</sub> in early-type galaxies detected by Sadler (2001) in the single-dish H 1 Parkes All-Sky Survey (HIPASS; Barnes et al. 2001; Meyer et al. 2004). The second study by Oosterloo et al. (2010) involved deep H<sub>I</sub> imaging of 33 nearby early-type galaxies selected from a representative sample of early-type galaxies observed with the optical integral field spectrograph SAURON (Spectrographic Areal Unit for Research on Optical Nebulae). Of these 33, 20 are field early-type galaxies (an extension of earlier work done by Morganti et al. 2006), while 13 are Virgo-cluster systems. Since we excluded cluster sources from our B2 radio galaxy sample (Section 2), we will only take into account the field earlytype galaxies from the SAURON sample in the remainder of this section. The early-type galaxies from the HIPASS and SAURON samples have a typical radio power  $P_{1.4\,\text{GHz}} < 10^{22}\,\text{W}$ , i.e. significantly lower than that of our B2 sample of radio galaxies. The B2 and the SAURON samples have one source in common, namely B2 1217+29, which is by far the strongest radio source in the SAURON sample and the second weakest source in our B2 sample. It is interesting to note that the only two objects in the HIPASS sample with  $P_{1.4\,\text{GHz}} > 10^{22.1}\,\text{W}$  both have a *compact* radio source as well as significant amounts of large-scale H<sub>I</sub> gas, in agreement with the trend that we find in our B2 sample (Section 5.2).

Table 7 summarizes both the H<sub>I</sub> detection limits and the H<sub>I</sub> detection rates of the HIPASS, B2 and SAURON samples. There is a substantial difference in sensitivity between the three samples, which makes a comparison of the H<sub>I</sub> detection rates difficult.

Table 7. HI detection rates of the various samples of early-type galaxies.

	HIPASS	B2	SAURON (field sample)
No of galaxies Detection limit (M⊙) Detection rate (per cent)	818 $\sim 10^9$ $9^b$	21a few × 108 29	20  few × 10 <sup>6</sup> 70
Per cent with $M_{\rm HI} > 10^9  {\rm M}_{\odot}$ Per cent with $M_{\rm HI} \gtrsim 10^8  {\rm M}_{\odot}$	9 <sup>b</sup>	10 29	10 35

<sup>&</sup>lt;sup>a</sup>Complete B2 sample, does not include NGC 3894 and B2 1557+26 (see Section 2).

<sup>&</sup>lt;sup>b</sup> From Sadler et al. (in preparation); for early results, see Sadler (2001).

Nevertheless, when looking at the high-mass end, the percentage of sample sources with  $M_{\rm H\,I}\gtrsim 10^9\,{\rm M}_\odot$  is roughly the same for the three samples. Towards the low-mass end, the percentage of radio-quiet galaxies in the SAURON field sample with  $M_{\rm H\,I}\gtrsim 10^8\,{\rm M}_\odot$  is also very similar to that of our B2 sample of radio-loud galaxies. In the presence of a radio continuum source, low amounts of H I gas could be observed in absorption rather than emission. When including the additional three galaxies from our B2 sample with a tentative H I absorption detection, the H I detection rate for our sample of radio-loud early-type galaxies raises to 43 per cent. Therefore — within the significant uncertainty due to non-uniform sensitivity and relatively low number statistics — there does not appear to be a significant difference in the H I total mass content between the radio-loud and radio-quiet samples.<sup>3</sup>

Regarding the morphology, about two-thirds of the H1 structures that are imaged in the HIPASS follow-up study are large and regularly rotating discs or rings (Oosterloo et al. 2007), similar to the H1 structures at the high-mass end of the B2 sample. The morphology of the H1 structures in the SAURON sample is diverse, with H1 morphologies ranging from regular rotating discs to irregular clouds, tails and complex distributions. Also here, the strongest H1 detections are often regular disc/ring-like structures, although the good sensitivity of these observations clearly reveals more complex kinematics than observed for the HIPASS and B2 samples (Morganti et al. 2006; Oosterloo et al. 2010). At the low-mass end, the H1 structures in the SAURON sample often have a much more irregular or clumpy appearance (as do B2 1322+36 and B2 0055+30 in our radio-loud B2 sample).

Thus – as far as we can tell from the limited comparison between the three systematic studies – there appears to be no major difference in both H<sub>I</sub> detection rate and H<sub>I</sub> morphology between the radio-quiet and radio-loud early-type galaxies in these samples. For sure, across the range of masses that we studied in this paper, there is no evidence that our radio-loud sample has a higher content of large-scale H<sub>I</sub> gas or contains more tidally distorted H<sub>I</sub> structures than the radio-quieter samples. If confirmed by larger samples with comparable sensitivity, this may indicate that the radio-loud phase could be just a short period that occurs at some point during the lifetime of many – or maybe even all? – early-type galaxies. This would add to the growing evidence that radio-AGN activity can be an episodic or recurrent phenomenon (see e.g. Saikia & Jamrozy 2009, for a review).

These conclusions are in agreement with a recent study of CO in nearby radio galaxies by Ocana Flaquer et al. (2010), who find no difference in the molecular hydrogen (H<sub>2</sub>) mass content between their sample of nearby radio galaxies and a sample of genuine early-type galaxies by Wiklind, Combes & Henkel (1995). Our results also agree with the fact that Bettoni et al. (2001, 2009) find that – regarding low-power radio AGN – both radio and non-radio ellipticals follow the same Fundamental Plane and Core Fundamental Plane. Capetti & Balmaverde (2006) (also Capetti & Balmaverde 2005; Balmaverde & Capetti 2006) show that radio-loud AGN occur only in early-type galaxies with a shallow inner cusp ('core galaxies'), while those with steep (power-law) cusps solely harbour AGN that are radio-quiet. In that case, a radio-loud phase could be a common feature only among 'core' early-type galaxies. Nevertheless,

Capetti & Balmaverde (2006) also show that – apart from the properties of the central cusp – this radio-loud/radio-quiet dichotomy is not apparently related to other properties of the host galaxy.

# 5.4 The nature of low-power radio galaxies

#### 5.4.1 FRI sources

The lack of detectable amounts of H<sub>I</sub> in most FR I radio galaxies is in agreement with the growing evidence that the AGN in these systems are not associated with galaxy mergers, collisions or violent ongoing interactions that involve significant amounts of cool gas. While this was already suggested from optical studies by Heckman et al. (1986) and Baum et al. (1992) (see Section 1), our H<sub>I</sub> results provide – for the first time in a systematic way – *direct* evidence for the lack of cold gas that would be associated with such violent events. Various studies suggest that low-power FR I radio sources generally also lack evidence for a thick torus and classical accretion disc (Chiaberge et al. 1999; Morganti et al. 2001). Furthermore, there is growing evidence that these low-power radio sources are likely fed through a quasi-spherical accretion of hot gas from the galaxy's halo or IGM directly on to the nucleus (Allen et al. 2006; Best et al. 2006; Balmaverde, Baldi & Capetti 2008). As we already mentioned in Section 1, Hardcastle et al. (2007) agree with such a scenario, but extend on this idea in the sense that all low-excitation AGN (including almost all – but not exclusively – FR I sources) may share this accretion mechanism (see also Baldi & Capetti 2008). We argue that the lack of large amounts of H<sub>I</sub> gas in extended FRI sources, as well as the similarity in H<sub>I</sub> properties between our sample of low-power radio galaxies and that of radio-quiet(er) early-type galaxies, is in agreement with the growing evidence that the AGN in FR I radio galaxies is generally fed through the steady accretion of hot circumgalactic gas.

Although accretion of hot IGM directly on to the central engine provides a good explanation for the H  $_{\rm I}$  properties of FR I radio galaxies, other possible feeding mechanisms need to be considered. As mentioned in Section 5.1, our observations cannot rule out that much less violent, gas-poor or old interactions may be associated with FR I galaxies. Colina & de Juan (1995) argue that elliptical—elliptical mergers — often referred to as 'dry' mergers — may occur frequently among FR I sources. Since a mass accretion rate as little as  $10^{-3}$ – $10^{-5}$   $M_{\odot}$  yr $^{-1}$  may be sufficient to power a radio source (e.g. van Gorkom et al. 1989), even a relatively dry merger (which does not contain observable amounts of H  $_{\rm I}$  gas) could potentially still carry enough fuel to feed the radio source for a significant time. Given these low mass accretion rates, it may even be conceivable that stellar mass-loss processes (e.g. Willson 2000) are able to deliver the potential AGN fuel to the central region.

It may also be possible that, over long time-scales, (continuous) accretion of gas can build up a concentration or even a disc of gas and dust in the central region (which are known to exist in FR I radio galaxies; Verdoes Kleijn et al. 1999; Capetti et al. 2000; de Ruiter et al. 2002), which may potentially provide the fuel supply for the AGN. As mentioned in Section 5.1, either cold accretion from the IGM or minor accretion events of companion galaxies (which do not leave observable amounts of H I debris) are potential processes that may drive this accretion.

Oosterloo et al. (2010) find an intriguing trend that 'normal' early-type galaxies that are detected in H<sub>I</sub> (but often with an H<sub>I</sub> mass lower than the detection limit in our sample) are more likely to contain a very faint and (in many cases) very compact radio continuum component compared with early-type galaxies that are

<sup>&</sup>lt;sup>3</sup>We again note that these detection rates are based on non-cluster early-type galaxies; di Serego Alighieri et al. (2007) and Oosterloo et al. (2010) show that the H<sub>I</sub> detection rate of early-type galaxies in the Virgo Cluster is dramatically lower.

not detected in H<sub>I</sub>. This suggests that the cold gas contributes – at least to some extent – to the feeding of a very low-power radio AGN in some early-type galaxies. We note, however, that the radio continuum sources in these systems are several orders of magnitude less powerful than the classical 'low-power' radio sources in our B2 sample; hence, it is very well conceivable that there are substantial differences between these two types of AGN (though a more detailed comparison certainly deserves further attention).

We therefore conclude that our H<sub>I</sub> results are in agreement with the growing evidence that classical FRI radio sources are fed through the steady accretion of hot circumgalactic gas and *not* by violent gas-rich galaxy mergers and interactions, but that there are other possible mechanisms that cannot be ruled out.

Centaurus A. The lack of detectable amounts ( $\gtrsim$  few  $\times$  10<sup>8</sup> M $_{\odot}$ ) of large-scale H I in nearby FR I radio galaxies seems, at first sight, in contradiction with H<sub>I</sub> observations of Centaurus A. Cen A is by far the nearest FRI radio galaxy and hence studied in much greater detail than any other radio galaxy. Cen A has an extended (650 kpc) FR I radio source and contains a total of  $6 \times 10^8 \,\mathrm{M}_{\odot}$  of H<sub>I</sub> gas  $(4.5 \times 10^8 \,\mathrm{M}_{\odot})$  in a central 15 kpc disc and  $1.5 \times 10^8 \,\mathrm{M}_{\odot}$  in faint outer shells; van Gorkom et al. 1990; Schiminovich et al. 1994; Struve et al. 2009). From X-ray observations, Kraft et al. (2003), Croston, Kraft & Hardcastle (2007) and Croston et al. (2009) argue that Cen A may be a non-typical low-power radio galaxy in that it shares some properties (supersonic expansion of one of the inner radio lobes and a high intrinsic absorption of the nucleus) with more powerful FR II radio galaxies, which are often associated with gasrich galaxy mergers. Indeed, it has been argued that the H I structures in Cen A formed as a result of a minor merger (Schiminovich et al. 1994), so it is certainly possible that Cen A is indeed not a 'typical' FR I radio galaxy.

On the other hand, Struve et al. (2009) find no evidence from the H<sub>I</sub> properties that the minor merger event in Cen A is responsible for fuelling the current episode of radio-AGN activity [in fact, Saxton et al. (2001) suggest that this minor merger was responsible for temporarily shutting down the radio AGN rather than triggering the current episode of radio-AGN activity]. Struve et al. (2009) also show that if Cen A would be located at the average distance of our B2 sample sources, a significant part of the H<sub>I</sub> disc would not be detectable in emission but in absorption. In addition, at large distances the relatively compact continuum from the inner radio lobes is likely to dominate the radio-source structure.

From the H<sub>I</sub> results presented in this paper, there is thus no unambiguous evidence either in favour or against the idea that Cen A is not a typical FRI radio galaxy, but it does serve as a strong reminder of the observational limitations of our current sample.

#### 5.4.2 Low-power compact sources

Contrary to the extended FR I sources, a significant fraction of the low-power compact sources in our sample do contain enormous discs/rings of H<sub>I</sub> gas, some of which could be related to a past gas-rich merger event. However, we saw in Section 5.1 that these H<sub>I</sub> structures are at least one to several Gyr old. The lifetime of extended, low-power radio sources is generally believed to be not more than about 10<sup>8</sup> yr (e.g. Parma et al. 2002) and the compact radio sources in our sample are believed to be even significantly younger (Taylor et al. 1998; Giroletti et al. 2005a). This suggests that the onset of the current episode of radio-AGN activity started long after the initial formation of these H<sub>I</sub> discs. In Emonts et al.

(2006) (where we studied the case of B2 0648+27) we discussed that in (post-)merger systems, significant time delays between the initial merger and the onset of the radio-AGN activity may not be uncommon. Also, it is possible that there have been previous episodes of AGN activity – as we mentioned in Section 5.3, growing evidence suggests that AGN activity could be episodic in nature (e.g. Saikia & Jamrozy 2009) and there are indications that there is likely a high incidence of H I absorption associated with rejuvenated radio sources (Saikia, Gupta & Konar 2007; Chandola, Saikia & Gupta 2010). Nevertheless, a direct causal connection between the formation of the H I discs/rings and the triggering of the *current* episode of radio-AGN activity is not immediately apparent.

Therefore, the feeding mechanism of these compact radio sources remains ambiguous. However, the 'H<sub>I</sub> mass-radio size' segregation that we find (Section 5.1) indicates that the fuelling mechanism and/or the evolution of these H<sub>I</sub>-rich compact radio sources is fundamentally different from that of the extended FR I sources and somehow related to the presence of large amounts of H<sub>I</sub> gas.

# 5.4.3 Comparison with Seyfert sources

Our H<sub>I</sub> results on low-power radio galaxies are also interesting when compared with the properties of nearby Seyfert galaxies. Seyfert nuclei are often found in spiral galaxies and a significant fraction contains a very compact and low luminosity radio AGN (with a total radio power well below that of the low-power radio galaxies in our sample; e.g. Ho & Ulvestad 2001). Thus, while discdominated Sevfert galaxies (with a prominent H<sub>I</sub> and stellar disc) often contain a very faint radio AGN, we find that a significant fraction of much brighter compact radio sources is hosted by early-type galaxies with more diffuse large-scale H1 discs and that classical, extended FR I sources occur in early-type galaxies without a prominent disc. This may hint to a continuum in radio-source properties from late- to early-type galaxies. A more detailed study on the comparison between the radio-AGN activity and the host galaxy's disc properties across the full spectrum of galaxy morphologies deserved further investigation, but is beyond the scope of this paper.

Kuo et al. (2008) and Tang et al. (2008) found from H I studies that local disc-dominated Seyfert galaxies generally show evidence for ongoing gas-rich interactions and that these interactions are important for the occurrence of the nuclear activity. From the lack of evidence of ongoing gas-rich interactions among our sample sources, we argue that the fuelling mechanism of low-power radio galaxies is likely fundamentally different from that of disc-dominated Seyfert galaxies. We note, however, that the Seyfert sources in the samples of Kuo et al. (2008) and Tang et al. (2008) all have a redshift comparable to the low-redshift range of our sample of radio galaxies; hence, a more in-depth investigation would be necessary in order to determine to what extent sensitivity issues limit this comparison.

Interestingly, the only disc-dominated FR I radio galaxy in our sample (B2 0722+30) shows H I properties similar to those of local disc-dominated Seyfert systems (namely a regular H I/stellar disc and H I-rich interactions with companions). This could mean that the host galaxy environment and AGN feeding mechanism of B2 0722+30 more closely resemble those of nearby Seyfert galaxies rather than those of low-power radio galaxies in general (despite the clear evidence for a typical FR I radio AGN not commonly observed among Seyferts; see Emonts et al. 2009).

#### 5.4.4 Comparison with powerful (FR II) sources

As mentioned in Section 1, powerful radio galaxies with strong emission lines have – in contrast to our results on FR I sources – often been associated with gas-rich galaxy mergers or collisions. We recently found evidence for a large-scale (140 kpc) H I disc associated with the nearby powerful radio galaxy NGC 612 (PKS 0131–36; Emonts et al. 2008a). This radio source has clear FR II properties and shows a faint H I bridge that stretches across 400 kpc towards a gas-rich companion galaxy, indicating that a collision between both systems likely occurred (Emonts et al. 2008a). In a future paper we will investigate the large-scale H I properties of a small sample of nearby powerful FR II radio galaxies, which will allow us to compare the general H I properties between low- and high-power (as well as low- and high-excitation) radio galaxies.

#### 6 CONCLUSIONS

From our study of large-scale H I in a complete sample of nearby low-power radio galaxies (compact and FR I), we derive the following conclusions.

- (i) Our detection rate of H<sub>I</sub> emission directly associated with the radio galaxy is 29 per cent (with a detection limit of  $\sim 10^8$  M<sub> $\odot$ </sub>).
- (ii) We find *no* evidence for *ongoing* gas-rich galaxy mergers, collisions or violent interactions associated with the early-type host galaxies of low-power radio sources. At the high-mass end, all the H  $_{\rm I}$  structures are fairly regularly rotating large-scale discs/rings, while at the low-mass end (several  $\times 10^7\,{\rm M}_{\odot}$ ) the H  $_{\rm I}$  distribution appears much more clumpy. The large-scale H  $_{\rm I}$  discs/rings are at least one to several Gyr old.
- (iii) There is a clear segregation in H I mass content between compact and extended radio sources in our sample. Large amounts of H I (with  $M_{\rm H\,I} \gtrsim 10^9\,{\rm M}_\odot$ ) are only observed around host galaxies with a compact radio source, while none of the host galaxies of the more extended FR I radio sources shows similar amounts of large-scale H I. This suggests that there is a physical link between the properties of the radio source and the presence of large-scale H I structures, which we ascribe most likely either to confinement/frustration of the compact radio sources by the presence of large amounts of gas or to the lack of growth of the compact sources as a result of inefficient fuelling.
- (iv) Our H  $_{\rm I}$  results indicate that extended FR I radio galaxies are generally hosted by H  $_{\rm I}$ -poor galaxies. Only low amounts of H  $_{\rm I}$  ( $<10^8\,{\rm M}_{\odot}$ ) have been detected in a small fraction of these systems. These results are in agreement with the growing belief that extended FR I radio galaxies are fuelled through the accretion of their circumgalactic hot gas (although other mechanisms cannot be excluded).
- (v) From a limited comparison with samples of radio-quiet early-type galaxies, our complete sample of low-power radio galaxies shows no apparent difference in H<sub>I</sub> properties (detection rate, mass and morphology) compared with these radio-quiet samples. If confirmed by larger samples with uniform sensitivity, this could mean that a classical low-power radio source may occur at some point during the lifetime of many or perhaps even all early-type galaxies (at least the ones with a shallow central cusp).

# **ACKNOWLEDGMENTS**

We would like to thank Jacqueline van Gorkom for her great help and useful discussions. Also many thanks to our referee Dhruba Saikia for valuable suggestions that improved this paper. BHCE thanks Columbia University, the Kapteyn Astronomical Institute and ASTRON for their hospitality during parts of this project and acknowledges the corresponding funding received from the University of Groningen and the Netherlands Organisation for Scientific Research - NWO (Rubicon grant 680.50.0508). The National Radio Astronomy Observatory is a facility of the National Science Foundation operated under cooperative agreement by Associated Universities, Inc. The Westerbork Synthesis Radio Telescope is operated by the ASTRON (Netherlands Foundation for Research in Astronomy) with support from NWO. The Michigan-Dartmouth-MIT Observatory at Kitt Peak is owned and operated by a consortium of the University of Michigan, Dartmouth College, Ohio State University, Columbia University and Ohio University. The NASA/IPAC Extragalactic Database (NED) is operated by the Jet Propulsion Laboratory, California Institute of Technology, under contract with the National Aeronautics and Space Administration.

#### REFERENCES

Allen S. W., Dunn R. J. H., Fabian A. C., Taylor G. B., Reynolds C. S., 2006, MNRAS, 372, 21

Baldi R. D., Capetti A., 2008, A&A, 489, 989

Baldry I. K., Glazebrook K., Brinkmann J., Ivezić Ž., Lupton R. H., Nichol R. C., Szalay A. S., 2004, ApJ, 600, 681

Balmaverde B., Capetti A., 2006, A&A, 447, 97

Balmaverde B., Baldi R. D., Capetti A., 2008, A&A, 486, 119

Barnes J. E., 2002, MNRAS, 333, 481

Barnes D. G. et al., 2001, MNRAS, 322, 486

Baum S. A., Heckman T., 1989, ApJ, 336, 702

Baum S. A., Heckman T. M., Bridle A., van Breugel W. J. M., Miley G. K., 1988, ApJS, 68, 643

Baum S. A., Heckman T. M., van Breugel W., 1992, ApJ, 389, 208

Best P. N., Kaiser C. R., Heckman T. M., Kauffmann G., 2006, MNRAS, 368, L67

Bettoni D., Falomo R., Fasano G., Govoni F., Salvo M., Scarpa R., 2001, A&A, 380, 471

Bettoni D., Falomo R., Parma P., de Ruiter H., Fanti R., 2009, A&A, 508, 1253

Bîrzan L., Rafferty D. A., McNamara B. R., Wise M. W., Nulsen P. E. J., 2004, ApJ, 607, 800

Bridle A. H., Davis M. M., Fomalont E. B., Willis A. G., Strom R. G., 1979, ApJ, 228, L9

Briggs D. S., 1995, PhD thesis, New Mexico Institute of Mining and Technology

Burbidge G., Crowne A. H., 1979, ApJS, 40, 583

Canalizo G., Stockton A., 2001, ApJ, 555, 719

Capetti A., Balmaverde B., 2005, A&A, 440, 73

Capetti A., Balmaverde B., 2006, A&A, 453, 27

Capetti A., de Ruiter H. R., Fanti R., Morganti R., Parma P., Ulrich M. H., 2000, A&A, 362, 871

Cayatte V., Kotanyi C., Balkowski C., van Gorkom J. H., 1994, AJ, 107, 1003

Chandola Y., Saikia D. J., Gupta N., 2010, MNRAS, 403, 269

Chiaberge M., Capetti A., Celotti A., 1999, A&A, 349, 77

Chung A., van Gorkom J. H., Kenney J. D. P., Crowl H., Vollmer B., 2009, AJ, 138, 1741

Colina L., de Juan L., 1995, ApJ, 448, 548

Colla G. et al., 1970, A&AS, 1, 281

Croston J. H., Kraft R. P., Hardcastle M. J., 2007, ApJ, 660, 191

Croston J. H. et al., 2009, MNRAS, 395, 1999

de Ruiter H. R., Parma P., Fanti C., Fanti R., 1986, A&AS, 65, 111

de Ruiter H. R., Parma P., Capetti A., Fanti R., Morganti R., 2002, A&A, 396, 857

di Serego Alighieri S. et al., 2007, A&A, 474, 851

Dickey J. M., 1986, ApJ, 300, 190

- Donovan J. L., Hibbard J. E., van Gorkom J. H., 2007, AJ, 134, 1118
- Donovan J. L. et al., 2009, AJ, 137, 5037
- Ekers R. D., Fanti R., Lari C., Parma P., 1981, A&A, 101, 194
- Emonts B. H. C., 2006, PhD thesis, Univ. of Groningen
- Emonts B. H. C., Morganti R., Tadhunter C. N., Holt J., Oosterloo T. A., van der Hulst J. M., Wills K. A., 2006, A&A, 454, 125
- Emonts B. H. C., Morganti R., Oosterloo T. A., van der Hulst J. M., van Moorsel G., Tadhunter C. N., 2007, A&A, 464, L1 (Paper I)
- Emonts B. H. C., Morganti R., Oosterloo T. A., Holt J., Tadhunter C. N., van der Hulst J. M., Ojha R., Sadler E. M., 2008a, MNRAS, 387, 197
- Emonts B. H. C., Morganti R., van Gorkom J. H., Oosterloo T. A., Brogt E., Tadhunter C. N., 2008b, A&A, 488, 519
- Emonts B. H. C., Tadhunter C. N., Morganti R., Oosterloo T. A., Holt J., Brogt E., van Moorsel G., 2009, MNRAS, 396, 1522
- Fabian A. C., Rees M. J., 1995, MNRAS, 277, L55
- Fanaroff B. L., Riley J. M., 1974, MNRAS, 167, 31P
- Fanti C., Fanti R., de Ruiter H. R., Parma P., 1986, A&AS, 65, 145
- Fanti C., Fanti R., de Ruiter H. R., Parma P., 1987, A&AS, 69, 57
- Giroletti M., Giovannini G., Taylor G. B., 2005a, A&A, 441, 89
- Giroletti M., Taylor G. B., Giovannini G., 2005b, ApJ, 622, 178
- Greene J., Lim J., Ho P. T. P., 2004, ApJS, 153, 93
- Gupta N., Salter C. J., Saikia D. J., Ghosh T., Jeyakumar S., 2006, MNRAS, 373, 972
- Hardcastle M. J., Evans D. A., Croston J. H., 2007, MNRAS, 376, 1849
- Heckman T. M., Balick B., van Breugel W. J. W., Miley G. K., 1983, AJ, 88, 583
- Heckman T. M. et al., 1986, ApJ, 311, 526
- Hibbard J. E., van Gorkom J. H., 1996, AJ, 111, 655
- Ho L. C., Ulvestad J. S., 2001, ApJS, 133, 77
- Holt J., Tadhunter C. N., Morganti R., 2003, MNRAS, 342, 227
- Impey C., Gregorini L., 1993, AJ, 105, 853
- Impey C. D., Wynn-Williams C. G., Becklin E. E., 1990, ApJ, 356, 62
- Kaufmann T., Mayer L., Wadsley J., Stadel J., Moore B., 2006, MNRAS, 370, 1612.
- Keel W. C., White R. E., III, Owen F. N., Ledlow M. J., 2006, AJ, 132, 2233
- Kereš D., Katz N., Weinberg D. H., Davé R., 2005, MNRAS, 363, 2
- Knapp G. R., Turner E. L., Cunniffe P. E., 1985, AJ, 90, 454
- Kraft R. P., Vázquez S. E., Forman W. R., Jones C., Murray S. S., Hardcastle M. J., Worrall D. M., Churazov E., 2003, ApJ, 592, 129
- Kuo C.-Y., Lim J., Tang Y.-W., Ho P. T. P., 2008, ApJ, 679, 1047
- Labiano A., O'Dea C. P., Barthel P. D., de Vries W. H., Baum S. A., 2008, A&A, 477, 491
- Laing R. A., Peacock J. A., 1980, MNRAS, 190, 903
- Laing R. A., Canvin J. R., Cotton W. D., Bridle A. H., 2006, MNRAS, 368,
- Lees J. F., 1994, in Shlosman I., ed., Mass-Transfer Induced Activity in Galaxies. Cambridge Univ. Press, Cambridge, p. 432
- Leipski C., Antonucci R., Ogle P., Whysong D., 2009, ApJ, 701, 891
- Lin D. N. C., Pringle J. E., Rees M. J., 1988, ApJ, 328, 103
- McNamara B. R., Nulsen P. E. J., Wise M. W., Rafferty D. A., Carilli C., Sarazin C. L., Blanton E. L., 2005, Nat, 433, 45
- Martig M., Bournaud F., Teyssier R., Dekel A., 2009, ApJ, 707, 250
- Martini P., 2004, in Storchi-Bergmann T., Ho L. C., Schmitt H. R., eds, Proc. IAU Symp. 222, The Interplay Among Black Holes, Stars and ISM in Galactic Nuclei. Kluwer, Dordrecht, p. 235
- Meyer M. J. et al., 2004, MNRAS, 350, 1195
- Mihos J. C., Hernquist L., 1996, ApJ, 464, 641
- Morganti R., Sadler E., Oosterloo T., Pizzella A., Bertola F., 1997, AJ, 113, 937
- Morganti R., Oosterloo T. A., Tadhunter C. N., van Moorsel G., Killeen N., Wills K. A., 2001, MNRAS, 323, 331
- Morganti R., Oosterloo T. A., Tinti S., Tadhunter C. N., Wills K. A., van Moorsel G., 2002, A&A, 387, 830
- Morganti R., Oosterloo T. A., Capetti A., de Ruiter H. R., Fanti R., Parma P., Tadhunter C. N., Wills K. A., 2003a, A&A, 399, 511
- Morganti R., Oosterloo T. A., Emonts B. H. C., van der Hulst J. M., Tadhunter C. N., 2003b, ApJ, 593, L69

- Morganti R., Oosterloo T., Tadhunter C., Emonts B., van Moorsel G., 2004, in Aalto S., Huttemeister S., Pedlar A., eds, ASP Conf. Ser. Vol. 320, The Neutral ISM in Starburst Galaxies. Astron. Soc. Pac., San Francisco, p. 57
- Morganti R., Oosterloo T. A., Tadhunter C. N., van Moorsel G., Emonts B., 2005a, A&A, 439, 521
- Morganti R., Tadhunter C. N., Oosterloo T. A., 2005b, A&A, 444, L9 Morganti R. et al., 2006, MNRAS, 371, 157
- Morganti R., Oosterloo T., Struve C., Saripalli L., 2008, A&A, 485, L5
- Morganti R., Peck A. B., Oosterloo T. A., van Moorsel G., Capetti A., Fanti R., Parma P., de Ruiter H. R., 2009, A&A, 505, 559
- Noel-Storr J., Baum S. A., Verdoes Kleijn G., van der Marel R. P., O'Dea C. P., de Zeeuw P. T., Carollo C. M., 2003, ApJS, 148, 419
- Noordermeer E., van der Hulst J. M., Sancisi R., Swaters R. A., van Albada T. S., 2005, A&A, 442, 137
- Ocana Flaquer B., Leon S., Combes F., Lim J., 2010, A&A, in press, preprint (arXiv:1001.5009)
- Oosterloo T. A., Morganti R., Tzioumis A., Reynolds J., King E., McCulloch P., Tsvetanov Z., 2000, AJ, 119, 2085
- Oosterloo T., Morganti R., Sadler E. M., 2001, in Hibbard J. E., Rupen M., van Gorkom J. H., eds, ASP Conf. Ser. Vol. 240, Gas and Galaxy Evolution. Astron. Soc. Pac., San Francisco, p. 251
- Oosterloo T. A., Morganti R., Sadler E. M., Vergani D., Caldwell N., 2002, AJ, 123, 729
- Oosterloo T. A., Morganti R., Sadler E. M., van der Hulst T., Serra P., 2007, A&A, 465, 787
- Oosterloo T. A. et al., 2010, MNRAS, submitted
- Parma P., de Ruiter H. R., Fanti C., Fanti R., 1986, A&AS, 64, 135
- Parma P., Murgia M., de Ruiter H. R., Fanti R., 2002, New Astron. Rev., 46, 313
- Peck A. B., Taylor G. B., 1998, ApJ, 502, L23
- Pihlström I. M., 2001, PhD thesis, Chalmers Univ. Technology
- Pihlström Y. M., Conway J. E., Vermeulen R. C., 2003, A&A, 404, 871
- Prieto M. A., Maciejewski W., Reunanen J., 2005, AJ, 130, 1472
- Raimond E., Faber S. M., Gallagher J. S., Knapp G. R., 1981, ApJ, 246, 708
  Sadler E. M., 2001, in Hibbard J. E., Rupen M., van Gorkom J. H., eds, ASP
  Conf. Ser. Vol. 240, Gas and Galaxy Evolution. Astron. Soc. Pac., San Francisco, p. 445
- Sadler E. M., Oosterloo T. A., Morganti R., Karakas A., 2000, AJ, 119, 1196 Saikia D. J., Jamrozy M., 2009, Bull. Astron. Soc. India, 37, 63
- Saikia D. J., Gupta N., Konar C., 2007, MNRAS, 375, L31
- Sánchez-Blázquez P., Gorgas J., Cardiel N., González J. J., 2006, A&A, 457, 809
- Sancisi R., Fraternali F., Oosterloo T., van der Hulst T., 2008, A&AR, 15, 189
- Sanders D. B., Mirabel I. F., 1996, ARA&A, 34, 749
- Sanghera H. S., Saikia D. J., Luedke E., Spencer R. E., Foulsham P. A., Akujor C. E., Tzioumis A. K., 1995, A&A, 295, 629
- Saxton C. J., Sutherland R. S., Bicknell G. V., 2001, ApJ, 563, 103
- Schilizzi R. T., Fanti C., Fanti R., Parma P., 1983, A&A, 126, 412
- Schiminovich D., van Gorkom J. H., van der Hulst J. M., Kasow S., 1994, ApJ, 423, L101
- Schiminovich D., van Gorkom J. H., van der Hulst J. M., Malin D., 1995, ApJ, 444, L77
- Schlosman I., Frank J., Begelman M. C., 1989, Nat, 338, 45
- Serra P., Oosterloo T. A., 2010, MNRAS, 401, L29
- Serra P., Trager S. C., van der Hulst J. M., Oosterloo T. A., Morganti R., 2006, A&A, 453, 493
- Solanes J. M., Manrique A., García-Gómez C., González-Casado G., Giovanelli R., Haynes M. P., 2001, ApJ, 548, 97
- Struve C., Morganti R., Oosterloo T. A., 2008, Memorie Soc. Astron. Ital., 79, 1096
- Struve C., Morganti R., Oosterloo T. A., Emonts B. H. C., 2009, PASA, in press (arXiv:0910.4238)
- Tadhunter C., Robinson T. G., González Delgado R. M., Wills K., Morganti R., 2005, MNRAS, 356, 480
- Tang Y.-W., Kuo C.-Y., Lim J., Ho P. T. P., 2008, ApJ, 679, 1094
- Taylor G. B., Wrobel J. M., Vermeulen R. C., 1998, ApJ, 498, 619

Tingay S. J. et al., 1997, AJ, 113, 2025

Tonry J. L., Dressler A., Blakeslee J. P., Ajhar E. A., Fletcher A. B., Luppino G. A., Metzger M. R., Moore C. B., 2001, ApJ, 546, 681

Urry C. M., Padovani P., 1995, PASP, 107, 803

van Driel W., van Woerden H., 1989, A&A, 225, 317

van Driel W., van Woerden H., Schwarz U. J., Gallagher J. S., III, 1988, A&A, 191, 201

van Gorkom J., Schiminovich D., 1997, in Arnaboloi M., Da Costa G. S., Sama P., eds, ASP Conf. Ser. Vol. 116. The Nature of Elliptical Galaxies. Astron. Soc. Pac., San Francisco, p. 310

van Gorkom J. H., Knapp G. R., Ekers R. D., Ekers D. D., Laing R. A., Polk K. S., 1989, AJ, 97, 708

van Gorkom J. H., van der Hulst J. M., Haschick A. D., Tubbs A. D., 1990, AJ, 99, 1781

van Ojik R., Roettgering H. J. A., Miley G. K., Hunstead R. W., 1997, A&A, 317, 358

Verdoes Kleijn G. A., Baum S. A., de Zeeuw P. T., O'Dea C. P., 1999, AJ, 118, 2592

Vermeulen R. C. et al., 2003, A&A, 404, 861

Véron-Cetty M. P., Véron P., 2001, A&A, 375, 791

Veron-Cetty M.-P., Woltjer L., Ekers R. D., Staveley-Smith L., 1995, A&A, 297, L79

White R. L., Becker R. H., 1992, ApJS, 79, 331

Wiklind T., Combes F., Henkel C., 1995, A&A, 297, 643

Wilkinson P. N., Browne I. W. A., Patnaik A. R., Wrobel J. M., Sorathia B., 1998, MNRAS, 300, 790

Wills K. A., Morganti R., Tadhunter C. N., Robinson T. G., Villar-Martin M., 2004, MNRAS, 347, 771

Willson L. A., 2000, ARA&A, 38, 573

Woods D. F., Geller M. J., Barton E. J., 2006, AJ, 132, 197

Wu H., Zou Z. L., Xia X. Y., Deng Z. G., 1998, A&AS, 132, 181

Yun M. S., Ho P. T. P., Lo K. Y., 1994, Nat, 372, 530

# APPENDIX A: INDIVIDUAL HI SOURCES

This appendix gives a detailed description of the individual sources in our sample for which H<sub>I</sub> has been detected in emission and/or absorption (see Section 4).

B2 0055+30 (NGC 315). H<sub>I</sub> results of this source have been published by Morganti et al. (2009). The absorption profile contains a broad component slightly redshifted from the systemic velocity as well as a narrow component redshifted by about 460 km s<sup>-1</sup> (see also Heckman et al. 1983). Morganti et al. (2009) favour the idea that the broad component may represent gas that is falling into the nucleus, while the narrow component is likely an H<sub>I</sub> cloud at a larger distance from the centre. A small cloud of H<sub>I</sub> emission is also detected within the host galaxy at roughly the same velocity as the narrow absorption component (Morganti et al. 2009). B2 0055+30 is the most extended FR I radio source in our sample and has an asymmetric jet/lobe structure with a peculiar bend at one end (see Laing et al. 2006, and references therein).

B2 0222+36. The detection of H<sub>I</sub> absorption in this galaxy with a fairly compact radio source is tentative and needs to be confirmed with additional observations.

B2 0258+35. The H<sub>I</sub> results of this source will be published in detail in a forthcoming paper by Struve et al. (in preparation). The H<sub>I</sub> emission-line gas around B2 0258+35 is distributed in a regularly rotating disc with a diameter of 160 kpc (see Struve, Morganti & Oosterloo 2008, for a position-velocity plot). A slight asymmetry appears in the H<sub>I</sub> gas towards the outer western part of the otherwise settled disc. It is likely that the bulk of the absorbing H<sub>I</sub> gas is located in the large-scale disc, although part of it could also come from a circumnuclear disc (see Struve et al. 2008). Besides several H<sub>I</sub> companions outside the H<sub>I</sub> disc, our deep optical image shows

what appears to be a very faint and tidally disrupted system at the northern edge of the H I disc, most prominently visible around RA =  $03^h01^m48^s$ , Dec. =  $+35^\circ15'15''$  (this feature will be described in more detail by Struve et al., in preparation). The optical host galaxy has a large bulge component and what appears to be a very faint and tightly wound spiral disc. Our H I and optical data are in good agreement with earlier data presented by Noordermeer et al. (2005). The radio source in B2 0258+35 has been classified as CSS (Sanghera et al. 1995).

B2 0648+27. We studied this galaxy in great detail in Emonts et al. (2006, 2008b). The H<sub>I</sub> gas is distributed in a massive, regularly rotating ring-like structure with a diameter of 190 kpc. Deep optical imaging shows a distorted optical morphology and a faint stellar tail or partial ring that follows the H<sub>I</sub> ring (Emonts et al. 2008b). The stellar light across the host galaxy is dominated by a 0.3-Gyr post-starburst stellar population (Emonts et al. 2006). We argued that B2 0648+27 formed from a major merger event roughly 1.5 Gyr ago, after which H<sub>I</sub> gas that was expelled from the system during the merger had time to fall back and settle around the host galaxy (Emonts et al. 2006). The radio source is compact, with a minimum estimated age of only about 1 Myr (Giroletti et al. 2005a). The current phase of radio-AGN activity has therefore started late in the lifetime of the merger.

B2 0722+30. We studied this galaxy in great detail in Emonts et al. (2009). B2 0722+30 is the only late-type galaxy in our sample. The regularly rotating H<sub>I</sub> emission follows the edge-on stellar disc. Part of the H<sub>I</sub> disc is seen in absorption and not taken into account in the total intensity image of Fig. 1 and H<sub>I</sub> mass estimate in Table 6. B2 0722+30 has an H<sub>I</sub>-rich environment, with gas-rich galaxies that are in ongoing interaction (see Emonts et al. 2009). The radio source reaches beyond the optical boundary of the host galaxy and has an FR I morphology (Fanti et al. 1986). It is extremely rare for disc galaxies to host a classical radio source (see Véron-Cetty & Véron 2001; Keel et al. 2006; Emonts et al. 2008a, 2009); hence, we warn the reader that B2 0722+30 should be regarded as a special case in our sample.

B2 1217+29 (NGC 4278). H<sub>I</sub> observations of this source have been published by Raimond et al. (1981), Lees (1994) and Morganti et al. (2006). They all detect an H<sub>I</sub> disc with regular rotation, although the gas is not co-planar with the rotation of the stars in the inner part of the galaxy and shows indications for noncircular motions. Deep H I imaging by Morganti et al. (2006) shows that the H I disc is somewhat asymmetric and slightly elongated eastwards (roughly in the direction of a close companion) and contains two faint tails of H<sub>I</sub> gas on either side. Interestingly, B2 1217+29 shows no evidence for H<sub>I</sub> absorption against the central continuum. In our deep optical image, both B2 1217+29 and the smaller, close companion towards the north-east have the appearance of a typical elliptical galaxy, although B2 1217+29 contains a faint dust lane stretching from north-east to west of the nucleus. Typical for early-type galaxies, B2 1217+29 contains a relatively old stellar population (e.g. Sánchez-Blázquez et al. 2006). The radio source B2 1217+29 is compact and the second weakest source in our sample (see Table 1).

B2 1321+31. Two tentative ( $3\sigma$ ) absorption features are detected against the radio continuum of B2 1321+31: one against the central radio continuum (slightly redshifted with respect to the optical systemic velocity as determined by Woods, Geller & Barton 2006) and another against the bright radio continuum at the tip of the north-western lobe, roughly 100 kpc from the nucleus (see Fig 3). The tentative H I feature against this outer lobe is spatially

unresolved, since the estimated H<sub>I</sub> column density of the absorbing gas  $(N_{\rm H\,I} \sim 3.6 \times 10^{21}\,{\rm cm}^{-2})$  would have been sufficiently high for detecting part of this H<sub>I</sub> structure also in emission outside the radio continuum, which is not the case. There is no galaxy visible near the location of this outer absorption in optical SDSS images. The tentative absorption against the outer lobe of B2 1321+31 resembles H1 absorption features detected against the outer edge of the powerful radio sources 3C 234 (Pihlström 2001) and 3C 433 (Morganti et al. 2004) and could represent a region where the radio plasma interacts with the ambient IGM. The extended radio source has a typical FR I morphology.

B21322+36 (NGC5141). This system shows two clouds of H<sub>I</sub> emission in the direction of the nearby companion galaxy NGC 5142. As can be seen from Fig. 2, H<sub>I</sub> absorption detected against the radio continuum is also slightly extended in this direction. The column density of the absorbing H I gas is very similar to the peak column density seen in emission. This suggests that the emission and the absorption are possibly part of the same largescale H<sub>I</sub> structure, which has a too low surface brightness to be detected in emission at other locations. The systemic velocity based on the stellar kinematics (see Noel-Storr et al. 2003) corresponds to the peak in the H<sub>I</sub> absorption profile. We detect no optical counterpart at the location of the H<sub>I</sub> emission in our deep optical image. B2 1322+36 shows no obvious features in our deep optical image, but the bulge-dominated companion system NGC 5142 shows indications of a minor and very faint warped disc. The radio source has a total linear extent of 19 kpc and a typical FR I morphology.

B2 1447+27. The detection of H<sub>I</sub> absorption in this system is very marginal and only seen in a data cube with robust or natural weighting. For a uniform-weighted cube, the absorption feature disappears in the noise. Additional observations are necessary to verify this tentative detection. It is not clear whether this absorption represents gas in the very nuclear region or at larger scales. The radio source in B2 1447+27 is compact.

NGC 3894. The H<sub>I</sub> around NGC 3894 is distributed in what appears to be an edge-on ring-like (or possibly a disc-like) structure. Our deep optical image reveals a faint but extended dust lane along the direction of the H<sub>I</sub> ring. The H<sub>I</sub> ring seems distorted at the location of the nearby barred spiral galaxy NGC 3895, which lies 27 kpc east-north-east of NGC 3894 and does not contain any observable H<sub>I</sub>. The H<sub>I</sub> absorption against the unresolved radio source in NGC 3894 has a clear double-peaked profile (see also Dickey 1986; van Gorkom et al. 1989; Peck & Taylor 1998; Gupta et al. 2006). We argue that the bulk of the absorbing gas is likely part of the large-scale H<sub>I</sub> ring. As shown in Paper I and Emonts (2006), NGC 3894 is located in an environment of several nearby H1-rich galaxies. The radio source is compact (Taylor et al. 1998).

This paper has been typeset from a TFX/IATFX file prepared by the author.